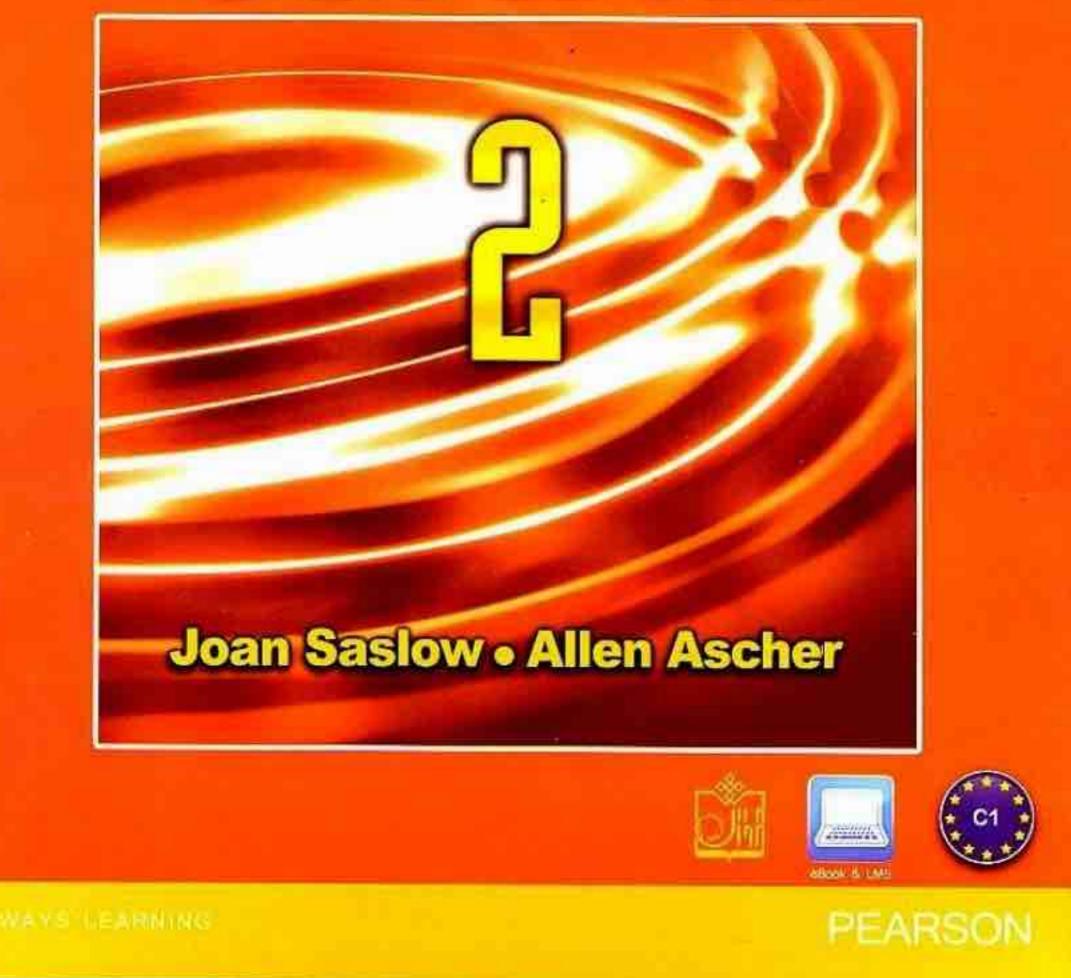
anguagedownload.i

Teacher's Edition and Lesson planner

with ActiveTeach

SECOND EDITION SUMMITS OF A CONTRACT OF A C



ş

5

а

)



Teacher's Edition and Lesson Planner

with ActiveTeach

Joan Saslow

Allen Ascher

With Daria Ruzicka

AUWAYS LEARNING



PTE Academic - testing real-life English skills

As educators we spend much of our time and energy preparing students for the rigors of study or work in an English-speaking setting. We design our courses and choose our materials carefully so that we can teach students how to communicate effectively in English. When it comes to assessing English skills, we have realized that many high-stakes tests are simply a means to an end in which students dedicate valuable time to passing the test without developing a real ability to communicate in English.

There is an academic test of English, however, that matches our efforts in the classroom. PTE Academic is recognized by institutions around the world and is approved by the UK Border Agency and the Australian Department of Immigration and Citizenship (DIAC) for student visa applications. It is endorsed by, and is the preferred English language test of GMACIB, the Graduate Management Admissions Council.

Why are educators so excited about the test? This state-of-the-art test breaks many of the barriers in testing, but the key concern to teachers is that it truly helps students to become effective communicators in English.

"PTE Academic score data on the enabling language skills such as fluency, grammar, vocabulary and pronunciation, gives us a great tool to assess the language abilities of incoming MBA applicants to ensure they can interact at the levels expected in a small, experienced group of professionals on the Ashridge MBA program."

- Amy Armstrong, Director of Marketing, Ashridge Business School

Relevant tasks

Comprising of 20 different and often innovative items types, PTE Academic assesses the communicative skills of listening, reading, speaking and writing in a number of ways. It assesses a range of enabling skills such as grammar, oral fluency, pronunciation, spelling, vocabulary and written discourse to create a detailed profile of test takers' strengths and weaknesses.

Many of the 20 item types integrate these communicative and enabling skills to provide a reallife measure of a test taker's ability to deal with academic English language in communication.

International English

PTE Academic reflects the international world in which we live. Measures have been taken to ensure that the material in the test is representative of international academic English. Not only are test development professionals based in several regions, including the United Kingdom, Australia, and the United States, but test items are internationally cross-validated to ensure that there is no regional bias.

Targeted preparation for test takers

A variety of dedicated test preparation materials are available for test takers. These include:

- Practice tests with sample answers
- A free PTE Academic Tutorial providing an overview of the test, instruction on each item type that the test taker will encounter and tips on how to navigate through the test
- The Official Guide to PTE Academic providing detailed information on administration, descriptions of all item types, analysis of sample answers, test-taking strategies and a wealth of practice items on the accompanying CD-ROM

The skills that students acquire in preparing for PTE Academic will serve them greatly once they arrive at their higher education institutions, or professional and government organizations.

"As we evaluate candidates, PTE Academic will give us an important tool for measuring their ability to study in an academic environment where English is the primary language of instruction."

- Randall Sawyer, Director of Admissions Cornell University, The Johnson School

For more information on PTE Academic, visit www.pearsonpte.com

X

X

3

Contents

METHODS HANDBOOK

What is Summit?	Tvi
Methodology for a communicative classroom	. Tviii
Commonsense testing and evaluation	Txv
Summit unit format	Txviii
Applied methods: How to teach a Summit unit	Txx
How to use ActiveTeach	Txxix

LESSON PLANNER

UNIT	1	Dreams come true
UNIT	2	Character counts
UNIT	3	Dealing with adversity
UNIT	4	Personality and life
UNIT	5	It's all in your mind
UNIT	6	Travel hassles and experiences
UNIT	7	Minds at work
UNIT	8	Humor
UNIT	9	What lies ahead?
UNIT	10	An interconnected world

APPENDICES

Irregular verbs	ł
Verbs followed by a gerund A3	1
Expressions that can be followed by a gerund A3	
Verbs followed directly by an infinitive	
Verbs followed by an object before an infinitive	
Verbs that can be followed by a gerund or an infinitive	
Adjectives followed by an infinitive	
Participial adjectives	
Stative verbs	
Transitive phrasal verbs	
Intransitive phrasal verbs	
Three-word phrasal verbs	
Verb forms: overview	
Pronunciation table	
PRONUNCIATION BOOSTER	
GRAMMAR BOOSTER	
Audioscripts	
Summit TV teaching notes	
ActiveTeach disc inside back cover	

METHODS HANDBOOK

What Is Summit?

Instructional levels

Summit is a two-level high-intermediate to advanced communicative series for adults and young adults that can follow any intermediate course book. Summit is designed to follow the Top Notch series. forming the top two levels of a six-level course.

- Top Notch Fundamentals: for true beginners or very weak false beginners
- · Top Notch 1: for false beginners or for students who have completed Top Notch Fundamentals
- · Top Notch 2: for pre-intermediate students
- · Top Natch 3: for intermediate students
- · Summit 1: for high-intermediate students
- Summit 2: for advanced students

The following chart shows the correlation of Summit and Top Notch to International Standards and Tests. For detailed correlations to the "Can do" statements of the Common European Framework (CEFR) and to U.S. Tederal and state standards, please consult the Summit website at: pearsonlonguan.com/summit.

Correlations to	International	Standards an	d Tests
-----------------	---------------	--------------	---------

Course Level	TOEFL (Paper)	TOEFL (IBT)	TOEIC
Top Notch Fundamentals (roar beginner)			110 - 250
Top Notch 1 (faise beginnin)	380 - 425	261-38	250380
Top Notch 2 (pre-interminitiate)	425 - 475	38-57	350 - 520
Top Natch 3 Intermediates	475 - 525	52- <i>m</i>	920 - 700
Summit 1 (high-intermediate)	525 - 575	70 - 90	700 - 800
Summit 2 (advanced)	575 - 600	90 - 100	+ 008

Course Level	Common European Prantawork (CEF)	Course Level	Combrid	ga Exame
Top Notch Fundamentals strue beginnen]	Allilizeekthrough	Top Notch Fundamentals three beginner)	1	/
Top Notch 1 (false beginner)		Top Notch 1 date begionert	3.0	NOT 1
Top Notch 2 (pre-internediate)	A2/Level 1	Top Notch 2 (pre-intermediate)	40	UB.
Top Notch 3 Soferme(IM(#)	BULEVel 2	Top Notch 3 Untermediated		
Summit 1 (high-intermediate)	B2/Level 3	Summit 1 (high-intermediate)	3.0	FCE
Summit 2 (advanced)	C1/Level 4	Summit 2 (advanced)	6.0	CAE

TM

Scope

Each level of the Summir course contains enough material for 60 m 90 hours of classroom instruction. Split editions are also available. A wide choice of supplementary components makes it easy to tailor Summir to the needs of diverse classes and programs or to expand the total number of hours.

Goal

The goal of the course is to make English unforgettable, enabling post-intermediate learners to understand, speak, read, and write English accurately, confidently, and fluently. Three key features are emblematic of the *Summit* course:

- Multiple exposures to new language
- Numerous opportunities to practice it
- · Deliberate and intensive recycling

An essential goal of Stammit is to help post-intermediate students move past the plateau that typically occurs among students at that level.

Language content

Summit has a classic sequential grammatical syllabus. Grammat, vocabulary, and social language are integrated within topical, communicative units. Offering a balance of practical and informational topics, the content is designed to be consciously appealing to the student learning English.

Academic skills and strategies

Each unit in the Summit course contains exercises that build key reading, listening, writing, and critical thinking skills and strategies. These are identified at a glance on every page of the Student's Book. A complete list can be seen in the Learning Objectives chart on pages is-wil.

Conversation syllabus

Experience has shown that post-intermediate students continue to need intensive practice of spoken communication. To this end, Summit provides ten essential conversation models that embed crucial conversation strategies and opportunities to personalize. In addition to conversation practice and extension, Summit concludes every two-page lesson with free communication activities to ensure adequate practice of speaking skills.

Instructional design

The following is a synopsis of the Summit instructional design.

A communication goal for each class session. Each of the four numbered two-page lessons in a Summit unit is designed for one class session of 45–60 minutes, and has a clearly stated communication goal.

Three reasons for having a communication goal are to make each class purposeful, to demonstrate progress in each class session, and to enable a more focused evaluation. When teachers and students are unaware of the purpose of each lesson, they often just "go through the motions." Conversely, when teachers and students know the purpose of the lesson, they see value in it and are motivated to achieve a successful outcome.

Integration of skills and content. Research has confirmed that when students encounter new language only once or twice, they find it difficult to master or even remember. For that reason, new vocabulary and grammar are embedded in exercises, conversation models, pair work activities. listening comprehension texts, readings, and other activities to make them unforgettable. In each lesson, new language is examined, explained, integrated, expanded on, and applied so that students receive multiple exposures to the language as well as numerous opportunities to practice it in all skill areas.

Confirmation of progress. The culmination of each of the four lessons is a carefully constructed guided communication activity called Now You Can. Each of these activities is a conversation, discussion, or rule play in which students demonstrate their achievement of the goal of the lesson. Students are motivated by their success, and in keeping with the aims of the "Can do" statements of the Common European Framework, continually see the practical value of their instruction.

Explicit presentations of vocabulary, grammar, and social language. In order to allow the Summit Student's Books to double as both a teaching and a reviewing rool, language is presented explicitly. Explicit presentations take the guesswork out of understanding meaning, form, and use and provide a concrete reference for students to review. For those who prefer an inductive presentation of grammar, there are printable "Inductive Grammar Charts" on the ActiveTeach disc at the back of this Teacher's Edition. These charts provide an alternative (inductive) approach to each grammar presentation in the Student's Book.

A systematic approach to free expression. Every lesson culminates in a free speaking activity with sequential steps to increase quantity and quality of expression. Planning activities such as idea framing and notepadding lead students to confident productive discussion and role play. Presentations, debates, and projects also provide opportunities for students to develop their spoken expression.

A strategy-based focus on reading and listening comprehension. In addition to the rigorous practice of reading and listening, there is an emphasis on learning strategies. The strategies include understanding meaning from context, distinguishing main ideas from details, comparing and contrasting, determining points of view, drawing conclusions, paraphrasing, and summarizing—all of which enrich students as learners and as communicators. A systematic writing syllabus. The Summit Student's Book contains a writing syllabus that includes clear models and rigorous practice of important rhetorical and mechanical essay writing skills, such as parallelism, summarizing, and punctuation. Each lesson provides practice in the writing process, from prewriting to revision.

A complete course. Summit is a complete course with a wealth of supplementary components and a simple integrated technology, allowing the maximum flexibility for all teaching styles, learning settings, and course needs.

For a pictorial presentation of all components of the Summit course, please see Student's Book pages ix-xi.

Methodology for a Communicative Classroom

The goal of any post-intermediate communicative language course should be to enable students to express themselves confidently, accurately, and floently in speaking and writing to understand authentic spoken and written English; and to function socially in English in a variety of settings, both familiar and unfamiliar. Much practice is needed to reach those goals.

Because the typical student has limited opportunities to observe and practice English outside of class, the goal of the classroom must be to provide rich sources of input for observation as well as intensive opportunities for communication practice. It is the goal of this section and the goal of the Summit course to suggest a methodology which makes that possible.

Permitting active observation of language

The world is saturated with English (through the Internet, films, music, and relevision). Postintermediate students should be encouraged to seek out and observe English outside of class whenever possible.

On the other hand, students benefit greatly and learn easily from exposure to models of spoken and written English at their own productive level or language just above that level. The level of challenge that benefits students most is often called "i+1" (Krashen and Terrell, 1983") or "comptehensible input." Comprehensible input is language that contains some unknown words or structures, but is still at a level that students can understand. Such language, especially when it is authentic, is extremely valuable for student progress and is abundant in the Summit course.

We believe that each class session should provide students with an opportunity to observe language by reading it and hearing it as well. In otder to benefit from the observation process, students should be encouraged to look at and/or listen to reading and listening material for several minutes in order for them to process it and to make connections between what they know and what is new. After students have had ample opportunity to immerse themselves in the observation process they should begin discussing the text or answering questions about it. And to maximize the value of observation, we strongly suggest that students support their opinions or answers by indicating where in an observed text or listening they got the information they needed to answer or to form an opinion. In this way, observation becomes an active process rather than simply a receptive activity.

ì

Encouraging repetition of new language

Some people believe that repetition of language is indicative of an outdated behaviorist audio-lingual approach and (if included at all) only appropriate at the lower levels. Consequently, recent trends in language teaching tend to de-emphasize or discourage repetition

Wasten, Slighen and Terrol, Tracy D. 1983. The Alabani Approach: Language Acoustion in the Oliveroom: Oxford: Pargamon Press.

of language being learned. However, we have observed that repeating new language is valuable as long as it is not overused and does not interfere with awareness of meaning. Repetition helps students internalize correct pronunciation, stress, and intonation. It is recommended that students listen to and repeat new language for production.

For this reason, when students are learning new vocabulary or new social language, they should be encouraged to listen, or to read and listen, and then to listen again and repeat. When using audio materials as models, students appreciate the opportunity to compare their pronunciation, stress, and intonation with those of the speakers on the audio. We recommend that repetition be a regular feature of the presentation of vocabulary and model conversations.

For activities requiring students to listen and repeat, we suggest having students listen the first time while looking at the written form in their textbooks. This allows students to link the written form in the textbook to the sounds they hear. Next, as students are asked to listen and repeat, have them do it with their textbooks closed. This serves to reduce distractions and allows students to focus exclusively on listening and repeating, rather than reading. It also reduces the confusing effect of English spelling on pronunciation.

It is always beneficial to vary the method and sequence of repetition. Using alternative approaches does not diminish the value of repetition; the approaches add variety and help maintain interest, especially for post-intermediate students. It is best to keep the pace of repetition lively so that the greatest number of students have a chance to participate, maximizing the memorability of the stress and intonation patterns.

It is also beneficial to vary the number of people being asked to repeat. Sometimes it is helpful to have atodents repeat individually; at other times the whole class, half the class, all the males, all the females, etc. can be asked to repeat as a group. The goal is always served, no matter how the repetition is structured.

It is important, however, not to exaggerate the amount of class time devoted to repetition. A lively pace and a short time period will achieve the desired results; then it is time to move on to more substantive activities.

Ensuring that students use learning strategies

It is important to provide opportunities for students to work toward goals, to access prior knowledge, and to practice strategies such as planning, self-assessing, predicting, etc. These strategies have been proven to have positive results on students' learning. Knowing learning strategies is not enough, however. Research has shown that unless students are aware of the value of strategies, they are unlikely to incorporate them into their own learning initiatives.*

Working toward goals. At the beginning of each term, before beginning instruction, probe students' individual personal goals in learning English. Common goals could be for their profession, travel, academic study, etc. Help students become aware of how their course and/or their textbook will help them reach those goals: for example, by helping them learn to understand and communicate in spoken and written English. It is also worthwhile to encourage students to brainstorm a specific list of what they want to be able to do in English in practical or specific terms. For example:

I want to learn English because I want to:

- read academic journals or articles.
- write e-mails or letters.
- o discuss news and current events.
- have social conversations.
- o use the Internet.
- o discuss controversial topics politely.

Have students look through their textbook to see if it will fulfill any of their goals. Ask them to point out lessons or units that they look forward to learning from.

Make goal-setting or goal awareness an important part of each unit and lesson. Before beginning a unit or lesson, have students look it over and brainstorm what they will be able to do at the end of it. Such awareness builds expectation of results, focuses students' attention on the purpose of instruction, and results in greater satisfaction with each class. Specific techniques for using the goals in class are covered in Applied Methods: How to Teach a Summit Unit, on page Txx.

Observing progress and self-assessing. When a brief discussion of goals takes place at the beginning of a class session, it then becomes easy for students to observe and confirm their progress that day. One simple way to ensure this is to ark "Did you learn how to describe consumer shopping habits?" "What did you learn today?" and so on. When students confirm that the lesson's goal has been achieved, they value their instruction. Similarly, regularly

¹ The Rowstational starting strategies that tollow are an immusipart of the Summit Student's Book. For telections who would that to teach adultional reading, listering, and vocabulary-building at uneges, more are numerous proteine extension adultion on Aphie Teach in the back of the Teacher's Epition.

METHODS HANDBOOK

review progress at the end of each full unit. In general, cumulative positive reinforcement of their study motivates learners to persevere.

Being aware of the instructional process. Make students aware that presentations and activities in class, as well as those assigned for work outside of class (homework, projects, laboratory activities), have a definite purpose and are not random or accidental.

Effective lessons offer students presentations and activities that integrate target content. However, merely offering students such lessons is often not enough. The lesson will be more effective if students are cognitizely aware of the value of each section of the lesson in achieving the lesson goals.

When finishing tasks, projects, and homework, take a moment to review the language students used in the task; for example, ask "Where did you use the passive voice with modals today?" When students become aware that they actually used the passive voice with modals in their conversations, practicing it becomes valuable to them. It is surprising how often students are not aware of the way in which activities help reinforce what they are learning. They often see a conversation practice session as isolated from grammar or vocabulary content, viewing it as just for fun or something to do to fill time.

Reflecting on one's learning. A number of hurdles must be overcome in learning a foreign or second language. One such hurdle is confusing the difference herween understanding a word and being uble to translate it into one's own (native) language.

Even post-intermediate learners sometimes attempt to translate everything they read or hear, word-for-word. This is fullle for two reasons. First, no one can possibly translate word-for-word quickly enough to follow a speaker speaking at a natural pace. Second, word-for-word translations are impossible for idioms, expressions, metaphors, or other figurative language.

In order to build students' awareness of this fact, we must help them reflect on the meaning of "understanding." Help them to see that they can in fact derive both general and specific meaning from spoken and written texts that contain words they have not heard or seen before. If students say they do not understand the meaning of a new word being learned, help them to describe its meaning, rather than to try to translate it. Ask students to look at the surrounding context to determine connotation or sense—of the word in order to understand its general meaning. Help them to recognize that not being able to translate a word is different from not understanding it. This is a profound awareness on which every learner of a new language needs to reflect. This awareness creates the desire and need to depend on context to infer meaning, promoting the development of one of the most important strategies for language learners—understanding meaning from context.

Managing pair, group, and collaborative activities

Collaborative activities, as well as pair and group work, facilitate interaction in English and are a hallmark of communicative language teaching. These activities encourage students to use their own language resources, which in turn makes the lesson more personal and meaningful. They also ensure that students initiate as well as respond in English. Also, by working together, students get to know each other faster and become more independent; they rely on the teacher less for guidance and ultimately take more responsibility for their own learning. We recommend the following approaches for activities featuring pair and group work.

Creating a student-centered environment. Some students, particularly those accustomed to teachercentered lessons in which teachers-spend a lot of time explaining, may not immediately see the benefits of working in pairs or groups. Remind students that working together allows them more time to practice their English and allows you to listen to more students individually. Reassure students that you will circulate to give them individual attention and that this will make you aware of any points that need explanation.

Encouraging cooperative learning and collaboration. Encourage students to help and learn from each other; in other words, to create a community of learners in the classroom. Students can collaborate on written exercises with a partner or group, either by completing the activity together or by comparing their answers. Whenever possible, try to elicit answers from other students before answering a question yourself.

х

Facilitating a flexible seating arrangement. To ensure that students interact with a variety of partners, have them sit in a different location for each class. When dividing the class into pairs or groups, try to match students of different abilities. One method of forming groups is to have students count off according to the number of groups needed. The "1"s work together, the "2"s work together, and so on.

Monitoring activities. During pair and group work activities, monitor students by moving around the room to keep them on task and to provide help as needed. When possible, avoid participating in pair work yourself, as this will limit your ability to monitor and offer assistance to the rest of the class. If you are faced with an odd number of students, create a group of three students. The third student can work as a helper to encourage eye contact and other socially appropriate behavior and to correct mistakes.

Managing time. To keep students on task, it is best to set time limits for each activity. End activities when most of the class has finished to avoid "dead time" during which students are waiting for others to finish. For students who finish a conversation activity early, have them write out the conversation they created. If you use supplementary activities, it is a good idea to have some of those photocopied and on hand.

Correcting errors purposefully

In general, language learners—particularly adults like feedback and expect to be corrected when they make a mistake. However, recent research (Brown, 2007*) suggests that correcting errors in students' speech and writing may not be as effective in promoting correct language use as is commonly believed. In fact, research indicates that excessive correction in a communicative course can embarrass or dishearten students and discourage them from attempting the experimentation and practice that is essential for language acquisition.

In view of these findings, we recommend striking a balance between the need for correction and maintaining feelings of success. The following are approaches to provide effective and positive feedback.

Promoting accuracy. For activities where accuracy is the focus, address mistakes shortly after they occur. Students need guidance as they attempt to use new words, phrases, and grammar; immediate correction is important. Ask students to incorporate the corrections as they continue the activity.

Promoting fluency. For freer and more challenging activities where fluency and free expression are the focus (discussions and role plays), refrain from stopping the flow of student discussion with corrections. In these activities, accuracy is less important than communicating ideas, improvising, and remembering and using the full range of language students have learned. Developing the ability to retrieve and use previously learned language is critical if students are to convert the English they have learned in the classroom into the English they need in their own lives. Interrupting students with corrections discourages this experimentation. Instead, take notes on common student mistakes and then review those errors with the entire class at the end of the activity.

Encouraging self-correction. Students, especially at the upper levels, are often able to correct their own mistakes. First let the student finish the thought, then indicate by sound or gesture that there has been a mistake. Try to point out where the mistake was to give the student an opportunity to selfcorrect.

Some techniques for eliciting self-correction include pausing at the mistake, or repeating the student's sentence and pausing at the mistake; for example, S: "There were much people." T: "There were" S: "There were many people."

A less intrusive method is to correct the student's mistake by reformulating what the student said without stopping the flow of conversation; for example, S: "Many of them has finished." T: "Oh, many of them *have* finished?" S: "Yes, many of them have finished." Note that these techniques often prompt the student to self-correct.

Boing selective. Do not try to correct every mistake. Doing so could discourage or overwhelm students. Instead, focus corrections on the skills that are being taught in that particular lesson or on mistakes that interfere with comprehensibility.

Providing emotional support. Above all, be careful not to embarrass students. Be aware that post-intermediate students in particular may be sensitive to criticism in front of their peers and may prefer more private feedback. Give students enough time to think before they answer to avoid making them feel pressured. There is nothing more effective in promoting student participation than reinforcing their belief that you are "on their side." To that end, we suggest that you show approval for student experimentation, even when language is inaccurate. Correction can come later. Experimentation is an essential step on the road to mastery.

Checking and managing homework. Maximizing the amount of time students have to interact and practice linglish is essential in a classroom environment. It is best to limit the amount of class time devoted to checking answers and correcting homework. For exercises done in class, have students check their answers with a partner. This increases interaction time, ensures that errors get corrected, and encourages students to correct

Brown, H. Douglas, 2007. Triaching By Psinciplies: An interactive Approach to Language Podagogy (IP1 ed.). White Plaine: Pedraon Education.

their own mistakes. It also helps students avoid the possible embarrassment of giving incorrect answers in front of the entire class.

When the class has finished comparing answers, review the correct answers as a class, either by eliciting the answers from individual students or by having volunteers write their answers on the board. In classes with time constraints, we recommend that you write the answers on the board, as this method is faster.

We suggest that you follow a similar approach with homework by quickly reviewing correct answers. In large classes, you may prefer to systematically select which papers to review out of class in order to give individual feedback and check progress. If five to ten papers are collected every session, each student will receive individual feedback several times per term.

Actively developing free expression

One of the greatest challenges in the postintermediate classroom is successfully engaging learners in free discussions and role plays. Students are often frustrated by the disparity in level between the complex thoughts they wish to express and the language they have at their command. There are psychological and psychosocial hurdles as well. Adult and young-adult students often worry that they will be judged by their teachers as well as their peers.

The following four techniques form part of a process approach to discussion and are recommended to mitigate the challenge of free discussions and role plays. They support learner confidence and increase quantity, quality, and complexity of expression.

Idea framing. When students are presented unprepared—with a discussion topic, they typically approach it narrowly: for example, if you propose a discussion about community service, students may only think about one particular aspect of the topic. Worse, students often worry about what you consider appropriate to include in the discussion.

Providing students with a stimulus such as an online or magazine survey or questionnaire can help them frame their ideas by indirectly suggesting topics to be included in the discussion to follow. Surveys and questionnaires you provide also reduce student anxiety by clarifying your expectations of what is appropriate to include in the discussion.

Notepadding. Giving students an opportunity to write notes helps them consider how they will express their ideas. Here again, students may start with a narrow view of what to include in the discussion, but when they are given preparation time beforehand, they will broaden their ideas and plan how they want to express them. Notepadding builds confidence and yields more complex statements than discussion without preparation does.

Text-mining. Although language textbooks usually contain readings that provide students with an opportunity to confront "i+1" comprehensible language, using these readings solely for reading comprehension can be a missed opportunity. One way to make the most of a textbook reading is to ask students to notice and select language from it ("mining its text") that they can use in a discussion or role play. Permit students to circle, underline, or copy "mined" language prior to classroom discussions. Text-mining greatly enhances students' ability to acquire and use more sophisticated language.

Wordposting. Another huge challenge to students is remembering known language—even recently learned language—and using it in discussions and role plays. But when students do not use and reuse learned language, they inevitably forget it. γ

ł

To ensure that students recycle previously taught language, we suggest that you (or the students themselves) make and keep "wordposts"—lists of relevant recyclable language. Wordposts can be written on the board or photocopied and distributed. To encourage the use of the wordposts during the discussion, you or your students can write a checkmark, cross out, or circle each word or phrase as it is used. Wordposting is one effective recycling technique that makes English unforgettable.

Teaching the receptive skills: reading and listening

Reading and listening are sometimes thought of as receptive skills. In a communicative classroom, however, reading and listening activities can greatly enhance speaking and writing, provide growth of comprehension, and help students cope with authentic language containing unknown words and complex ideas. The following are suggestions for approaching reading and listening in order to gain maximum benefit.

Authentic reading and listening passages will always contain a quantity of unknown language. We know that students can understand more language than they can produce, but they are often heshant to tackle readings or listening activities that include unknown language. (See the earlier discussion of the value of "i+1" comprehensible input on page Tviii.)

Readings and listening activities should represent real language. However, it is important to avoid language that falls so far above comprehensible level that students can't learn from it. Identifying a zone of comprehensibility enables readings and listening activities to maximize the building of comprehension skills and vocabulary.

As stated earlier, it is important to recognize that language learners instinctively try to translate every word as they read and are frustrated by their inability to create a one-to-one correspondence of the English words to their native language. Adopting an approach that respects the amount of challenge a reading or listening activity presents, discouraging translation, and teaching reading and listening skills and strategies can help students read and listen successfully.

Reading strategies and applied comprehension axiils. Reading skills and strategies that help students cope with the challenge of foreign- or second-language reading help prepare them to confront such readings with confidence. Some are practiced before, some during, and others after the actual reading.

Before a reading activity, encourage students to explore their ideas about the topic of the reading. To pique their interest in the reading, get them to access any knowledge they already have about the topic. Another strategy that helps students cope with a reading is identifying its source; for example, is it a magazine article, a website, a series of letters, an advertisement, etc.? These prereading strategies will help students approach a reading with the confidence that they know what is coming and will discourage them from focusing on every unknown word.

Some strategies and skills that help students while they read are skiniming, scanning, and focusing on the context in which unknown words occur, to help students understand meaning (instead of trying to translate those words). Encourage students to quickly read the passage from beginning to end without stopping for details. One way to teach skimming is to have students read the first sentence of each paragraph and the first few sentences at the beginning and the end of the passage.

Scanning for specific information is another helpful skill. Before students read line-for-line, they can be asked to find information about dates, names, ages, times, etc. Such information usually identifies itself by format—numbers, isolated words, charts, and the like. Keep in mind, though, that not all readings lend themselves naturally to skimming or scanning. Only choose skimming or scanning with readings that naturally lend themselves to that sort of examination. As students read and encounter unknown words, help them to find the context claes that "explain" the meaning of those words. In the following sentence, the general meaning of the word *dowing* can be understood from the context: "Songkran is a wild and wonderful festival in which people of all ages have fun *dowing* each other with water for three solid days." Many students would instinctively reach for the bilingual dictionary to look up *dowing* or simply decide the reading was too hard. But asking them to look for the meaning in the surrounding text (the "context," where they will find "with water") helps build the habit of searching for context clues and taking educated guesses.

A good way to help students see the value of searching for context clues is to ask them to explain their reasons for guessing the meaning of a word. Ask them to go into the text to provide support for their opinions. In the case above, students would cite "with water" to support their opinions. Note that a precise definition or translation is not necessarily the goal. Students should also be encouraged to guess the "sense" of a word; for example, whether it is positive or negative, male or female, something you eat or wear, etc. If this is done regularly, students will develop the habit of looking for meaning in the context.

After reading, summarizing a text is a valuable applied reading comprehension skill, When students are able to summarize a reading, it indicates that they have identified the main idea and can distinguish it from random facts or details that are included in the article.

One way to provide practice in distinguishing main ideas from details is to ask students to take noter as they read and to organize or separate their notes into categories; for example, in a reading about the life of a famous composer, students can be asked to take notes about the key events in that person's life. In a reading about the effects of globalization, students can be asked to jot down information about the prosand cons. Putting notes into categories helps students perceive the details that support the main ideas of a reading and can provide a framework for a logical and articulately expressed summary. A further way to help students understand the main idea of or the point of view expressed in a reading is to ask them to try to paraphrase what the author's idea is. As they read, ask students to put the author's words into their own words.

The input/task ratio. When asking comprehension questions about a reading (or a listening activity; see below) it is helpful to keep in mind the relative difficulty of the text. If a text is very challenging and has a lot of difficult or unfamiliar language and complex ideas, questions and tasks should be relatively. easy and receptive, such as determining general or main ideas. If a text is relatively easy, the tasks and questions should be commensurately more difficult, productive, and inferential, and should require more critical thinking. In other words, the difficulty of the task should be inversely proportional to the difficulty of the text. If this ratio is respected, even very difficult texts can be used by students at lower levels.

Listening skills and strategies. Listening is often frustrating to students because of factors such as speed, accent, background interference, and the fact that in the real world, a listener usually has only one opportunity to understand. In contrast, a reading text—even if difficult—can be explored, studied, and re-read at the learner's pace.

For most learners, understanding spoken language can be very difficult, especially when the speaker is not seen, as during a phone conversation or when listening to the radio, a podcast, or a classroom audio program. Development of listening skills and strategies can help reduce the natural pante that occurs when students listen to challenging speech. If we want post-intermediate students to be able to cope with real spoken language, it is crucial to expose them to authentic listening passages recorded at a normal rate of speed and in a variety of accents.

As language educators, it is important for us to ask ourselves what the purpose of listening comprehension exercises is in a communicative classroom. Is it to get students to understand every word they hear in a comprehension exercise or is it to help them learn how to successfully understand real spoken English in the world outside the classroom? Although we know the answer is the latter, we struggle with our own feelings of "failure" when post-intermediate students are unable to easily understand everything in the listening texts we bring to class.

To offset our own fears as educators, it is important to explain to students the value of challenging listening experiences and to reassure them that the exercise is not a test of whether or not they understood everything the first time. Be sure students understand that the purpose of this practice is to help them obtain meaning, even from something that is not completely understood, and not simply to answer questions.

In presenting listening comprehension practice in class, be sure students have several opportunities to listen to each passage. Focus students' attention by having them listen for a different purpose each time they listen. Huild up the progression of tasks from easier to more challenging ones. Add an extra listening opportunity again after other tasks in order to let students check their work.

The input/task ratio especially upplies to constructing listening activities in the classroom. (See pages Txiii-Txiv.) If the listening passage is fast, accented, or otherwise difficult, present a less challenging or receptive task, such as understanding main ideas or identifying the global purpose. On the other hand, if the listening passage is slow or otherwise cusy, present more productive or difficult exercises. A convenient way to apply the input/task ratio to listening comprehension exercises is to compare them to the reading skills of skimming and scanning for more difficult listening passages, expect students to "skim" by listening and getting the main idea, but few details, inferences, or complexities. For easier listening passages, expect them to "scan" for details, make inferences, and draw conclusions based on those.

In all cases, however, make sure students realize that these exercises are meant to increase their ability to cope with natural spoken speech, not a means to judge what they can understand on one listening. v

Improving written expression

Writing tasks perform a number of useful functions in a communicative classroom:

- First, they offer yet another vehicle for students to remember, practice, and consolidate language they are learning, reinforcing vocabulary and grammatical conventions.
- Second, they promote the development of accuracy because students and instructors read and edit the writing; errors are visible and can be meticulously corrected.
- Third, they can prepare students for the real writing they will do in their work and social lives: letters, e-mails, reports, articlos, messages, and the like.
- Fourth, tasks based on a writing syllabus can teach students the conventions of standard written expression, such as sentence and paragraph development, use of topic sentences, and written rhetorical devices. These cannot be learned through speaking activities.

It's reasonable to expect an increase in both quality and quantity of expression as students develop their writing skills. Students should be reminded and encouraged to actively use the language they have learned, and they should try to vary the vocabulary they use and the way they express themselves. In addition, they should always be encouraged to try and write a little more. If students share their writing in pairs or groups, have other students ask questions about information they want to know more about. Do the same when you read students' work.

Writing is a process that begins with ideas. Encourage students to brainstorm ideas, write lists, take notes, organize their thoughts, use graphic organizers, etc. before they begin writing a first draft. Encourage revision as a regular habit in writing. Students should get feedback from others and look at their own writing critically for clarity of ideas. Then they should rewrite to try and improve what they wrote in the first draft.

When you first read your students' writing, respond to the ideas they are trying to express, rather than focusing on errors. Ask questions that encourage students to say more and clarify what they are saying. Focus on accuracy only after students have had an opportunity to revise and improve the content of their own work.

Students at post-intermediate and advanced level can cope with challenging writing assignments and they should be expected to use high-level grammatical structures in their writing. For example, in an essay about public corruption, students should readily use conditional constructions to examine what they would do if they had the power to change things.

As at all levels of instruction, however, it is important to construct a writing assignment that students are prepared to write about. Many failures in writing occur when students begin translating their ideas from their own language into English, instead of using the words, expressions, and grammar they are familiar with. When assigning a writing task, ask yourself if it will require students to use known language or whether the subject is unrelated to what they know.

To help develop students' abilities in the conventions of writing, it is helpful to link each writing assignment to a particular skill to be applied, such as sequencing events, persuasion, punctuation of dialogue, organizing a comparison and contrast essay, and other features of effective writing. In this way, students practice the language they are learning as well as the conventions expected in English writing. Finally, so that students become familiar with the conventions of formal and informal written expression, vary the text types in assignments, from e-mails to formal letters and essays.

Commonsense Testing and Evaluation

One of a teacher's most difficult challenges is to construct tests that fairly evaluate global student. progress. Without pretending to present an exhaustive approach to testing and evaluation. we offer a few principles. First of all, although all teachers accept the principle that "we should test only what we teach." this is easier said than done in a communicative classroom, where more than 50% of class time is spent practicing the oral/aural skills. If we were to "test what we taught" this would require more than 50% of our test items to evaluate listening and speaking. However, oral tests take a lot of time because each student must be tested individually; few programs provide enough time for such testing. For this reason, most programs rely on tests that are largely written.

We would like to suggest procedures that answer the following two questions:

 How can students receive credit for their progress in speaking— the aspects of language learning that have received the most emphasis in class? In other words, how can we evaluate speaking? How can we construct a written test that permits students of all ability levels to demonstrate their knowledge of the language they've studied and which measures their abilities in listening and reading comprehension as well as written expression?

Oral tests

As mentioned above, formal oral tests are very timeconsuming. In a class of thirty students, administering a five-minute unit oral test to each student would take 150 minutes (two and a half hours). Almost no program could dedicate that much time to oral testing at the end of each textbook unit, so it's only possible to administer a few oral tests per term. However, teachers report that when there are very few oral tests, students tend to panic and perform poorly because the stakes are too high. And a test on which students underperform doesn't accurately assess their progress. A more practical and effective way to measure students' progress is to provide an ongoing, less formal, in-class assessment of speaking skills. METHODS HANDBOOK

One approach is to keep a record of students' progress in each class session. If a class has thirty students, we suggest focusing on ten students in each session, making a mental note of their spoken responses in whole class, small group, and pair work activities. At the end of the session, make a notation in your record book in a form that makes most sense to you. One simple notation system is to give each student you evaluated a "plus," a "check," or a "minus" for that day's oral work. In the following class session. focus on the next ten students, and in the following session, focus on the final third of the students. In that way, students receive credit for their progress as they begin to retrieve and use target language to communicate in class. You can determine the criteria you wish to use to evaluate your students (e.g. fluency, accuracy, clarity, etc.). The important thing is that you have a record of each student's ongoing progress. At the post-intermediate level, classroom discussions, presentations, and debates all offer opportunities for ongoing informal oral assessment. This set of records can then be factored into the grade each student receives for the marking period, unit, term, etc. The percentage of weight you wish to give to this ongoing oral evaluation in relation to the written test is up to you and your program.

Written tests

How can we construct a written test that enables us to fairly evaluate the progress of all students—those who are gifted as well as those who struggle? All students learn, though not at the same rate, and some learn more from a textbook unit or from a lecture, etc. than others. We suggest that test items in written tests be weighted as follows so that all students who have progressed acceptably can demonstrate that growth on the test. (Note that the item types described below can be mixed throughout the test.)

We propose that 80% of the test items be receptive and literal ones. Examples of these item types would include such things as true and false, multiple choice, and cloze sentences with word banks from which to choose items. These items should "test" students" knowledge of the target vocabulary and grammar they studied in the unit. In terms of difficulty, these items should be at a level that all students who have studied and learned the material can answer successfully.

In turn, 10% of test items should be items that require more thought and more productive responses than those mentioned above. Examples of these items would be an answer to a question, a completion of a conversation response, or cloze aentences in which students have to complete items without benefit of a word bank or a set of choices. These items should "test" students' knowledge and use of vocabulary and grammar learned in the unit. Regarding difficulty level, these items should target average and above-level students. While it is possible that weaker students will correctly complete these items, it is not probable. It is worth noting that all students sometimes perform above expectation, and that performance should be encouraged.

The final 10% of test items should require responses of multiple sentences or paragraphs, etc. that indicate mastery of vocabulary and grammar and that may require critical thinking, such as inferential understanding of language and ideas in context from reading passages. These items would typically target the strongest students in the class. Again, it is possible, however unlikely, that some weaker and average-ability students might perform well on these items. Any success should be supported.

۲

If a written test is constructed using items apportioned as above, all students can demonstrate progress, with the weakest students (who have worked to their capacity) probably achieving a potential 80% score, average-ability students achieving a potential 90% score, and the best students achieving a potential 100%. Of course, these percentages are not guaranteed, but they do permit even the weakest students to see their progress and the best ones to demonstrate their mastery.

A compelling reason for this approach to constructing written tests is to address teachers' frequent concern that their students don't "do well on the test." Research has shown that teachers often write tests that provide items weighted on the side of the most difficult content taught, under the rationale that "if students can answer these questions, I can assume they could have answered easier items." The consequence of this assumption is that many students don't receive recognition for the language they have learned because they are unable to answer the most difficult and productive items perfectly. However, it is our contention that the easier content, such as the knowledge of the target vocabulary, is at least as important as the ability to use the most difficult grammar. We believe that all of the content should be evaluated.

Global evaluation

Once a score on a written test has been determined, you (or your program) can decide how much weight to give oral tests or the ongoing oral assessment in the student's global evaluation. If we are to truly test what we taught, and the amount of time spent on the oral/aural skills was 75%, then a case could be made for "counting" the written test for 25% of the

METHODS HANDBOOK

grade, although few programs would adopt such a scale, for reasons of expediency. Our purpose here is to provide a starting point for discussion to enable programs to consider what weight to assign the oral and written tests so that each student's evaluation meets the goals of the program.

Periodic assessment of writing skills

Since written expression (essays, letters, reports, etc.) is an important part of any post-intermediate syllabus, students' progress should be evaluated regularly. In-class and homework writing assignments and formal writing tests should all be taken into consideration for a global assessment of writing skills.

When evaluating student writing skills on a formal writing test (an essay, for example), take the following criteria equally into account:

- appropriateness (Is the essay on topic?)
- · completeness (Dees the essay adequately develop the topic?)
- accuracy (Does the essay use complete sentences? Is the grammar, spelling, and punctuation correct? Are vocabulary and idiomatic expressions used meaningfully?)
- clarity (Is the essay well organized? Are ideas presented in a clear and logical manner? Are details used to clarify and illustrate ideas?)
- · complexity (Does the essay use a variety of sentence structures? Is the vocabulary varied?)

Again, you or your program can decide how much weight to give assessment of the writing skill in a student's global evaluation.

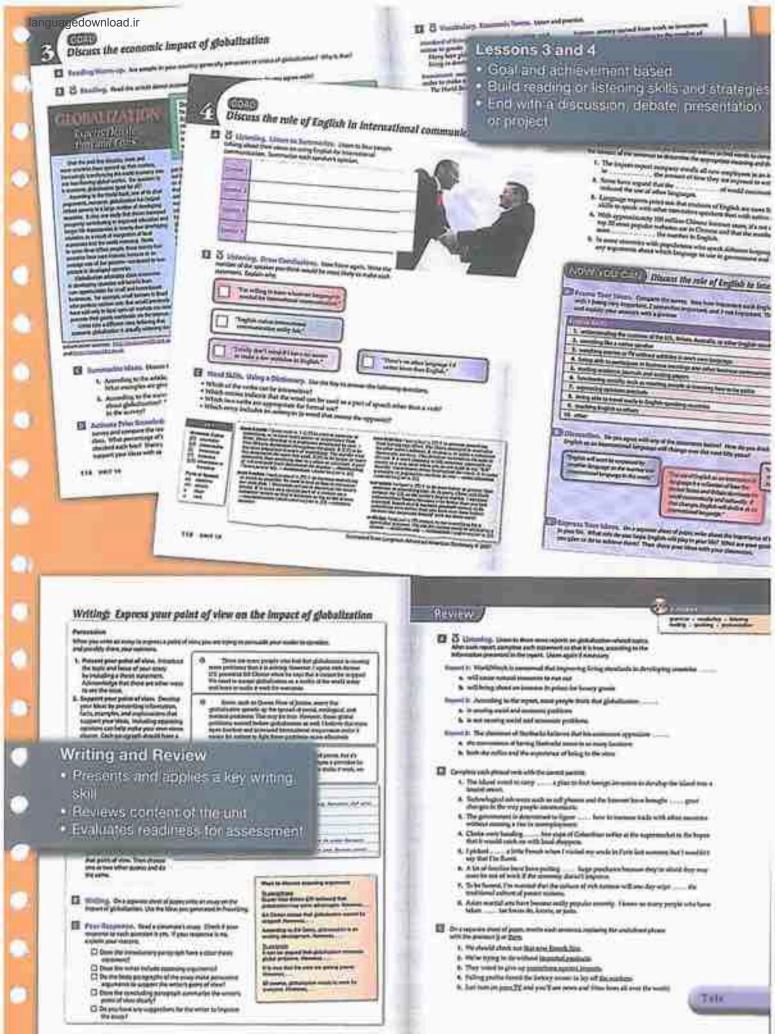
A Britston Thiss

For more information on the topics in this section, please consult the ActiveTeach disc in the back of this Teacher's Edition and Lesson Planner,

Summit Unit Format

Summit units contain six two-page lessons, described in detail on pages Txvili-Txxvi.





100

Applied Methods: How to Teach a Summit Unit

See pages Txviii-Txix for pictorial examples of the following lessons.

Preview Lesson

The purpose of the Preview Lesson is to provide an introduction to the topic and social language of the unit. A Goals list at the top right of the first page announces the communication goals that are presented in the unit, building students' anticipation of what they will learn in the unit. We suggest that the four goals be pointed out at the beginning of the unit and then individually as each of the four numbered lessons begins.

The Preview Lesson includes highly authentic "i+1" language which should be comprehensible yet challenging for a student in the Summit series. It is well known that students make good progress when they are exposed to such language as long as they are not expected to produce it right away. When students see that they can cope with somewhat challenging language, their confidence grows and they enter the unit motivated with the expectation of success. The Preview Lesson contains embedded illustrations, contextual photographs, and other visual cues to meaning.

The material included in each Preview Lesson helps students activate prior knowledge of themes, topics, and language. It also actively helps them build the strategy of determining meaning from context. Encouraging students to use visual cues as well as the surrounding context will help them understand any unknown language in what they are reading or listening to in this first part of the unit.

Preview text. The first page of the Preview Lesson contains a text for students to observe, read, and think about. It may be a website, a catalogue, a quiz, an advertisement, or something similar. In addition to the preview text, you will find one or more exercises that provide practice with the content and language of the preview text.

Teaching tips Before discussing the preview text, allow a few minutes for students to silontly familiarize themselves with its content and form and explore its details. Always remind students to use the illustrations and context to help determine the meaning of unfamiliar words and phrases. This is an important learning strategy for understanding material above one's productive level. When students have had a few minutes to take in the preview text, ask a few questions about the content of the text. (Specific questions for each preview text are provided in the interleaved section of this Teacher's Edition—the "Lesson Planner.")

The discussion activities that follow the preview text (usually called "Express Your Ideas") are designed to get students to start talking about the unit topic. These discussion activities help students use both familiar and unfamiliar (new) language from the preview text. Students can discuss in pairs or small groups. After students have concluded their discussions, review by asking a few students to share their ideas with the whole class.

Sound Bites. On the second page of the Preview Lesson, Sound Bites permits students to see a short conversation that contains natural, authentic, corpus-informed social language in a story context. An audio icon 44 indicates that the Sound Bites conversation is recorded on the Classroom Audio Program. Alternatively, you might ask students to access the audio directly from their ActiveBook. Sound Bites is not intended to be a conversation model for students to repeat and "learn." Rather. it is an opportunity to observe, read, and listen in order to notice language and how it is used. These examples of natural language will promote comprehension of real spoken linglish and will ready students for productive social language they will learn in the numbered integrated-skills lessons that follow the Preview Lesson. Sound Bites contains highly appealing idiomatic language that many students can pick up and make their own.

Teaching tips Before students read and listen to the Sound Bites conversation, ask questions about the photo, if possible. For variety, and to provide listening practice, you may sometimes want to have students listen with books closed. Another option is to have students read the Sound Bites conversation silently first, then read and listen, or listen without reading. (Specific suggestions for each Sound Bites activity are given in the Lesson Planner, but we encourage you to use the approach you feel is best

FYI: There are several options for accessing the audio. If you are using the Camproom Audio Program audio CDs, CD and track numbers are listed directly above the audio core on the Student's Book pages, for exemple, 4.15 indicates that the recording is on CD 4, track 15. If you are using the Digital Student's Book on ActiveTeach, you can dick on the audio cores for instant play. Your student's Book on their ActiveTeach, you can dick on the audio cores for instant play. Your student's Book on their ActiveTeach, when turing their own Digital Student's Book on their ActiveTeach. Alternatively, your students can do the sense when using their own Digital Student's Book on their ActiveTeach. Alternatively, your students can develop individual MP3 fees of each track directly from a toder on the ActiveTeach. These Illes have the same CD and track numbers used in the Student's Book.

for your group.) No matter which approach you elect to use, however, it is always worthwhile to have students listen to the Sound Bites, whether before or after reading it. (See FYI on page Txx for alternative ways to access *Summit* audio.)

After students have become familiar with the Sound Bites, ask questions to check comprehension. Use the questions that are provided in the Lesson Planner or your own questions. Questions can be presented to the full class, written on the board for students to answer with a partner, or read aloud for students to write answers to. If appropriate, ask additional questions that relate the content of the Sound Bites conversation to students' own lives. Then proceed to the exercises that follow the Sound Bites.

Sound Bites exercises. A series of intensive exercises following each Sound Bites conversation provides practice in determining meaning of new language from context as well as activating previously learned language. One important feature of the second edition of Summit is an emphasis on asking students to explain their answers. In exercises called Think and Explain. students are asked to notice and cite key language from the Sound Bites to explain the basis of their answers. In addition to building critical thinking skills, explaining provides an opportunity to make receptive exercises productive; II stimulates discussion in class and trains students to use context to support an answer. An added benefit of asking students to find support for answers within a passage is improved performance on standardized tests that expect students to delve into texts to extract meaning. Other exercises ask students to apply key reading strategies to language encountered in the conversation in order to demonstrate understanding.

Starting Point. This final exercise in the Preview Lesson usually asks students to consolidate the information, personalize it, or discuss it before moving on to Lesson 1. In addition, it provides an opportunity for students to activate vocabulary or expressions learned in Sound Bites.

Teaching tips The exercise questions can be asked in open class, written on the board for students to answer with a partner, or read aloud for students to write answers to. Specific suggestions are made in the Lesson Planner. When time is short, these exercises can be done as homework and reviewed quickly in class. They remain in the book. however, as a convenient reminder of meaning when students study and prepare for tests.

Lessons 1 and 2: Conversation or Grammar Focus

Each unit in Summit has one lesson focused on grammar and one focused on conversation. They both offer new language as well as integrated communication practice. Lessons 1 and 2 ias all lessons) are always labeled with a communication goal, such as "Discuss your reactions to ads," so students are aware of what they will achieve during the course of the lesson. And these lessons (as all lessons) end with a communication activity in which students demonstrate to themselves mastery of the goal.

Conversation Snapshot. Lessons that focus on conversation always begin with a model conversation entitled Conversation Snapshot. To build awareness and facilitate comprehension, begin by asking questions about the photo or illustration, if appropriate. Conversation strategies that match those listed in the Student's Book Learning Objectives chart (pages iv-vii) are highlighted in boldface blue type. You may or may not wish to share the conversation strategies as they are listed in the Learning Objectives chart with your students. Note that in addition to the conversation strategies, one or more examples of the lesson's grammar of vocabulary may be embedded in the Conversation Snapshot to preview that language.

* Teaching tips Play the audio of the Conversation Snapshot or read it aloud yourself while the students read and listen with books open. Then check students' understanding of the conversation by asking comprehension questions. Additional questions are provided in the Lesson Planner to help students focus on the essential information in the Conversation Snapshot and determine the meaning of any new language from its context. The questions also prepare students to understand any grammar or vocabulary in the presentation that follows the Conversation Snapshot, Although additional questions are provided in the Lesson Planner, it is not necessary to stop there. When you ask questions, however, be mindful of what students are capable of. Don't elicit language or information that students. would not know prior to reading the conversation.

An alternative presentation technique, especially in stronger groups, is to have students listen to the Conversation Snapshot with books closed first. When electing this option, have students look at METHODS HANDBOOK

Rhythm and Intonation Practice. Following the Conversation Snapshot is a direction line for Rhythm and Intonation Practice. This second recording of the model directs students to listen and repeat in the pauses. The pause following each line of the model is an opportunity for students to focus on imitating the pronunciation, intonation, rhythm, and stress of the native speaker in the model. The Lesson Planner auggests specific rhythm, stress, and intonation features to call attention to.

Teaching lips Some instructors like to have students look at the text as they repeat. Many prefer to have students do the Rhythm and Intonation Practice with books closed, to avoid the interference of English spelling. We encourage experimentation to see which is more effective. With books closed, students can listen and repeat after each line. Encourage students to imitate the rhythm, stress, and intonation of the conversation as closely as possible, especially those lines that highlight conversation strategies. Correct rhythm, stress, and intonation where necessary and help students to pronounce the language clearly. Encourage students to continue practicing the rhythm and intonation, using the ActiveBook disc included in the back of their textbook.

Pronunciation Booster. In addition to the Rhythm and Intonation Practice that follows each Conversation Snapshot, each unit offers additional pronunciation practice in the Pronunciation Booster in the back of the Student's Book. The Pronunciation Booster provides presentation and practice of important features of pronunciation, intonation, or stress. Each concept in the Pronunciation Booster is linked in some way to the content of the lesson it accompanies.

Teaching tips The Pronunciation Booster should be considered an option for teachers who want to offer a detailed study of promunciation in class. If teachers prefer not to use class time for these activities, students can do the Pronunciation Booster activities on their own. The listening exercises are on the students' ActiveBook disc.

Extra Pronunciation Activities worksheets can be printed out from your ActiveTeach. These activities provide more practice of the pronunciation lesson from the Pronunciation Booster. The activities use language from Grammar Snapshot (see below), Conversation Snapshot, and Vocabulary activities so students have the opportunity to apply what they've learned to familiar language from the Student's Book, increasing its memorability at the same time. A number of activities suggest that students listen to the Classroom Audio Program in class or on their ActiveBook in order to check their work.

s

b

ĥ

Grammar Snapahot. Lessons that focus on grammar always begin with a Grammar Snapshot, which consists of an article, website, or "interviews" with the target grammar highlighted in holdface text for observation. Each new grammatical structure is previewed in the Grammar Snapshot so students read, hear, and understand the structure in context before they are required to manipulate it. Following each Grammar Snapshot is a strategy-based discussion activity.

Tooching tips Give students a few minutes to read the Grammar Snapshot and observe the grammar usage. Ask students if they notice any patterns in a particular grammar point or differences between two points presented together. Note that all Grammar Snapshots are on the Classroom Audio Program so students can hear the target grammar as well. Its use in class is optional. If you use the audio, you can choose to present it with books closed, while students are reading, or after they're finished reading. We encourage you to experiment and find what works best for your situation. You can also encourage students to listen on their own, using their ActiveBook disc.

Grammar. The new structure highlighted in the Grammar Snapshot is presented through authentic examples and clear, concise, easy-to-understand rules. Controlled exercises follow each grammar presentation in the Student's Book. The exercises provide written and/or oral practice with the structure(s) just taught and offer additional examples of its use in context.

Toaching lips Have students read the information in the Grammar presentation independently. Then ask them to look again at the Grammar Snapshot and try to apply the rules to the grammar highlighted within it. The Lesson Planner offers specific suggestions for presenting and reinforcing the grammar taught in each unit. Students internalize grammatical structures when they have the opportunity to use them in a meaningful and relevant context. Suggestions prompt students to begin using the new structure in the context of their own lives to express opiniona, preferences, and other ideas. You can also use an inductive approach by printing out the Inductive Grammar Charts for this lesson from your ActiveTeach disc or by writing the example sentences from the grammar presentation on the board for discussion. The Inductive Grammar Charts are designed to check how well students understand the grammar or to help students figure out how the grammar works. Even if you prefer a more deductive approach, you can use the Inductive Grammar Charts as follow-up activities after the grammar has been presented.

For the controlled exercises that follow each grammar presentation, model the first item in each task if necessary. Have students complete the exercises independently. In pairs, or in small groups. Review answers as a class or have students check answers with a partner. All answers to the exercises are printed in green type on the Student's Book pages across from the Lesson Planner pages in this Teacher's Edition or directly on the Lesson Planner pages.

Grammar Booster. Following most Grammar presentations is an icon referring students to the Grammar Booster in the back of the Student's Book. where grammar from the unit is expanded in some way. In some cases, the Grammar Booster provides a wider focus on the specific grammar point taught in the lesson. In others, it includes related grammar concepts, some of which may be presented in more detail at another time. In still other cases, the Grammar Booster provides targeted review of related concepts students have learned earlier. The Grammar Booster contains confirming exercises for each grammar point presented. Answers are printed in green on the Grammar Booster pages or on the Lesson Planner pages in this Teacher's Edition. The Grammar Boostor is an option for teachers who want to go beyond what is normally included in the textbook.

Teaching tips If you choose not to use the Grammar Booster for your class, you may wish to selectively assign it to stronger students who are ready for more. Or you may wish to pick and choose those presentations you feel would be most beneficial in certain circumstances. Even if you elect not to use the Grammar Booster, students will appreciate having additional material for permanent reference in their textbook.

Vocabulary. Vocabulary is explicitly presented through context, definitions, and/or pictures. The vocabulary presentations in the Student's Book serve to convey meaning of each new vocabulary tem and to provide reference for self-study, which is especially valuable as students prepare for tests. Vocabulary in Summit is presented at word, phrase, and sentence level — including expressions, idioms, and collocations (words that "go together" as phrases).

Teaching tips Begin by focusing students' attention on the illustrations, definitions, or sample sentences. Play the audio recording of the vocabulary or read it aloud as a model. Students can listen and repeat to build awareness of correct prominciation. If necessary, clarify the meaning of any words or phrases students have difficulty understanding. Convey the meaning physically through gestures, mime, or reference to people or objects in the room—or through examples or a simple explanation. Specific ideas on how to do this are provided in the Lesson Planner.

When possible, personalize the vocabulary. Use the vocabulary to talk about or ask questions about content familiar to your students. In open class, or with pairs and small groups, have students talk about their likes/dislikes, preferences, plans, relationships, belongings, habits, etc. in relation to the vocabulary.

Word Skills. As students advance, they not only need new, previously unknown vocabulary, but they also need to build on their existing productive vocabulary. Students can expand their vocabulary knowledge by learning word transformation, classification, association, and other skills. Word Skills presentations increase students' awareness of word features that can be applied to producing or comprehending new vocabulary. (Word Skills sections sometimes also appear in Lessons 3 and 4).

> Teaching tips One way to present the Word. Skills sections is to begin by focusing students' attention on the definitions, explanations, illustrations, or example sentences included in the presentation. Or, when possible or appropriate, another option is to ask students to divide a word such as self-critical into its root (critical) and its prefix (self-) and define the root. As an example, usk How would you describe someone who is critical? (Someone who always finds mistakes or problems.) Then ask What do you think self-critical means? (Finding a lot of problems or mistakes with oneself.) In this way, students can infer how the prefix self- is combined with a number of adjectives and predict similar meaning. Examining words in this way makes it easier to remember them all and expands students' ability to create and understand new words as a group. Worksheets for Vocabulary-Building Strategies can be printed out from your

METHODS HANDBOOK

Listening. Lessons 1 and 2 often contain exercises labeled Listening that practice a variety of key listening skills and strategies. These short exercises serve to provide comprehension practice and allow recollection of the vocabulary or grammar. Although short, these tasks require careful listening for sense and critical thinking. The unit's major listening presentation is included in Lesson 3 or 4 (and is more fully described there—see page Txxvi) and includes teaching tips that can be used for all listening activities in the unit.

A note about accented speakers in Summit: in order to accustom students to listening to English in today's world, where native speekers of English have a variety of accenta and more than two-thirds of English speakers are nonnative speakers of the language, Swmmit listening selections include regionally accented native speakers (British, Australian, Canadian, U.S. regional, etc.) as well as acconted speakers from a variety of other languages. The Teacher's Edition identifies the regional or language background of speakers included in listening comprehension on the audio (in the printed audioscripts located in the back of this Teacher's Edition and on your ActiveTeach). We encounage you to share this information with your class and to remind students that English is an international language that is used to connect speakers from a variety of cultures and language backgrounds. Important: anything students are supposed to repeat (productive language models), such as Vocabulary and Conversation Snapshots, are always in standard American English.

Now You Can. Lessons 1 and 2 always end with a feature called Now You Can. It is here, at the end of the lesson, that students demonstrate the achievement of the communication goal of the lesson. As students work through the exercises in this section, meaningfully activating the language of the lesson, they will feel motivated by their success and see confirmation of their efforts in achieving the goal. Because each goal has obvious practical and communicative value, students will see their English lessons as worthwhile. Cognitive awareness of progress is exhilarating for language learners and keeps them interested and learning.

Lessons that include a Conversation Snapshot provide a speaking activity called Use the Conversation Strategies. In these activities, students create their own conversations and practice the conversation strategies presented in the Conversation Snapshot. These are usually facilitated by a "starter"—providing the first line of the Conversation Snapshot in order to help students begin their conversation, personalizing it with names, different vocabulary, or other appropriate social language they have learned.

Lessons that include a Grammar Snapshot provide a speaking activity called Use the Grammar. In this structured activity, students use the lesson's target grammar communicatively through discussion or role play.

Frequent planning activities, such as notepadding or idea framing (See page Txii for a description of notepadding and idea framing), help students prepare their ideas before they speak and provide a concrete reference to support them while they speak. Models of appropriate oral and written responses are often included so students know what is expected. For example, a model may show an example of how the target grammar can support their expression. Additional discussion topics are sometimes included to encourage students to extend the topic for further speaking and practice of target language.

Teaching lips The most Important way to maximize the value of the Now You Can activity in Conversation Snapshot lessons is to encourage experimentation, showing approval when students create a personal adaptation of the original model conversation and continue it in unscripted ways. Be sure students don't think the purpose of the practice is to test their memory of the original Conversation Snapshot. It is exactly the opposite. As they practice, students should use their own language, as well as the target vocabulary or grammar.

Begin by reading the instructions aloud. Then begin the conversation with a more advanced student to demonstrate that students should use new language from the lesson and draw from other sources. You may wish to remind students of the conversation strategies presented in the Conversation Snapshot. If helpful, point out the language available on the two-page lesson for students to use. Note that the conversations each pair of students creates will vary.

As students practice, circulate and offer help as needed. Remind students to make eye contact during conversations to facilitate authentic communication, and encourage them to use natural pronunciation and intonation. An option is to suggest that students have the conversation a few times with different partners. Also, you can

Tanty

ask a couple of pairs to "perform" or re-create their conversation for the class or for other pairs. When different pairs of students perform in front of the class all students are reminded of how much social language they have learned.

An activity called Conversation Prompts can be printed out from your ActiveTeach disc. These activities are designed to remind students of language they have already learned in the unit—and in previous units—that they can use while they speak. They can be used as additional language support for the Use the Conversation Strategies activity, or they can be used as an alternative approach (with books closed).

For lessons that include a Grammar Snapshot, begin by reading instructions and any example sentences aloud. Then ask a stronger student to demonstrate new language from the lesson, encouraging that student to draw from other sources as well. If helpful, point out the language available on the two-page lesson for students to use. Note that the examples each student creates will vary.

As students practice, circulate and offer help as needed. Keep the lesson's grammar in mind when observing students' discussions. Encourage them to use the structure(s) taught in the lesson. Remind students to make eye contact during conversations, and encourage them to use natural pronunciation and intonation. Vary and change the pairing of students to keep the ideas fresh and interesting.

Lessons 3 and 4: Free Discourse Focus with Reading and Listening

Lessons 3 and 4 also begin with a communication goal such as "Discuss appearance and self-esteem," and culminate in a Now You Can activity in which students achieve that communication goal. These lessons open with either a reading or a listening activity. They provide authentic, interesting, and stimulating language input and lead students to free communication. Vocabulary or Word Skills are usually included and range from one-word items to collocations, idioms, and phrases. Vocabulary meaning is clearly conveyed through illustrations, definitions, and/or contextual sentences. The vocabulary is usually re-entered in the reading or listening and then practiced in the exercises and activities that follow.

Reading Warm-up. This exercise consists of a question or series of questions that prompts students to start thinking about the topic of the Reading. Before students read, they relate the topic of the Reading to their own lives. This process generates interest and aids understanding. Teaching tips Read the Reading Warm-up question(s) aloud. Model the activity by answering the questions yourself. Students can answer the question(s) with a partner or in small groups. To review, ask a few students to share their responses with the class. Specific suggestions can be found in the Lesson Planner.

Before students read the Reading selection itself, have them look at any photos or illustrations. If appropriate, ask questions about these visuals. Give students a few mimites to look at the selection independently. Encourage them to look at the title and any headings to help give them an idea of what the Reading is about.

Reading. All Readings are based on authentic sources. To avoid frustrating students with dense, difficult, lengthy texts, language has often been adapted from the original sources, and most articles have been shortened. However, we have taken great care to maintain the authentic character of the material.

In order to help students grow, Readings contain language that students have not yet learned but that they should be able to comprehend through context and similarity to language they know. However, it is important that students understand that it is not necessary for them to know the literal meaning of every word in order to understand the selection. Note that all Readings are available on the Classroom Audio Program and listening to the Reading is a recommended optional activity. Listening to a native speaker read aloud gives excellent ear training for the rhythm, stress, and intonation of extended (as opposed to conversational) speech. It also helps students learn collocations.

Comprehension or discussion activities always follow the Reading. These activities focus on specific reading skills and strategies such as understand from context, summarize, relate to personal experience, and express and support an opinion. Students are often asked to justify their answers by finding supporting documentation in the text or by providing personal reasoning or examples from their lives or experience. Some of the exercises that follow the Reading prompt students to use context to figure out the meaning of new language or to identify the most important information from the Reading.

Teaching tips Ask students to try to answer the question from the Reading instructions as they read. (Then, at the end, after students have read the selection, the question can be asked again to see what conclusions students have come to.) Encourage students to guess at the meaning of new words as much as possible or to comprehend as much as they can without understanding every word. After students read, ask questions that lead them to figure out the meaning of new language, especially language that helps them identify the essential information in the Reading. Always ask students to explain or justify their answers from the text itself. Additional questions and activities are provided in the Lesson Planner.

Read the directions for each Reading exercise aloud or ask for a volunteer to read them. Have students read the exercise items and then reread the selection independently. As students read, they can underline words or information in the Reading that will help them to complete the exercise. Allow atudents a set period of time to refer to the Reading as necessary to complete the exercise individually, in pairs, or in small groups. Have students check their work with a partner, have pairs or groups check their work with another pair or group, or review answers as a class. For a challenge, have students practice reading the selection aloud in small groups.

It is recommended that students be given an opportunity to read and listen to each Reading. You may treat reading and listening separately, or reading and listening can be done together. We recommend reading first, then listening afterward. However, you may wish to use the Beading as a listening activity with closed books.

Reading Strategies worksheets can be printed out from your ActiveTeach. They are designed to teach specific strategies that support critical thinking and more effective reading. Strategies include classifying information, identifying supporting details. focusing on key causes and effects, etc. A Reading Glossary for each Reading, with simple definitions and paraphrases for selected words and phrases, can also be printed out from your ActiveTeach.

In addition to the Reading Strategies and Reading Glossaries, a Reading Speed Calculator chart can be printed out from your ActiveTeach. It includes total word cmints of the main reading selections from every unit and a simple formula for calculating reading speed for each. If you choose to use this optional worksheet, each student should get a copy at the beginning of the term so he or she can record and compare reading speeds throughout the course.

If you want more extensive comprehension questions than the ones that appear in the Student's Book or the Lesson Planner, you can print out Extra Reading Comprehension Questions from your ActiveTeach. These worksheets contain both traditional comprehension and critical thinking questions. You may choose to use either or both with your class. They are also available to your students on their ActiveBook disc.

Listening. Listening activities in Lessons 3 and 4 provide the principal listening comprehension practice of the unit, containing language both at students' productive level as well as at the more challenging receptive (i+1) level. All receptivelevel language in the Listening is comprehensible to students through context, intonation, and similarity to language they already know. There are generally two or more activities associated with each Listening. Activities focus on a variety of specific listening skills and strategies such as listen to summarize, infer information, compare and contrast, and identify supporting details. These skills and strategies are labeled on the pages of the text.

Teaching lips Point out to students that a major cause of lack of comprehension is the natural panic that occurs when learners hear unknown words. Explain that it is not necessary to understand every word to understand the selection. To maximize the effectiveness of these activities, avoid providing students with explanations of new language beyond any vocabulary that was taught prior to the Listening. If a student specifically asks about a new word, give the meaning, but do not spend a lot time expanding on it. Exposure to receptive-level language promotes students' language development and prepares them to communicate in the world outside the classroom, where language input is uncontrolled. 3

In general, it is suggested that students listen to the selection the first time with books closed. (In some cases, the Lesson Planner provides an alternative approach.) In this way, students can focus on the "big picture" without the distraction of completing the exercise. If information about the speakers, the setting, or the situation is included in the directions in the Student's Book, it is helpful to read this information aloud to make sure students focus on it. Alternatively, you might prefer to ask (after the first listening) Who's talking? Where are the people? What are they doing? If students are not forthcoming with answers to those questions, you can restate the question, providing two possible answers from which to choose. The value of this approach is to convince students that they have, in fact, understood a good deal, even if they have not understood everything. Demonstrating to students that they have understood something challenging builds their confidence and helps reduce their fear of listening.

Before students listen again and complete an exercise, have them look at the exercise first to focus their attention on the specific listening task required—such as listening for locations or opinions. Play the audio as many times as necessary for students to complete the exercise. Do not approach these exercises as "tests." Repeated exposure to each Listening has substantial instructional value. And increasing students' exposure to challenging language enhances their comprehension and confidence. Review answers as a class, or have students check answers with a partner.

Note that the Listening exercises are all available to your students on their ActiveBook. If you do not wish to play the audio, read the audioscript located at the back of this book (beginning on page ASI) aloud to your students.

Listening Strategies worksheets can be printed out from your ActiveTeach. The worksheets teach specific strategies that support critical thinking and more effective listening. Strategies include inferring point of view, listening for discourse markers, taking notes, predicting, etc.

Now You Can. Both Lessons 3 and 4 also culminate in an activity labeled Now You Can. The goal of Now You Can is to engage students in free and open-ended discussions, role plays, debates, and presentations that demonstrate their achievement of the communication goal of the lesson.

Free discussion is the goal of all language learners. However, foreign language students often have difficulty with free expression because the combination of gathering their thoughts and remembering the language they know is very challenging and often leads to stlent panic. But post-intermediate students need to move beyond the controlled safety of models and info gaps they did at beginning and intermediate levels to achieve fuller self-expression. The Now You Can activities are deliberately constructed to provide prepared opportunities for students to experiment and succeed—because each task elicits language that is known.

As in Lessons 1 and 2, pre-speaking preparation activities build confidence and provide concrete support for speaking. Notepadding activities prompt students to make notes that organize their ideas and provide talking or writing points for the discussions, presentations, or debates that follow. Students also frame their ideas by filling out surveys and answering questions. When it is time to actually discuss a topic, students already have the language and the ideas laid out in front of them. These free-speaking activities have been carefully designed so that atudents can use language learned from current <u>and</u> previous units. Massive opportunities for recycling language occur throughout Summit.

Teaching lips If the Now You Can section includes visual stimuli such as photos or illustrations, have students look at these first. Ask questions about them to get students thinking about the topic. If a notepadding activity, a questionnaire, or a survey is included, have students compare their responses afterward or share ideas as they complete the activity. Collaborating in this way generates additional input and provides preparation for speaking. Be sure to point out any models that provide an example of how to begin or how to use target language from the unit lessons.

When Now You Can includes a project or a presentation, students can work individually, in pairs, or in groups. In addition, you can have students present what they've done to the class. For both projects and presentations, an option is to have the class evaluate what their classmates have done and express their reasons. It is important, however, to maintain a positive and supportive atmosphere. Make sure students continue to use English to communicate while they work on the projects or presentations.

Another option is to have students "text-mine" the unit's Reading or Listening passages or the unit's Summit TV video segment for language they could use in their discussion or role play. (See page Txii for a description of text-mining).

Discourse Strategies worksheets can be printed out from your ActiveTeach disc. These are designed to help students manage discussion more effectively. Strategies are presented and immediately followed by a pair work activity to practice the strategies before applying them in the actual Now You Can activity on the Student's Book page. Strategies include asking for agreement, showing interest or surprise, paraphrasing an opinion, etc.

Writing and Review

Writing. Each unit of Summit contains a page entirely dedicated to building students' writing skills. The Summit writing syllabus includes rigorous practice of important writing skills such as parallel structure, persuasion, avoiding sentence fragments, and expressing and supporting opinions clearly. Each writing page begins with a presentation of the writing skill and inclodes numerous examples. Usually a writing model provides students with a sample of what is expected. When appropriate, there is an error correction exercise. Each assignment is laid out step-by-step, beginning with Prewriting to help students generate ideas. Prewriting usually includes questions to answer, diagrams and charts to complete, or another device to help students organize their thoughts. The next step is Writing, Directions for Writing give clear instructions on the type and length of writing expected. Because reviainn is an integral part of writing, each writing page has a Self-Check where students are asked focused questions to help them review their own writing. Sometimes an additional step, Peer Response, is included where students review each other's work and can offer suggestions for revision.

Teaching tipe Encourage students to think and brainstorm ideas freely during the Prewriting activity. Circulate around the room and chat briefly with individual students or pairs to see how they are doing. If a student seems confused about the task, explain it further and make sure other students aren't confused as well.

Allow students to write silently during the Writing activity. Circulate around the room several times so you can keep track of the class's progress. You might want to ask the first student to finish to raise his or her hand. Ask students who have finished earlier than the others to do the Self-Check. They can also use the time to think about any revisions they would like to make.

If there is a Peer Response activity, have pairs of students exchange and read each other's writing. Make sure they focus on ideas first. It doesn't make sense to correct sontences until the writer's ideas have been clarified. One technique for Peer Response is to have students think of at least three questions they can ask the writer in order to get more information about the writing topic. The writer then can choose whether or not to revise the writing to incorporate that information.

Extra Writing Skills Practice worksheets can be printed out from your ActiveTeach. They offer additional reinforcement through controlled practice of the writing skill taught in the unit's writing lesson. They help students build the confidence to apply these skills in their own free writing.

Review. This section reviews the essential content of the unit and offers students the opportunity to check their progress. It also allows the teacher to identify any areas of particular difficulty that may require additional practice. The Review page begins with a listening comprehension exercise that focuses on target language from the unit. The Review page also includes exercises that review the unit's vocabulary, grammar, and social language.

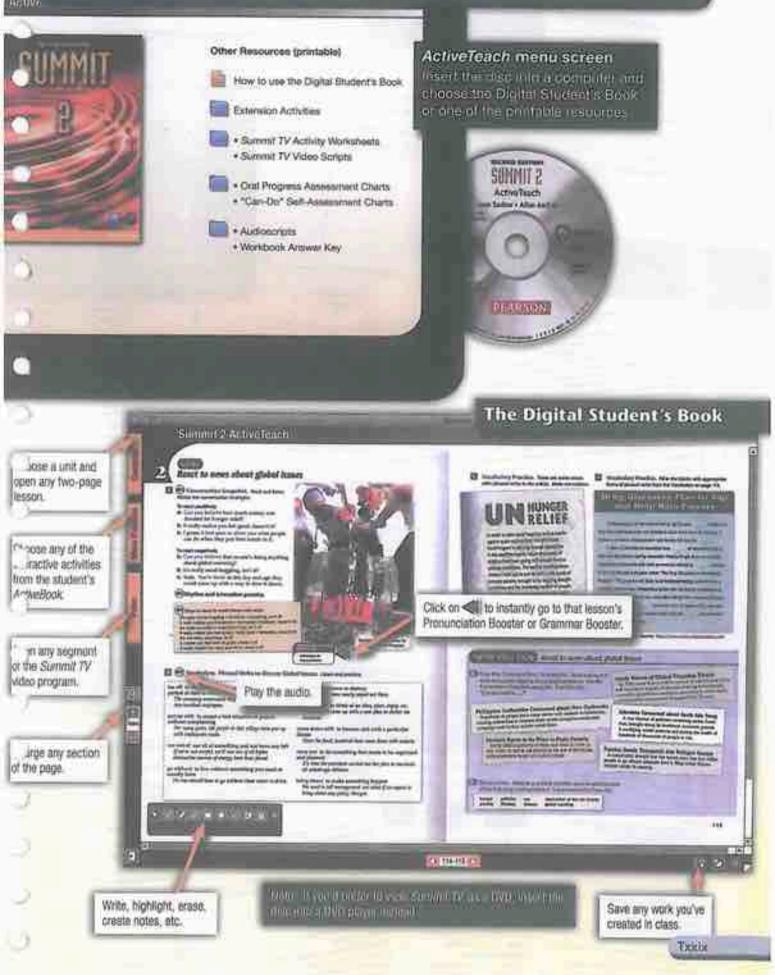
 Teaching tipe Have students work individually to complete the Review exercises. Circulate to offer help as needed. Review the correct answers as a class. Note any areas of difficulty and provide additional instruction and practice as necessary.

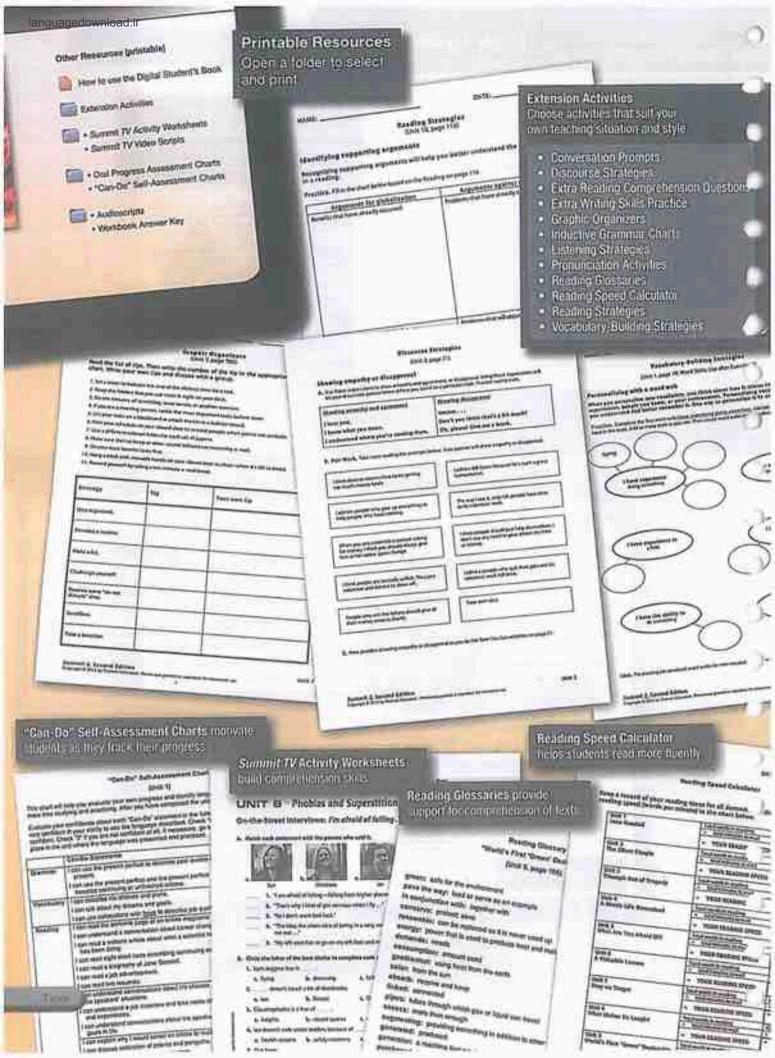
ï

We sincerely hope you enjoy *Summit* and that you and your students find it an effective course. Joan Sasiow and Allen Ascher

languagedownload.ir

How to Use ActiveTeach





03

0

(3)

X

SECOND EDITION SECOND EDITION SECOND EDITION English for Today's World



Joan Saslow Allen Ascher

with Silvia Carolina Tiberio

Pronunciation Booster by Bertha Chela-Flores

PEARSON

ADWAY: LEARNING

ï з 3 X 7 7) j ų. X Ť. 7

About the Authors

Joan Saslow

Joan Saslow has taught in a variety of programs in South America and the United States. She is author of a number of multi-level integrated-skills courses for adults and young adults: *Ready to Go: Language, Lifeskills, and Civics; Workplace Plus: Living and Working in English;* and of *Literacy Plus.* She is also author of *English in Context: Reading Comprehension for Science and Technology.* Ms. Saslow was the series director of *True Colors* and *True Voices.* She has participated in the English Language Specialist Program in the U.S. Department of State's Bureau of Educational and Cultural Affairs. Ms. Saslow is coauthor, with Allen Ascher, of *Top Notch: English for Today's World.*

Allen Ascher

Allen Ascher has been a teacher and a teacher trainer in China and the United States and taught in the TESOL Certificate Program at the New School in New York. He was also academic director of the International English Language Institute at Hunter College. Mr. Ascher is author of the "Teaching Speaking" module of *Teacher Development Interactive*, an online multimedia teacher-training program, and of *Think about Editing: A Grammar Editing Guide for ESL*. Mr. Ascher is coauthor, with Ms. Saslow, of *Top Notch: English for Today's World*.

Both Ms. Saslow and Mr. Ascher are frequent and popular speakers at professional conferences and international gatherings of EFL and ESL teachers.

Silvia Carolina Tiberio

Silvia Carolina Tiberio has taught English as a Foreign Language at all levels to adults, young adults, and children for more than twenty-five years. She was a codirector of Wayland School of English in the province of Buenos Aires, Argentina. Ms. Tiberio taught English at Wayland for over ten years, specializing in training students for the Cambridge First Certificate and TOEFL examinations. She has also led numerous teacher-training workshops and seminars.

Ms. Tiberio has written teaching procedures for the Teacher's Edition and Lesson Planner of Top Notch 3 and Summit T as well as for the Worldview and Focus on Grammar series. She is the coauthor of a number of widely used series for young adults and children and of a variety of online English language-learning materials.

Authors' Acknowledgments

The authors are indebted to the following educators who contributed invaluable feedback and suggestions for the second edition of Summir.

Diana Alicia Ávila Martínez, CUEC Monterrey, Mexico - Shannon Brown, Nagoya University of Foreign Languages, Nagoya, Japan + Maria Ciandia Campos de Freitas, Metalanguage, São Paulo, fitaril + Isldre Castre Galvan, Instituto Jeocalii, Monterrey, Minsico + Jussana Costa e Silva, Print Language Schoel, Sao Paulo, Ilrazil + Jocquelline Dinz Esquivel, PROULEX, Guidalajara, Mexico + Eriha Licia Esteves Silva, Murphy English, São Paulo, Brazil + Miguel Angel Guerrero Pozos, PROLIEX, Guadalajuru, Menico -Cesar Gazman, CAADI Monterrey, Mexico Cesar Ivan Hernandez Escobedo, FROLLEX, Guadalajara, Mexico + Robert Hinton, Nibon University, Toityo, Japan-Chandra Victor Jacobs Sultahai,

Universidad de Valle de Mexico, Monterrey, Mexico · Yeni Jimènez Torres, Centro Colombo Americano Bogotá, Colombia + Simon Loos, Nagoya University of Foreign Languages, Nagoya, Japan - Thomas LeViness, PROULEX, Guadalajara, Mexico * Amy Lewis, Waseda University, Tokyo, Japan = Tanja Maccandle, Nagoya University of Foreign Languages, Nagoya, japan = Maria do Carmo Malavasi, Avalon Language School, São Paulo, Bearli · Tammy Martinez Nieves, Universidad Autónoma de Nuevo León, Monterrey, Mexico - Otilia Ojeda, Montevrey, Mexico Henry Eduardo Pardo Lamprea. Universidad Militar Noeut Granada, Colombia • José Luis Pérez Travino. Instituto Obispado, Monterrey, Mesico

 Evelize Maria Placido Horlan, 580 Paulo, Brazil + Armida Blvas, Monterrey, Mexico + Fahio Ossaamn Rok Rahu. Prise Language School, São Paulo, Brazil · Ana Maria Román Villarcal, CLIEC. Monterrey, Mexico + Peter Russell, Wannia University, Tolyo, Japan + Rohena St. Lostla, Universidad Simón Bolivar, Canacas, Venezuela * Greg Strang, Anyama Gakum University, Tokyo, Japan - Gerry Talandis, Toyo Gakuen University, Tokyo, Japan + Stephen Thompson, Nagoya University of Foreign Languages, Nagoya, Japan + Ellen Yaegashi, Kyoritsu Womin's University, Tokyo, Japan + Bellids Yames, Caracas, Venezuela - Maria Cristina Zanon Costa, Metalanguage, 530 Pasilo, Blast

Learning Objectives

Unit	Communication Goals	Vocabulary	Grammar
Dreams come true page 2	 Explain your life chilices and plans. Describe someone's continuing activities Share your dreams and goals in life Describe your job qualifications and experience 	 Expressions to describe life choices and plans Decams and goals Word Skills Using collocations with harm for job qualifications 	The present perfect for past events related to the present The present perfect and the present perfect continuous for unlimithed or continuing actions Stative verbs: non-action and action meanings
Character counts page 14	 Discuss the social uses of lying Express regret and take responsibility Discuss ways to help people in need Tell a story with a "mocal" 	Ways to express regret Ways to take and avoid responsibility Expressions related to compassion and admiration	Adjective clauses OKANA (Leposition Adjective clauses: overview Adjective clauses with quantifiers Grammar for Writing: adjective clauses reduced to adjective phrates
3 Dealing with adversity page 26	 Describe a dangerous or challenging experience Express frustration, empathy, and encouragement Describe how people confront adversity Discuss the nature of heroism 	Fruttration Empathy Encouragement and discouragement Word Skill: Eulog parts of speech	Describing the relationship of past events and actions to each other Clauses with no matter Clauses with no matter Describing past actions and events: review
4 Personality and life page 38	 Describe your shortcomings Talk about ways to manage stress Discuss how you handle anger Discribe your values 	 Comparing oneself with others Problematic attitudes and behaviors Expressions related to anger Collocations with <u>make</u> 	The subjunctive Chromoso cost col Infinitive and gerund phrases in place of the subjunctive
5 It's all in your mind page 50	 Present your views on superstitions Evaluate suspicious claims Discuss fears and phobias Describe and interpret a dream 	Vocabulary • Ways to express disbelief • Expressions with <u>mind</u> Word Skill: • Using participtal adjectives	Non-count nouns made countable Isdefiniteness and definiteness: article usage OFFAUXALESCENT More phrases that make non-count noun; countable More phrases that make non-count noun; countable More phrases that make non-count noun; countable Afficie usage: overview Definite article: additional uses

Conversation Strategies	Listening/ Pronunciation	Reading	Writing
 Use You know to wase into a conversation Respond with That's grant to convey enthusiasm or encouragement Preface a statement with Liguess to soften an opinion Begin a response with Thus, but to present an alternate view 	Listening Skills: • Activate vocabolary and summarize • Listen to take notes • Express and support an opinion • Sentence stress and intonution	Texts: • An online magazine table of contents • A profile of Dr. Nobert Balland • A biographical article about Jane Goodall • A job advertisement • Anomén Skills/strategies: • Express and support an opinion • Confirm content • Draw conclusions	Task: • Write a biography Writing Skill: • Common sentence errors: review and extension
 Use I hate to tell you this, but to soften bad news Begin a sentence with <u>Well</u> to allow time to think Use expressions such as Lifeel avdul about it to convey regret Use <u>That's not necessary</u> to decline help politely Say these accept my apploage to repeat a regret 	Listening Skills: • Infer information • Listen for details • Listen to summarize Beneficient stress and pitch	Texts: • A magazine article about why people tell lies • A traditional tale • Fables Skills/strategles: • Relate to personal experience • Critical thinking • Express and support an opinion • Associate ideas	Task: • Describe an experience that taught you a lesson Writing Skill: • Punctuating adjective clauses
 Use expressions such as <u>Loive up</u> and <u>I've had it</u> to get a listener's attention Soften a suggestion with blaybe Use expressions like <u>Lknow</u> what you mean to encourage the listener to say more 	Listening Shills: • Infer a spealer's purpose • Activate word skills • Listen to summarize BEOMERICATED • Yowel reduction	Texts: • Quotations on dealing with advenity • A newspaper article about a rescue • A biographical article about Helen Keiler • Profiles of three heroes Skills/strategles: • Draw conclusions • Summarize	Task: • Narrate past events logically Writing Skill; • Using adverbiat clauses and phrases to clarify time relationships in a story
 Ask a rhetorical question to grab someone's attention Say Really? to introduce a contrasting statement Use expressions such as <u>Lim like that myself</u> and <u>Lim</u>, just the opposite to establish common ground Use wouldn't it be nice if to propose a solution 	Listening Skills: • Associate words and ideas • Draw conclusions • Inter information • Inter information • Shifting emphasic stress	Teats: • A catalogue of self-hnip workshops • An advice column about coping with stress • A magazine article about identifying priorities Skills/strategles: • Evaluate ideas • Express and support an opinion	Task: • Provide tips for solving a problem Writing Shift: • Transitional topic sentences
 Use <u>II says here</u> to share information from an article Use expressions such as <u>You</u> don't bilieve that, do you? to invite someone to reconsider a belief Ask <u>Why ros?</u> to defend a position 	Listening Shills: • Listen for details • Compare and contrast • Compare and contrast • Linking sounds	Texts: • A website homopage on superstitions • "Sensationalist" ads • A magazine article about phobias Skills/strategles: • Scan for information	Task: • Describe a superstition Writing Skill: • Subject-werb agreement

languagedownload.ir Learning Objectives

Unit	Communication Goals	Vocabulary	Grammar	-
6	Express regent or relief Ask someone for a favor	Ways to ask for a favor Word Skill:	 Conditional sentences with mixed, time traines)
Travel hassles	 Describe a "travel nightmane" Explain a life-changing event 	 Using participal adjectives as noun modifiers. 	ORANMAN HOOTER	
and experiences page 62			 The conditional: everylew and special cases. 	2
7	* Compare your strengths and	· Expressions to describe talents	 Subordinating conjunctions and 	
1	weaknesses • Define an idea	 Intelligence and its origin 	tratisitions	N
Minds at	 Explain how you produce your 		COLUMN EDUCTES	-
work page 74	Debate preferential treatment for the gifted		Grammar for Writing: more conjunctions and transitions	ÿ
				9
0	. Discuss the health benefits of	+ Ways to respond to a joke	· Indirect speech: changes to	
0	aughter a Respond to a joke	Types of verbal humor Discussing practical jokes	preserve meaning	2
Humor	 Explain why something is furnoy Explore the limits of humar 		ORAMINA RECEITER	
page 86	· Explore the units of number		 Indirect spiesch: review 	3
				3
9	 Discuss the feasibility of future rechnologies 	 Ways to express a fear of consequences 	 The passive voice: the future, the future as seen from the past, and 	
0	 Describe applications of 	 Innovative technologies 	the future perfect	5
What lies	Discuss luture trends	 Demographica 	 The past voice in unreal conditional sentences 	
ahead?	 Discuss ways to protect the environment 		(Interview) and the state of the	
page 98	etonomiene :		Grammar for Writing: when to use the parave voice	ľ
				ž
10	Describe the cultural impact	· Ways to react to world issues	Separability of transitive phrasal	ï
	 of foreign imports React to news about global 	 And news Phrasal verbs to discuss global. 	verbs	
An	Lisues	issures	GRAMMAR ODUSTE	
interconnected	 Discuss the economic impact of globalization 	 Economic terms Ward Skill: 	Phrasal verba: expansion	1
world	 Discuss the role of English in international communication 	 thing a dictionary 		
page 110	international communication			ł
and the second se				

rregular verbs	e AZ
Verbs followed by a gerund / Expressions that can be followed by a gerund	e A3
Verbs followed directly by an infinitive	
Verbs followed by an object before an infinitive	e A3
Verbs that can be followed by a gerund or an infinitive	e A3
Adjectives followed by an infinitive	e A3

ł.

1	Conversation Strategies	Listening/ Pronunciation	Reading	Writing
1	 Lise expressions such as Livender If you could	Listening Shills: • Listen to activate vocabulary • Confirm facts • Summate • Critical thinking • Regular past participle endings • Regular past participle endings	Yexts: • A travel supplies catalogue • An advice column on handling travel problems Shills/stretegles: • Apply ideas • Express and support an opinion	Task: • Compare two cities: Writing Shift: • Organizing a comparison and constast essay
}	 Use Limitan to restate or support all opinion Use Liguess that's true to validate arr opposing optimon Use if you add the to all attention to your own opinion Use Do you think so? to acknowledge an opinion you may not agree with 	Listening Skills: • Identify the main idea • Identify supporting details Graduation with conjunctions and transitions	Texts: • An article about IQ and EQ • A magazine article about staying focused • A biographical article about Sigmund Freud's childhood Skillic/strategies: • Express your ideas • Apply ideas • Balate to personal experience	Task: • Describe your woralciesses Writing Skill: • Explaining cause and result
ki k	 Use <u>Did you hear the one</u> about	Listening Skills: • Listen to activate vocatiulary • Apply ideas • Listen to summarize • Listen to take notes • Support an opinion • Recommendant formation • Internation of sarcasm	Texts: • An article about the thirrapeutic value of laughter • A journal article about theories of humpt Skills/strategies: • Critical thinking • Classity	Task: • Write a story that includes dialogue Writing Skill: • Punctuation of dialogue
	 Use they say that	Listening Skills: • Listen to activate vocabulary • Identify point of view • Usten to infer • Gaten for main ideas • Support an opinion • Support an opinion • Formal pronunciation, mythm, and intenation	 Texts: An article about jules Verne's vision of the future: Descriptions of failed predictions from the past. An article about a "green" car dealership Skills/strategies: Express your ideas Activate vocabulary from a text. Explain a process. Infer Information. 	Task: • Predict life in the futur Writing Skill: • The essay
	 Use Can you believe? to indicate shock or disapproval Use It juit.goot.to.show you to make a point. Begin a statement with You'd think to indicate disastisfaction with a current situation 	Listening Skills: • Listen to activate vocabulary • Listen to summarize • Draw conclusions • Draw conclusions • Internation in tag questions	Texts: • A description of UN effirets to relieve world hunger • Newspaper clippings about global problems • A inagative article presenting the pros and core of economic globalization Skills/strategies: • Summarize ideas • Activate prior knowledge	Task: • Express your point of view on the impact of globalization Writing Skill: • Persuation

Participial adjectives	
Stative verbs / Transitive phrasal verbs	page A4
Intransitive phrasal verbs	page AS
Three-word phrasal verbs / Verb forms: overview	page A6
Pronunciation table / Pronunciation Booster	page P2
Grammar Booster	

Io the Teacher

What is Summit?

Summit is a two-level* high-intermediate to advanced communicative course for adults and young adults that can follow any intermediate-level course book.

The goal of the Summit course is to make English unforgettable, enabling post-intermediate learners to understand, speak, read, and write English accurately, confidently, and fluently through:

- Multiple exposures to new language.
- Numerous opportunities to practice it
- Deliberate and intensive recycling

Each full level of Summit contains enough material for 60 to 90 hours of classroom instruction. Alternatively, Summit Student's Books are available in split editions with bound-in Workbooks. A wide choice of supplementary components makes it easy to tailor Summit to the needs of your classes.

*Summit is designed to follow the Top Notch series, forming the top two levels of a complete six-level course.

The Summit Instructional Design

Balanced development of fluency and accuracy

Every two-page lesson culminates in a free discussion, debate, presentation, role play, or project. Planning activities such as idea framing and notepadding lead students to confident spoken expression in those activities. Grammar is tightly integrated with the speaking syllabus for memorability. Grammar charts include clear rules, examples, and explanations of meaning and use. Authentic readings further reinforce target grammar in natural contexts.

Essential conversation models for post-intermediate students

Because post-intermediate students continue to need intensive development of spoken communication, *Summit* provides ten essential conversation models that embed crucial conversation strategies and provide a starting point for personalized communication. Subsequent free communication activities are crafted so students can continually retrieve and use the language from the models. All conversation models are informed by the Longman Corpus of Spoken American English.

Academic skills and strategies

Each unit in the Summit course contains exercises that build key reading, listening, and critical thinking skills and strategies, such as paraphrasing, drawing conclusions, expressing and supporting an opinion, and activating prior knowledge. These exercises develop analytical skills while providing additional opportunities for learners to support their answers through speaking.

n

.).

3

3

A high-impact vocabulary syllabus

Vocabulary in Summit is presented at word, phrase, and sentence levels, and includes expressions, idioms, and collocations. A concurrent emphasis on word skills enables students to expand their vocabulary by learning word transformation, classification, association, and other skills. Word skills practice increases students' mastery in both comprehending and producing new vocabulary.

A writing syllabus dedicated to the conventions of written English

Summit teaches the conventions of English writing so students will be prepared for standardized tests as well as further academic study. Key writing and rhetorical skills such as using parallel structure, avoiding sentence fragments, expressing and supporting an opinion, and persuading the reader are clearly presented and applied in carefully structured writing tasks. Additional Grammar for Writing sections build further awareness of these conventions.



The Teacher's Edition and Lesson Planner



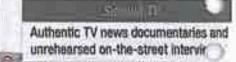
- A bound-in Methods Handbook for professional development
- Detailed lesson plans with suggested teaching times
- Language, culture, and corpus notes
- Student's Book and Workbook answer keys

An intermenteted world

- Audioscripts
- Summit TV teaching notes

ActiveTeach

- > A Digital Student's Book with Interactive whiteboard (IWB) software
- > untractly accurding and in and Summit TV video
- > Interactive exercises from the Student's ActiveBook for in-class use
- A complete menu of printable extension activities



4 D

Thursday is statistically



- Including:
- Discourse strategies
- Extra writing skills practice.
- · Reading strategies
- · Graphic organizers
- Pronunclation activities
- + Video activity worksheets
- and more ...

or contrast to require the second Respondents in Aprillary An Applearments, goestions The pay designs, has the loss ----If a 4 complication involution i games ICL & Address pickel pullpoit, but I stated "Desirate and a second printer, but I desirate R. Rall Work, Table Server plans, The spectrum in Serve Quadrat # Taxabarn & SALC PROPERTY. And in Females, in *****

and the part of the loss bands

Discouts Straingles

Kinet & ange 101

on Annalise survey and

Responding to complex or concerning synoclicity

man in the second second second second

pa he	a una		1008	**	****	4
	110-0-0		iii aa	einie		e
0.000		_	1.4.4	14	1	64

And the lasts \$10

企

With zoom, write, highlight, save and other iWB tools.

binisti;

BEREATER. BARRY STREET

DATE!

Extent Willing Shills Prosition

1000 6. japa 731

Hunding Etrategies

identifying anaparting adjournals

for experience and the subsection of the state products the second state of the second

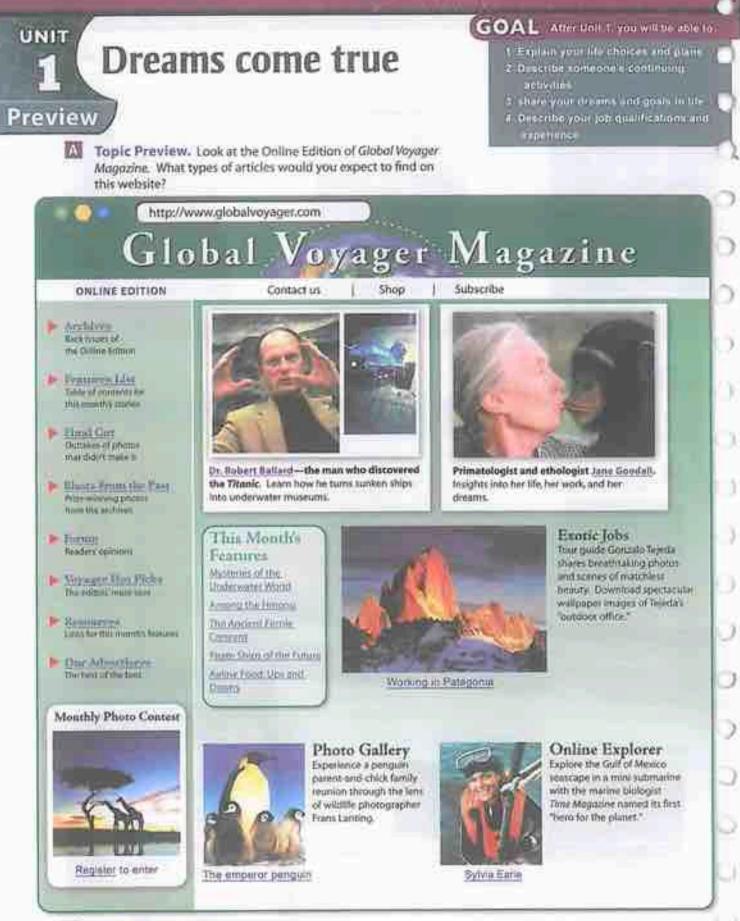
Personal Print taxad as the likeling on page 116

Arigemental for global loading Bendhis fiel has affords succeed	Aspendic statistic distribution
	- A



Other components





Express Your Ideas. What would you click on first? Why? What does your choice "say" about you?

UNIT

Dreams come true

How to plan a Summit lesson

The suggested teaching times for each activity will yield a total teaching time of 45-60 minutes for each two-page lesson. Your actual teaching time will vary from the times suggested, according to your needs, your schedule, and the needs of your class.

Activities labeled "Option" or "Challenge" are additional to the 45-60 minutes, and the estimated teaching time for each is noted with the activity.

In addition, you will see other optional extensions to the material on the Student's Book page. These of course will also increase the time allotted to the lesson.

and activeresult

An extension activity from Activitized, the multimedia disc in the back of this Teacher's Edition

the end of the Student's Book

end of the Student's Book

CEXTERAS contronation Available supplementary components to support the lesson.

These optional activities can be assigned as homework or class work. They come from the Workbook, Copy & Go, Top Notch TV, and the Complete Assessment Package.

MySummitLab

This online alternative offers a digital version of the Sammit Workbook, Sammit TV Video Program and Activities, and Internet-based projects. A teacher management system enables instructors and programs to monitor progress and tailor content to their students' needs

The Summit authors strongly encourage you to view these lesson plans and accompanying options, challenges, projects, and oxtension activities as a menu of possibilities in cruating the best lesson plan for you. You may wish to construct your lesson entirely without the options, challenges, projects, and extension activities, or to extend the lesson to do all possible activities. The suggested teaching times are provided to help you do that.

A	To	plc	Pre	vi	W

the second second second second		the second secon	
Boggented teaching time:	minutes	Your actual reaching lime	
1002-2010-002		A CONTRACTOR OF CONTRACTOR OFO	

 Have pairs or small groups discuss the Topic Preview question, Call on several volumeers for their answers. Then have students look at the photos and read the captions illently. Ask, comprehension questions such as: What is Dr. Kobert Ballard braum for? (He discovered the Trianic.) What is Sylvin Earle's profession? (marine biologist)

Note: Audio recordings modeling the pronunciation of proper nouns can be found under "Pronunciator" at www.longman.com/summit2e.

- Ask a student to read aloud the titles under This Month's Fortunes. Clarify topics as meeded.
- Have students focus on the list on the left side of the magazine page. Clarify vocabulary as needed: buck issue (an old copy of a magazine or newspaper) outtake (a version of a photo or movie that is not used in favor of another version) blast from the paul (something that returns after an absence; here, a photo that is seen again) but picks (popular or favorite selections)

Note: There is more information later in the unit on Dr. Robert Bellard (pages 6 and 13), Jane Goodall (page 8), Frans Lanting (pages 3 and 13), Sylvia Earle (page 7).

Language note: A primatologist studies primatology, the branch of zoology that deals with primates. Primates include humans, apes, and monkeys. The suffix -ologist means a person who studies, and the suffix -ologist means science or study. An athologist studies animal behavior. The science is ethology. A marine biologist studies animal and plant life in saltwater environments.

Note: Language notes and Collure notes are provided to offer student enrichment or more information. Their use is optional. Usage notes from the Longman Corpus Network are also provided directly on select Student's Book pages with this heading. The Corpus Notes

Culture note: The Hmong live in the mountainous regions of southeastern China and in northern. Vietnam, Laos, and Thailand. The Egrille Crescent is a great are of cultivable land extending from the Mediterranean coast in the west around the Syrian Desert to the Pendan Gulf in the east. Patagonia is located in southern Argentina and Chile between the Andes and the Atlantic Ocean. The emperor penguin, from the Antarctic, is the largest known penguin. Point out these locations on a map.

Express Your Ideas

Suggesteit 5-1	O Your actual	
teaching sitte: minut	ies issuitsing term	

- Plave groups discuss the questions. Then bring the class together and have students share answers and explain their choices.
- Ask What additional information do you boot about the topics on the website? Invite students to share.

6

G Sound Bites

Rearrand
tring time:

- Before students read and listen to the conversation, have them look at the two photos and read the captions. Ask:
 - What skills and qualities do you think a wildlife photographic needs? (photography and artistic skills, patience)
 - Would you be interested in a career is a wildlife photographer? Why ar using nut?
- Have students read and listen to the conversation. To check comprehension, ark:
 - What does Max till Som? (He's leaving his job at the bank.)
 - What is Max going to do instead of working at the bunk? (He's going to be a photographer.)
 - Is Sam surprised? (No; Max has been talking about changing careers for a long time.)
 - What inspired Max to make this mode? (Frans Lanting's photos)
 - What did Frans Lanting have to do to get the pictures of the penguins? (He had to camp out on the ice in Antarctica for a month.)
 - Dors Sam think Max could be a good wildlife photographur? (yes)
- Have students read and listen to the conversation again.

Language note: That instead of 10th ("You mean the guy that took those penguin pictures on your wall?") is acceptable in spoken English.

Option: [+5-10 minutes] Have students use the answers to the following questions as the basis for a class discussion: Have you ever quit a job to pursue something else you wanted to do? If yes, give details. What inspiral you to make this change? Does anyone want to quit a current job to do something different? If yes, give details. What is keeping you from making this more?

Paraphrase

Suggested	5-10	Your actual	
teaching time:	minutes	Reaching Move	

- Have students do the exercise in pairs. Then bring the class together and have students share their answers. Write the different ways of saying the statements on the board.
- Have two volunteers read the conversation aloud, replacing the four selected statements with other ways of saying them.

Option: [+5 minutes] Have pairs create short conversations using the idioms and expressions from the exercise. For example, A: I've finally decided to go to art school. It: Way to go?

Critical Thinking

Si-gorited	3-10 Your attual
setting time	minutes Islaching time

 Encourage students to think creatively in pairs or small groups. Ask them to make lists of environmental factors for both animals. (Possible answers: I think penguins developed white and black coloration to hide in snow and rocks. And zebras to hide in trees and bushes.)

STARTING POINT

Suggested	10	Winter Instand
teaching time:	minutes	Maching Wrie

Call on two volunteers to read the information in the speech balloons.

Pair Work

- Circulate as students talk about famous people they admire. Make sure students discuss specific achievements of the people.
- Invite students to tell the class about the person they admire but without mentioning the person's name. Have the rest of the class guess the name of the person.

Culture note: The Nobel Peace Prize is an international award that has been given yearly since 1901. It was established by Alfred Nobel, a Norwegian inventor and industrialist. It is awarded to a person or institution that has made a significant contribution to maintaining peace, resolving international conflicts, or supporting human rights. The winner receives a medal and a financial award. Kenya is located in eastern Africa on the Indian Ocean. The country lies between Somalia and Tanzania. If necessary, locate Kenya on a map.

Challenge: [+5-10 minutes] Have students write a paragraph about a person they admire. Tell students to give details about the person's achievements. Have pairs read and comment on each other's papers before asking volunteers to read their work aloud to the class.

EXTRAS (optional)

- Workbook: Exercises 1-4
- MySummitLab: Preview

- Sound Bites. Read and listen to a conversation between two friends about a career change.
- MAX: Well, I gave notice at the bank. In two weeks, I'll be working as a full-time photographer.
- SAM: Way to go! You've been talking about doing that for years! What made you finally take the plunge?
- MAX: Frans Lanting; believe it or not.
- SAM: You mean the guy that took those penguin pictures on your wall?
- MAX: Right. I read that in order to get those shots he camped out on the ice in Antarctica for a month.
- SAM: Wow! You know, I could really see you doing that.
- MAX: So could I. After seeing those photos, I realized I didn't want to spend the rest of my life in a bank. 1 want to get out and see the world.

Paraphrase. Read the conversation again. Then say each of these statements another way. Annuars will eavy but may include

- "I gave notice at the bank," I foot the turn to the sense of the sense of the turn of the turn Way to go! Good to you! Of Composidational 1. 2.
- 3. "What made you finally take the plunge?" Why did you denide to have your
- 4, "You know, I could really see you doing that." I must you would be good at that

Critical Thinking. Penguins and zebras live in very different parts of the planet, in different environments. What factors might have contributed to their black-and-white coloration?





STARTING POINT

13

Pair Work. Think of a famous person you admire. Tell your partner why you admire that person.



'Hove you heard of Wangart' Maathai? She won the Notel Peace Prize in 2004. Treatly admire her. She spent her whole life working to protect the environment. She founded the Green Belt Movement, which has planted more than 45 million trees in Kenya since 1977.*

Wangari Maathai



Steve Jobr

"One person I've always really respected is Steve Jobs, the our who founded Apple Computers. Hove how his company's products are both innovative and user-friendly. I think they've had a huge import on how we live."




GOAL Explain your life choices and plans

- Conversation Snapshot. Read and listen. Notice the conversation strategies.
 - A: You Know, I've always wanted to take up fashion design.
 - B: That's great, What's stopping you?
 - A: Well, I ganss big changes are a little scary.
 - B: True, but life's short. Go for it!
 - G Rhythm and Intonation practice



- Vocabulary. Expressions to Describe Life Choices and Planes. Listen and practice.
 - take up something you're interested in Joe was so inspired by the Frans Lanting exhibit that he decided to take up wildlife photography.
 - decide on a course of study or a career She decided on a cover as a veterinarian because she is interested in medicine and loves animals.
 - apply for a position or an opportunity to study He counts to work in the field of conservation, so he applied for a job at the Forest and Wildlife Center.
 - be accepted to I into a school or a program When Ann heard she was accepted to mulical school, she called all her friends. (III)



be rejected by a program or a school It was very difficult for Dan to hide his disappointment when he was rejected by the law school.

- sign up for a course or an activity Over a hundred people signed up for that course because the teacher has such a great reputation.
- enroll in a school, organization, or program Matt plans to enroll in flight school to fulfill his dream of becoming a pilot.
- switch to a new course of study or career People who are unhappy in their career often switch to a completely different field.

Corpus Notes: When talking about schools or programs, the passive forms of accept and toject occur more frequently than the active forms.

Listening. Activate Vocabulary and Summarize. Listen to the conversations. Then listen again. After each conversation, summarize the person's situation by completing each gentence with the Vocabulary. Use each expression only once.

- enrolled in OR been accepted to 1. She has engineering school.
- 2. She has decided on a career in music.
- 3. He has menual of signed up for metutation.
- 4. She hashean rejocted by two graduate programs.
- 5. He has switched to toaching.
- 6. She has applied los a position in a medical lab.

E O Vocabulary

Suggested		Your actual
www.ting.time:	Animiphies -	lauchting tinve

- Have students listen and practice, and then have pairs think of different expressions to describe life choices and plans. (Possible answers: enter a profession; choose; seek employment / admission; get into; not get into; register for; register at / in; make a change to)
- * Have students listen and practice again.

Option: [+5-10 minutes] Have pairs write additional sentences using the Vocabulary. Ask volunteers to share their sentences.

C Q Listening

Suggested teaching time:	S-10	Your actual Teaching time:	
--------------------------	------	-------------------------------	--

- Tell students to listen carefully to the life plans and choices discussed in the six conversations.
- Then have students read the first two items in the exercise. Have them listen again to the first two conversations and complete the items with the correct expressions from the Vocabulary.
- Flave students repeat the procedure with the second two items and then finally with the last two items.
- Have students listen again to all six conversations to check their answers.
- Tell students to compare answers with a partner before reviewing the exercise with the class.

Language note: Students should be able to complete the exercise without understanding every word. You may want to share the following definitions if students ask about specific expressions. Conversation 1: A whit is a person who is very skilled in a specific field. No surprise there is an informal way of saying 11's not surprise there is an informal way of saying 11's not surprise, Conversation 3: What's come over him? means What's happened to him? Conversation 4: What's with Nina? is short for What's unung with Nina? or What's going on with Nina? To feel down is to feel depressed or unhappy. Conversation 5: To be suited for something is to have the talent and qualifications to do something. Point out the two different pronunciations of either In Conversations 2 and 4.

• Vocabulary-Building Strategies

AUDICISCRIPT

For audioscript, see page ASL.

🖾 😡 Conversation Snapshot

Suggested		Your actual	
teaching time:	minutes	seaching time:	

These conversation strategies are implicit in the model: • Use You know to ease into a conversation.

- Respond with That's great to convey enthusiasm or encouragement.
- · Preface a statement with I guess to soften an opinion.
- Begin a response with True, but to present an

alternate view.

languagedownload.ir

- Have students look at the picture. Ask: What is the woman's profession? (fashion model) What do you think the man's profession is? (fashion designer)
 - Who are some famous fashion designers? (Possible answers: Donatella Versace, Coco Chanel, Calvin Klein)
- Have students read and listen. Then ask: What career is Student A thinking about entering? (fashion design)
 - What is stopping Student A from making this move? (Making a big change is scary.)
 - What advice does Student B give Student A? Why? (Go for it. Life is short.)
 - Do you agree or disagree with the statement that big changes are scary? Explain your unswer.
- Have students read and listen again. Call their attention to the conversation strategies highlighted in the model.

Language note: The phrasal verb take up means enter into a profession. The idiom go for it means use all one's energy to achieve a specific purpose. Life is short is a saying that suggests that a person should not postpone doing things.

Rhythm and intonation practice

Suggested 5 traching time: microte	Your actual teaching time:	
---------------------------------------	-------------------------------	--

- · Have students repeat chorally. Make sure they:
 - pause briefly after You know and True.
- use emphatic stress for <u>always</u> in *l'or always united* to ...
- ouse falling intonation for What's stopping you?

D	Grammar

Suggested	3-10	Your actual
teaching time:	restatives	anaching time:

- Write the first example sentence from the Grammar box on the board:
 - I love animals and the outdoors so I've decided to become a naturalist.

Ask:

Does the verb have decided express a past event? (yes) is this information connected to the present? (yes)

Point out that because the information is connected to the present, the present perfect is used in this sentence. Call on a volunteer to read the first bold rule in the Grammar box.

 Ask a volunteer to read the information in the Remember box. On the heard, write *l* encolled in an urt class yesterday.

Ask

- What is the specific post time in this sentence? (yesterday)
- If you wanted to use the present perfect to express a similar idea, how could you change the sentence? (I have enrolled in an art class.)
- Have students read the second bold rule and the examples to themselves. List the adverbs and expressions on the board. Then invite volunteers to suggest additional example sentences using the present perfect. Write these on the board. Ask students whether all the sentences convey information that has relevance to the present. If any of the sentences refer to a specific time in the past, remind students to revise them using the simple past.
- Call on a volunteer to read the remaining bold rule and note and examples. Ask volunteers to think of sentences using just, recently, and lately to talk about events that have happened to them in the recent past.

• Inductive Grammar Charts

Option: [+10 minutes] Write these sentences on the board and have students identify and correct the ones that are incorrect. Have students explain the errors.

- 1. I have recently taken up photography (correct)
- Mark was not yet accepted to Harvard University. (incorrect: Mark has not yet been accepted ..., OR Mark has not been accepted ..., yet. OR Mark was not accepted ..., Yet is used with the present perfect.)
- 5 She put switched to advertising, (incorrect: She has just switched ... Just describes a past event that has occurred in recent time and is expressed using the present perfect.)
- Kally is a science whit so she's decided to study organic chemistry in college. (correct)
- In 1998 she has signed up for her first act class. (incorrect: In 1998 she signed up The simple pair is used to talk about specific times in the past.)

Integrated Practice

Supported	1.0	Your actual
teaching time:	policentes	seaching Unve

- Make sure students understand that they should use the expressions in the Vocabulary on page 4 to write questions about the ideas listed in the box.
- Have a volunteer read the example sentence and then ask for another example. (Possible answer: Have you already signed up for the new computer training?) Suggest that students use the adverbs and expressions listed in the Grammar box as well.
- If necessary, explain that personal growth refers to things a person may do or study to improve himself or herself. Circulate as pairs work and assist as needed.
- Bring the class together and have students share questions.

NOW YOU CAN

Suggisted	10-15	Your actual
		truching time:

Notepadding

- Refer students to the conversation on page 4 to review explaining life choices and plans for the future. Tell them to review as well the Vocabulary on page 4 of expressions to describe life choices and plans.
- Create a conversation about future plans with a more confident student. Play the role of Student A and include an expression from the Vocabulary to describe your plan. For example, I've always wanted to sign up for a tap dencing class. It is not necessary to have a complete conversation but only to get the activity going.

Use the Conversation Strategies

- After pairs have explained their future plans to each other, ask volunteers to present their conversations to the class. After each presentation, ask Does anyone have similar plans for the future?
- Reinforce the use of the convensation strategies; for example, make sure students really sound enthusiastic when they say That's great!

• Conversation Prompts

Option: [+5 minutes] Have students use questions from Exercise E to interview another student.

EXTRAS (aphaola)

- Grammar Booster
- Pronunclation Booster
- Workbook: Exercises 5-9
- + MySummitLab: Lesson 1

Grammar. The present perfect for past events related to the present

Although the present perfect expresses a past event or state, it is used to convey information that has relevance to the present.

I save animate and the outdoors, so I've decided to became a naturalist.

The following adverts and expressions are often used with the present perfect: ever, never, already, yef, so far, still (with the opprive), once, twice, (three) times

- Have you ever thought about a career in law?
- We've never comidered that pourse of action.
- Sho's already decided on a camer in business.
- I still haven't made up my minit about what I'll do after school.
- He's been rejected by medical school three times

The advorbs just, recently, and lately describe past events that have occurred in recent time.

- She's just been accepted to a top business achool.
- They we recently made plans to get married.
- Have you made any progress with your job search lately?

NOTE: The advorb lately is carely used in affirmative statements in the present perfect.

Integrated Practice. Using the present perfect and the Vocabulary in Exercise B, write questions you could ask someone about his or her life choices and plans.

IDEAS.

educational training coreer

personal growth manage and family

change of studies.

change of job or career

Answern will vary, but may include: Example: Have you decided on a career gel? 1. What jobs have you applied for in the fast year?

- 2. Have you signed up for any interesting courses recently?
- 3. Have you ever thought about switching to a different line of work / field of study?
- 4. Have you been accepted to any of the achools you wanted to attend?
- 5. Have you ever been rejected by a school you really wanted to attend?
- 6. Have you thought about getting married and starting a family?

NOW YOU CAN Explain your life choices and plans

 Image: Second second

REMEMBER

Use the simple past, not the prevent perfect, to talk about a specific time in the past.


She applied for the position at the Science institute last week.

NOT She has appled for the position at the Science Institute last week. languagedowpload.ir

GOAL


Describe someone's continuing activities

Grammar Snapshot. Read the article and notice the use of the present perfect continuous.



Scientist, historian, and adventures Dr. Robert Ballard has in his professional life participated in over 100 deep-sea missions and spent innumerable hours exploring deep ocean waters. His expeditions have led to the discovery of a wide variety of shipwrecks ranging from ancient Boman ships to the Trimmic; the latter has rested at a depth of 4,000 meters in the icy North Atlantia since hitting an iceberg and sinking in 1912.

Dr. Baillard, who has been searching for shipwrecks for over 30 years, has said that "there's prohably more bistory preserved underwater than in all the museums in the world combined." However, he has rejected the pleas of those who would like him to remove artifacts from shipwrecks so others can study them. His respect for the people who perished has caused Ballard to take a stand against disturbing the wrecks, which he has come to see as monuments to the dead. So that we may observe these monuments, Ballard has designed a high-tech robot equipped with cameras to photograph their interiors. The 1985 discovery of the Rinne made Ballard an instant celebrity and has generated thousands of letters from students of all ages. Ballard has been involved in educational projects since then and has been giving speeches, writting books, and working on educational TV programs shown widely across the world.



Express ans Support an Opinion. Do you agree with Dr. Ballard's conviction that artifacts should not be removed from shipwrecks? Explain your reasons.

Grammar. The present perfect and the present perfect continuous for unfinished or continuing actions

Use either the present perfect or the present perfect continuous to describe unlimished or continuing actions. Choose the present perfect continuous instead of the present perfect to suggest that the action may continue. Note that this is not a sharp distinction or rule.

Ballard kas searched for shipwricks for many years. (The speaker is not necessarily suggesting that Ballard will continue to search.)

He has been searching for shipwrecks for many years. (The speaker may be suggesting that Ballard will continue to hearch.)

ES Corpus Notes: A common learner error is using the vertils be and know in the present

BE CAREFULI Certain stative (non-action) verbs are not used in the present perfect continuous: be, believe, hate, have (for possession), know, like, love, own, seem, understand. I've known about his research for many years.

NOT I've been knowing about his research for many years.

REMEMBER

The present perfect is also used for finished actions.

> GRAMMAR BOOSTER + 0 • Statisk setbs non-action and action meanings

perfect continuous. For example, I have been being a member of this club eince 1980.

🚺 🖓 Grammar Snapshot

anguagedownload.ir

Suggested	5-16	Tour actual	
teaching Sitter	minutes	teaching time:	

- To introduce the topic, ask students what they know about the Titanic.
- Call on a volunteer to read the title of the article. Then ask another student to read the photo caption.
- Have students read and listen to the article.
- · To check comprehension, ask:
 - What is Dr. Ballard's profession? (scientist, historian, and adventurer)
 - Where and when did Dr. Ballard find the Titanic? (in the North Atlantic, at a depth of 4,000 meters, in 1985)
 - Why did the Titanic sink? (It hit an iceberg.)
 - Does Dr. Halland remove artifacts from shiptorecks so that others can study them? (no)
 - Why is Dr. Ballard against disturbing the unecke? (He respects the people who died. He considers the wrecks monuments to the dead.)
 - How does Dr. Ballard show the world the shipweeks? (He uses a high-tech robot equipped with cameras.)
- Ask a student to read the sentences that include the present perfect continuous. Ask:
 - Did Dr. Ballard perform these activities in the past? (yes)
 - to he still performing these activities in the present? (yes)
- Have students read and listen to the article again.

Language note: The latter refers to the second of two items mentioned; here, the reference is to the *Titanic*. The former refers to the first of two items; here, the reference is to ancient Roman ships. Tell students that 4,000 meters can also be expressed as 13,123 feet. An artifact is an object that was made and used a long time ago.

Option: Interested students may want to use the Internet to find out more about the *Titumic*. They may also want to see the 1997 U.S.- made film about the 1912 collision.

Challenger [+5-10 minutes] Have students use the Internet to find photos taken by Dr. Ballard's high-tech robot. Tell students to share the addresses of the websites with the class.

Express and Support an Opinion

Supported	5.	Your actual
Itaching time:	minutes	Indefining Station

 To prepare, ask students to make two short lists of reasons why removing the artifacts is (a) a good idea and (b) a bad idea.

Grammar

Suggrated	10	Your actual.
eaching ture:	menules	Imaching time

- Ask a student to read aloud the bold rule and the two example sentences in the Grammar box.
- On the board, write part of the last sentence from the article: Ballord has been giving speeches, writing books, and warking on aducational TV programs shown widely across the world. Make sure students understand that the complete verbs are has been uniting and has been working.
- Ask a student to change the present perfect continuous to the present perfect. Write this sentence on the board as well: Bollord his given speaches. (hos) written books and (has) worked on educational TV programs shown widely across the world.
- Point out the subtle difference between the two sentences: the use of the present perfect continuous suggests that Dr. Ballard will continue giving speeches, writing books, and working on TV programs. The use of the present perfect does not necessarily suggest that Ballard will continue these activities.
- Call on a volunteer to read the information in the Be Careful! box. Remind students that stative verbs are also known as non-action verbs.
- Ask a student to read the information in the Remember box. Then have students find examples in the Grammar Snapshot article of the present perfect used for finished actions. (has ... participated, [has] spent; have led; has rested; has said; has rejected; has caused; has come; has designed; has generated; has been involved)

(Additional Inductive Grammar Charts

Project: Flave students research Dr. Robert Ballard on the Internet. Tell them to use the present perfect and the present perfect continuous to write down six additional facts about Dr. Ballard and his work. Bring the class together and have students combine their information in a abort article.

Grammar Practice

luggested	10-15	Your actual	
lase hirry time	minutes	laterhing tarve:	

- Have students read the names of the people mentioned in the exercise. Ask Which names do jatu recognize? (Students should recognize Sylvia Earle, who has already been mentioned in this unit.) Invite students to share any information they might know about the people.
- Before students do the exercise, have them scan the text and circle the stative verbs. (1. be, 2. understand, 3. have, 5. believe, 6. know, 7. believe) Remind students that these verbs should not be used in the present perfect continuous. Refer students to the Be Carefulf box in the Grammar box on page 6 for examples of stative verbs. Also remind students that the present perfect is used for finished actions at an unspecified time in the past.
- After students complete the exercise, have them check answers with a partner. Then bring the class together and answer any questions. If students used the present perfect for continuing or unfinished actions, point out that this is correct but that the directions ask for the present perfect continuous.

Option: [+5-10 minutes] Have pairs write biographical notes on another person who has had an impact on the world. Have them use the present perfect continuous and the present perfect. Remind them not to use the present perfect continuous with stative verbs. Have students share their notes with the class.

Answers for Exercise D

- fee been alogying (unfinished aution). Nas been (stative veib), has been dailigning (unfinished bolion).
- rass understood tatalike verb), has been teaching (unlinished action)
- has had (stative verb), have been educating (unlimited action)
- has been helping tunifelahed action), Net bold (tinished action)
- has been nepotiating (unlinished action), has belaved intotive verb)
- has known (stative varb), has made (initialweit action), helie contributed (finished action), has been working (unitialetest action)
- has balleved (Mative verb), has been canaling (unleished action)
- has been participating (unfinished action), have accronned (finished action)

NOW YOU CAN

Suggested.	15-20	Yourcastual
metiog time	minutes	teaching-time:

Frame Your Ideas

- Call on a volunteer to read the example for Strongest-held billef about life.
- Circulate as students complete the questionnaire. Assist as needed.

💷 Use the Grammar

- In preparation for the project, have students make notes about the information they learn about their partner.
- Ask several students the question in the speech balloon. Listen for the correct verb forms. For example, Yes, I have, I went to London last spring.
- Circulate as students ask each other questions. Make sure they use correct verb forms in both the questions and answers.

C Project

- Have students review their notes about their partner. If they are missing any information, have them ask their partner.
- Remind students to use the correct verb forms in their biographies. Review that they should use the present perfect when talking about past events that connect to the present. However, when talking about past events with a specific past time reference, they should use the simple past.

EXTRAS (optional)

- Grammar Booster
- Workbook: Exercises 10–13
- MySummitLab: Lesson 2



Frame Your Ideas. Complete the questionnaire about your life, achievements, and beliefs.

. Brengen dell della abent ide f dellere, if geople communicated deller, the morid would be a deller place.

Hame Address Haar lang have you lived there? Where did you live beloce? How long have you been studying English? What else have you studied? Harital status If married, when were you married? Travel history Awards or prime Stungent-held, belief about life

When did you develop that belief?

Use the Grammar. Get to know your partner. Use the questionnaire as a guide to ask questions. Use the present perfect and the present perfect continuous correctly.

"Have you traveled outside of the country anytime in the last year?"

Project. Write a one-page biography of your partner, using the information you learned about him or her in Exercise B. Either make a scrapbook of all your classmates or post the biographies on a bulletin board. Include pictures if you can. Share your dreams and goals in life

- Reading Warm-up, Have you ever heard of Jane Goodall? What do you know about her work?
- Reading. Read the biography of Jane Goodall. What factors in her early life contributed to her interest in Africa?

BIOGRAPHIES

GOAL

Born in London on April 3, 1934, world-renowned primatologist Jane Geodall got an early start on animal study, spending much of her childhood observing unimals that leved right in the backyard of hir house. Laser, Kipling's Joogle Book and the Tarzan stories fuscinated her so well, and those, coupled with her love for animals, led her to plan a life in the African jungle. When she finally wentured into Africa at the age of 23, Goodall was fulfilling her childhood dream.

Goodall worked as a secretary for a year in Keoya antil, having learned that anthropologist Louis Leakey was doing research in Zaire, she made a trip to meet him. Leakey had been searching for someose to carry out a field mudy on chimparateet at the Gombe National Reserve in Tanzania and decided Goodali would be ideal for the project because har lack of formal maining would prevent prior knowledge from interfering with her observations and conductors. Leakey told her the research might take sen years, the thought it might take just three. They were both mistaken. Goodall has been researching chimps at Gombe for over 40 years now.

Progress in the first months at Gombe was slow and discouraging, as the chimps would not let Goodall approach. Complicating mattern, Goodall spent weeks in bed, uck with malana. But one day Goodall observed a chimp in the camp looking at a banana on the table inside a sent. This was Goodall's first chance to get close to a chimp, and from that day on, bananas were always kept nearby for

> On your Activelisok disc: Reading Glossery and Estra Reading Comprehension Questions

any curious visitors. Patience enabled Goodall to win the chimps' trutt and gradually make friends with them.

In a lifetime of study, Goodall has discovered many interesting and formerly unknown similarities between chimps and humany. Among those discovering, chimps are not berbivorous—they also car meat, just like humans, chimps make and use tools, they adopt orphan infants, they know and use medicinal plants (by chewing).



Today Goodall divides her time between traveling and lecturing about her findings at Gombe and tunning the Gombe Stream Research Center, where the has been the director since 1967. She has also established a home for injured or orphianed chimps and created a program for schoolchildren to fearm about wild animals and conservation of the environment.

Information source: Jime Goodall, by Adrian G. Weiss

Confirm Content. Complete the chart, based on information in the biography.

Difficulties at Gombe	Discoveries at Gombe	Other achievements
The chimps would not let Goodall approach. Goodall spont weeks in bod, sick with malama. Progress was skie and Goodall was discouraged.	and use medicinal plants.	Goodali Isavela and loctures about her findings at Gombe. She runs the Gombe Stream Research Conter Goodali established a home for injured or orphaned chimps. She clasted a program, for schoolchildren to earn about wild animals and conservation.

Express and Support an Opinion. With a partner, create a description of Jane Goodall's personality. Use information from the text to support your description.

Reading Warm-up

5uggested		Yexar actual
teaching time:	eminated.	Maching time:

- After pairs discuss the questions, bring the class together. Have students share what they know about Goodall's work. Students should remember from page 2 that she is a primatologist and ethologist. From the photo, they can infer that she works with chimpanzees.
- Ask What kinds of malifies do you think a person needs to be a primatologist? (Possible answers: function with and love of animals, desire to learn about them, patience)

E G Reading

Suggesteil	10-15	Your actual	
teachivit Dinic:	(nonutes	traching Erner	

- Display a map of Africa and have students locate Kenya, the Democratic Republic of the Congo (formerly Zaire), and Tanzania. Ask students to share anything they know about these countries.
- Before students read, have them look at the photo. Ask What is Goodall doing? (observing chimps) Then have students predict the content of the reading. Ask Do you think working with chimpanzees was a lifetong draim for Goodall?
- Have students read and listen to the article and then answer the Reading question.
- Ask What contributed to Goodall's interest in animala? (As a child, she spent a lot of time observing animals in her backyard. The Jungle Book and the Turzan stories fascinated her.)
- · To check comprehension, ask:
 - How old toos Jane Goodall when she first went to Africa? (twenty-three)
 - What was her first job in Africa? (secretary) After meeting Louis Leakey, what did Goodall start working on? (a field study on chimpanzees)
 - How long has Goodall been researching chimps? (over 40 years)
 - Why do you think this project is taking so long? (Possible answer: There is always something new to learn.)
 - How did Goodull get a closer look at chimpanzees? (She used barranas to win their trust.)
 - What does Goodall da tuday? (She lectures about her findings at Gombe and runs the Gombe Stream Research Center.)
- Have students read the article again.

Culture note: The Jungle Book (1894) is a children's book by English writer Rudyard Kipling. It tells the story of Mowgli, a human child who is raised by wolves. The first of twenty-four Tarzan stories written by American author Edgar Rice Burroughs appeared in 1914. They relate the adventures of Tarzan, a boy who is adopted by a band of apes in Africa. Kenya and Tanzania are located in eastern Africa on the Indian Ocean. Zaine, currently known as the Democratic Republic of the Congo, is located in central Africa. Gombe, short for the Gombe National Reserve, is located in Tanzania and is the site of Goodall's chimpanzee research. Louis Leakey was an English / Kenyan archaeologist and anthropologist known for his studies on human origins.

Confirm Content

Suggisted	5	Your actual
kaching time	attivituites.	bruching time:

- Copy the headings from the chart on the board: Difficulties of Gomba. Discoveries at Gamba, Other ackenements. Have students volunteer information they remember from the biography. Write the information on the board.
- Then have students look at the biography again and write any additional information in their books.
- After students have completed the activity, have them compare answers with a partner.
- Have students compare the list of difficulties with the lists of discoveries and achievements. Ask Do you think the difficulties have been south it? Would you like to have Jane Goodall's job? Why? Why not?

Express and Support an Opinion

Suggested	3	Your actual	
reaching time	minutes	teacibing time:	
			_

- To prepare, ask students to underline any words, phrases, or sentences in the Reading that describe or provide clues to Goodall's personality.
- Have students discuss what they found in the Reading and make a list of her key personality traits.
- Invite pairs to present their findings to the class. Ask other students to add their ideas.

· Reading Strategies

- Reading Speed Calculator
- Extra Reading Comprehension Questions
- Reading Glossarles

🔄 🖓 Vocabulary

Supported	3	Your actual
eaching time:	eteintathete	treachied time

- Have students skim the Vocabulary and note the phrases they are loss familiar with.
- After students listen and practice, ask volunteers to read the first two example sentences, substituting the alternative phrase. (Living in the jungles of Africa had been her lifelong dram. She finally realized her dram...)
- Have pairs create additional sentences about Goodall, using the phrases they are less familiar with. Circulate and assist as needed.
- Then have students listen and practice again.

Vocabulary Practice

Suggested traching time:	5-10 minutes	Your actual teaching time:	
--------------------------	-----------------	-------------------------------	--

- Tell students to skim the paragraph. Point out that in some sentences an adjective is missing (1. childhood / lifelong; 4. short-term; 5. long-term), while in others a verb is missing (2. fulfilled / realized; 3. set; 6. achieve / reach; 7. took). Make sure students understand that they may need to change verb forms in some items.
- After students complete the paragraph, have them check answers with a partner. Then go over aniwers as a class, making sure students read both possible expressions when appropriate.

Option: [+5 minutes] Ask How old uses Jane Goodall when she fulfilled her childhood dream? (twenty-three) Do you think it is unusual to fulfill a lifelong dream so early in life? Has anyone already fulfilled a lifelong dream?

NOW YOU CAN

Suggested	10-15	. Your actual
saching time:	immutes	Heaching area

• Discourse Strategies

Frame Your Ideas

- Have students look at the pictures of the family, the hammock, and the engineers. Ask Do you see yourself in these pictures? Is one of your dreams to have a family? Is one of your long-term goals to become an engineer? Does your lifelong dream include retiring to a tropical paradise?
- On the board, write shert term goal long term goal lifelang dream Provide an example of each from your own life and share one or more steps you have taken to achieve your goals and dreams.
- As students complete the chart, circulate and assist as needed.

D Pair Work

- In preparation for Exercise C, have students take notes as their partner shares information about goals and dreams.
- Tell students to share any difficulties they have had in achieving their goals and dreams.

C Presentation

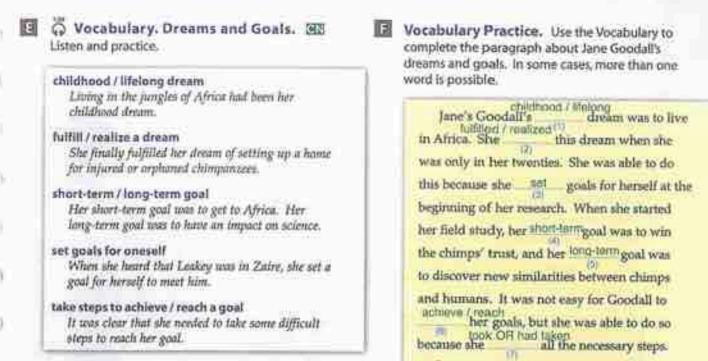
- After each student presents, invite the class to ask questions. Students may want to ask for specific dates, difficulties involved in realizing a dream, changes in long-term goals, or current dreams and goals.
- Finally, ask each student to share his or her greatest achievement to date.

• Vocabulary-Building Strategies

Option: [+5-10 minutes] Have students write their partner an informal letter giving advice on things the partner can do to help achieve fus or her dreams.

EXTRAS (ontional)

Workbook: Exercises 14–16
 MySummitLab: Lesson 3



EE Corpus Notes: In expressing wishes for the future, dream of occurs more frequently than dream about.

NOW YOU CAN) Share your dreams and goals in life

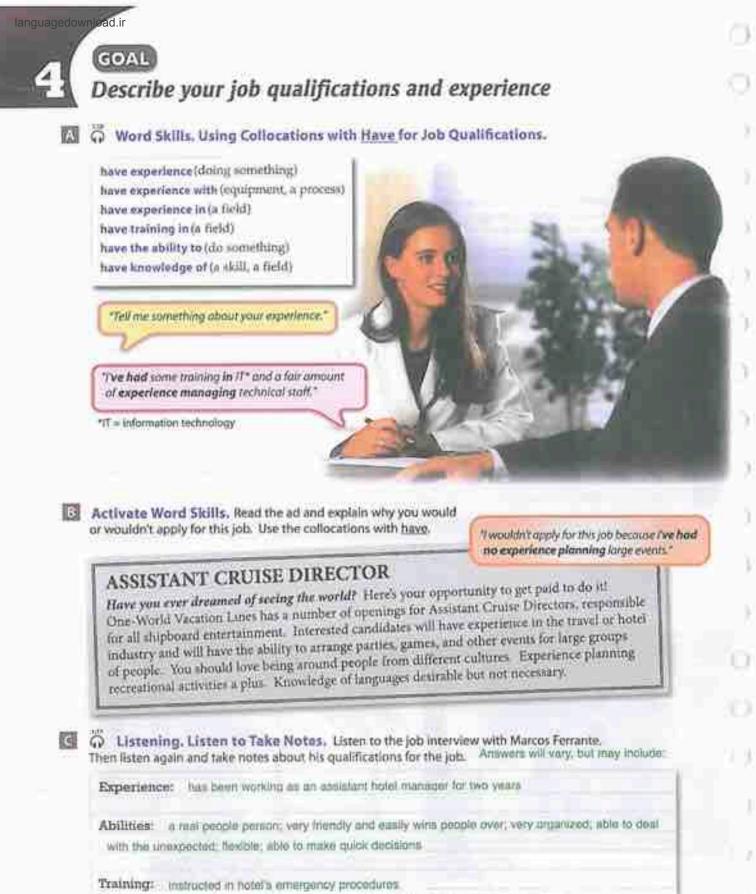
Frame Your Ideas. Complete the chart with your own goals. Use the pictures for ideas.

	Goal or dream	Steps taken to achieve it.
a short-term goal.		
a long-term goal		
a lifelong dream		



Pair Work. Share the information in your chart with a partner.

Presentation. Tell the class about your partner's dreams and goals. Your classmates ask questions to find out more.



Goals: to get experience working on a cruise ship and to start his own travel agency

Express and Support an Opinion. Do you think Ferrante is a good candidate for the job? Why or why not? Listen again if necessary for details to support your opinion.

C 😡 Listening

Suggested	10-15	Vour actual
tirachting time:	attiltesubles.	teaching time:

 To introduce the topic, tell students to recall a job interview they've had. If necessary, have students think about an interview they've had to gain admission to a school or course. Ask: What kinds of questions did the interviewer ask? What was the result of the interview?

Have students listen to the job interview and then scan the headings in the exercise (Experience, Abilities, Training, Goals). Then have students listen again and complete the activity. Pause the audio as needed to allow students enough time to write their responses.

 If necessary, have students listen again before comparing notes with a partner.

AUDIOSCRIPT

For audioscript, see page ASL

(ASUMITION) + Listening Strategies

Express and Support an Opinion

Singgested inter-	minutes	Your actual itsuching time	
-------------------	---------	-------------------------------	--

- Refer students to the list of job qualifications written on the board in Exercise B, or have the class review the ad in Exercise B.
- Tell students to compare the job qualifications with the applicant's qualifications that they noted in Exercise C. Have students discuss why they think Marcos Ferrante is or isn't a good candidate for the job.

 On the board, write additional discussion questions: Do you think Ferranta gave good answers to the interviewer's question? Did he sound confident? Do you think ferrante's interview was successful?

If you ware the interviewer would you hire him?

Challenger [+10 minutes] Have pairs write a letter from the interviewer to Ferrante, either offering him the job or turning him down. Tell students to refer to details in the interview to explain the neason for Ferrante's acceptance or rejection. If necessary, allow students to listen to the interview again.

Word Skills

anguagedownload.ir

Suggested	3	Your artisis	
teaching time:	minutes	Naching sime	

- Have students listen and practice. Then ask two volunteers to read the Interviewer's question and the applicant's response. Ask for other responses based on the students' own experience. Encourage students to use the collocations to talk about their job qualifications.
- Tell students that the prepositions are an important and inseparable part of these collocations. Remind them to learn the prepositions together with the phrases.
- Then have students listen and practice again.

Language note: If students are unfamiliar with the term collocation, explain that it refers to the use of certain words together. For example, we say a tall building, not a high building.

• Vocabulary Building Strategies

Option: [+5-10 minutes] Have pairs role-play an interviewer and an applicant in a job interview. Have them ask and answer questions about the applicant's qualifications, using the collocations in Exorcise A. Ask pairs to present their role plays to the class.

Activate Word Skills

Soggented	5+10	Your actual	
teaching time	ettietti.lietti	leaching time:	

- Read the question in the first line of the ad. Ask for a above of hands to answer the question. Then have a volunteer read the rest of the paragraph.
- Aak What are the qualifications for this job? As students state the qualifications, write them on the board, (have experience in the travel or hotel industry; have the ability to arrange parties ..., love being around people from different cultured have experience planning recreational activities; have knowledge of languages) Underline the verb have and circle the preposition in each collocation. Leave the qualifications on the board for use with Exercise D.
- Ask several students if they would apply for this job and to explain why or why not. Encourage students to use the collocations in Exercise A.

Dimen	Conductors	
nuam	Conclusions	

Suggested	10-15	Your actual	
leadning time	minutes	teaching time:	

. To introduce the topic, ask:

- Have you ever services a resume? What job were you applying for?
- Dif you Include a goat? What other information did you include? What ontegories—such as Goal, Experience, Special Training—did you use?
- Have students read the two resumes and then review the job qualifications in the ad in Exercise R. Tell pairs to compare each person's qualifications with the job qualifications.
- As students discuss which candidate is better qualified, encourage them to use the collocations in Exercise A.
- Bring the class together and have students explain their choice of candidate. Ask Does the condidate you chose lack any qualifications? (Possible answer: Yes, Alice Shanker lacks knowledge of languages.) Then ask Do you think Shmker can still get the job? (Yes, because knowledge of languages is desirable but not necessary.)

Culture note: The Czech Republic is a small country in Europe bordering Poland, Germany, Austria, and Slovakia. Praisi is the Czech name for Prague, the capital of the country. If necessary, have students locate the Czech Republic on a map.

NOW YOU CAN

Soggistics 70 Year actual teaching time: minutes looching time:
--

Notepadding

- On the board, write d-som job. Ask What does this
 repression mam? (an ideal job, a job one would very
 much like to have) Does anyone have a dream job? What
 is it?
- Ask a volunteer to read the headings on the notepad. Tell students to write the name of their dream job after Position.
- · Have students complete the details on the notepad.

Discussion

- Ask a volunteer to read Ways to become qualified in the box. Remind students that the prepositions are important and inseparable parts of these collocations.
- Then have a student read about the advice in the three speech balloons. Ask What is such person's drawn. (ob7 (journalist, nurse, website designer)
- Circulate as groups discuss dream jobs and give advice on how to become qualified for these jobs.
 Encourage students to use the collocations in the box to give advice.
- Bring the class together and invite students to share their dream jobs. Make a list of dream jobs on the board. See whether any students have the same dream job. Take a poll and ask How many of you think you will get your dream job sameday?

Option: [+5-10 minutes] Have students write down their dream jobs and the things they need to do to become qualified for these jobs. If some students already have their dream job, have them outline the steps they took to become qualified for the job. Ask volunteers to share their information with the class.

EXTRAS (optional)

- Workbook: Exercises 17-18
- MySummitLab: Lesson 4

3

>

ì

Draw Conclusions. Look at the resumes of the two candidates for the assistant cruise director job. With a partner, discuss their qualifications. Which candidate is better qualified for the job? Use the collocations with have.

	Nan Urben Václavské nám. 32 11 525, Ptata 1 Czech Sepublic		
Goat:	Semiling a position in the travel business in which I can use my knowledge of impurges and ability to motivate popple.		
Experience: Sept 08-presen	 East Euro Animes (Prague, Czech Republic): Customer Service Representative Handle customer inquities about fight activulates. Book flights and assist customers with other travel amangements. 	cultures and gain	Alice Shanker 28 Lancer Street Winter Park, FL 32793 USA y ability to work with people from different experience in the tourism industry.
June-Aug 08:	Camp Felendship (Quobec, Canada): Assistant Director of international summer camp for Seeks. Diganized daily activities and weekly trips.	EXPERIENCE: (Feb 07-present)	Resort, Miami Beach, Florida. Check in hotel guests and assist them
Languages:	Ruent in Czech, English, German; some Spanish	the second second	during their stay.
Special Training:	and Japanese.	(Jan 65-Jan 07)	Executive Assistant, International Print Associates, Miami, Florida. Organized conferences, sales meetings, and customer events worldwide. Helped solve customers' problems.

NOW YOU GAN Describe your job qualifications and experience

Notepadding. On your notepad, write notes to describe the details of your "dream job."

Position: Type of employer:		Ways to become qualified get (soma) experience (doing something) get training in (something) learn how to (do something) get a degree / certificate in (something)
Responsibilities: Qualifications you might need: Qualifications you already have: Desired salary:		get certified in (somsifting)
Other:		
Discussion. Take turns describing your other by suggesting steps you can take to		
You may want to get some experience writing articles for your school newspaper.*	"It seems like you might need to get a certificate in nursing first."	"Tid suggest you let them know you have the ability to build websites."

Writing: Write a biography

Common Sentence Errors: Review and Extension Sentence Fragments

A dependent clause is not a complete sentence-it is a sentence frogment. To make a fragment a complete sentence attach it to an independent clause. Use a comma if the dependent clause comes first,

Although Isabel-Carter has painted many portraits

Although Carter has painted a lot of portraits, she hasn't sold any yet. Anoners will vary, but may include:

1. painter who Who paints a lot of portraits.

Carter is an artist who paints a lot of portraits. 2. young, but she

- 3. portraits because
- 4: world, and they
- 5. support, she

Joining two independent clauses with neither a conjunction nor punctuation is a run-on sentence.

Carter is a very talented artist she has won many awards.

Joining two independent clauses with a comma but no conjunction is a type of run-on sentence called a commo splice.

Carter is a very talented artist, also has won many awards.

To correct run-on sentences:

Run-on Sentences

- Add a coordinating conjunction. (A comma is optional.) Carter is a very talented artist and she has won many awards.
- Separate the clauses into two sentences. Use a transition word if possible. Carter is a very talented artist. In fact, she has wen many awards. Add a subordinating conjunction.
- Since Carter is a very talented artist, she has won many awards.
- Use a semicolon. (However, it is a good idea to avoid overusing semicolons.) Carter is a very talented artist; she has won many awards.

ERROR CORRECTION

Find and correct the errors.

An Artist in Our Community

Isabel Cartor is a talented portrait painter. Who is much admired in our community. She is quite young she has already achieved a great deal. Her portraits, which have been exhibited in local galleries and art shows, use hold strokes of color to express character and mood. Everyone in our community is familiar with Ms. Carter's portraits. Because many of them depict people we all know. Her vision and technique make you see a person you thought you know in a completely different way, which is quite remarkable. Ms. Carter has painted many beautiful portraits of people whom she has encountered around the world, they are as fascinating to us as the portraits of people we know. If she can get financial support. She will study painting in Italy next year.

> Coordinating Conhippitions lor and nD. bill yet Óľ. HOC

Subordinating Conjunctions becilitim atthough even though

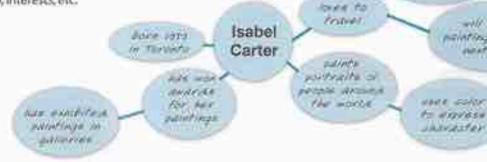
will stray

mainting in stall

mant synate

١

Prewriting, Clustering Ideas, Look at the idea cluster. On a separate sheet of ADD Pridewidyk paper, create your own idea cluster about a living person you admire. Write ideas in all wound circles and expand each new idea. Include jobs, achievements, hobbles, the world places traveled to, interests, etc.



Writing. On a separate sheet of paper, write a biography of the person you chose, using your ideas.

Self-Check.

Did you write any sentence fragments? If so, correct them.

Did you write any run-on sentences or comma splices? If so, correct them.

Writing

Suggested	-25-30	Your actual	
washing time:	minutes	seaching time:	

Common Sentence Errors

- On the board, write santance fragment. Invite students to define what it means.
- Tell students to read the section on sentence fragments. Remind students that an independent clause has a subject and a verb, and it expresses a complete idea.
- Ask students to define dependent clause. (It has a subject and a verb, but it does not express a complete idea.)
- Ask students to explain when you have to use a comma. (when you combine an independent clause and a dependent clause, if the dependent clause comes first)
- Now write on the board runner sentence. Invite students to define what it means. (two independent clauses joined without a conjunction or punctuation)
- Tell students to read the section on nun-on sentences. Ask What is a comma splice? (It's a run-on sentence with two independent clauses combined with only a comma.)
- · Write three sentence errors on the board:
 - Carter loves to travel she will study pointing in Italy next year.
 - Because Carter points partraits of people around the world
 - Garter was been in 1979, she grew up in Torontii, she loves to paint.
- Ask students to correct and rewrite each sentence two different ways. Encourage them to use the conjunctions in the boxes or their own ides. Invito students to share their corrections.
- Point out that a semicolon should not be substituted for but, or, nor, for, or so when joining independent clauses.

Language note: A hiography is a written history of a person's life. Bio- comes from the Greek word that means life, and -graphy comes from the Greek verb to write. An autobiography is a written history of a person's life that is written by the person. The prefix auto- comes from the Greek word for self.

• Extra Writing Skills Practice

Error Correction

- Ask students to read the paragraph titled "An Artist in Our Community" and complete the Error Correction activity.
- Have students compare error corrections with a partner. Ask them to explain their corrections. Bring the class together and go over any difficulties.

A Prewriting

- Have students read and study the idea cluster independently. Bring the class together and have students tell who they will write about.
- Remind students that an idea cluster doesn't have to be perfectly written. It is a tool to help generate ideas rather than a finished piece of writing.
- To help students get started, brainstorm possible ideas to include in their idea cluster. Create an idea cluster on the board by writing in students' ideas. (Possible answers: jobs, achievements, hobbies, places traveled to, interests, future plans, strengths, birth date) Note: A blank idea cluster appears on ActiveTeach.
- As students create their idea clusters, circulate and assist as needed.

6 Writing

- Tell students to look at their own idea cluster from Exercise A Prewriting and then the biography of Isabel Carter in the Error Correction exercise to see how the ideas were used in the writing.
- As students begin to write their biographies, tell them they can omit any ideas from their cluster or add any details they forgot.

Self-Check

- After students complete the Self-Check, have them correct any sentence fragments or incorrect verb forms.
- Then have students exchange biographies or read them to the class.

Antonia in Graphic Organizers

Review

🖸 🖓 Listening

the local data in the local da			
Suggested	10	Your actual	
teaching time:	minutes	teaching time:	

- Have students listen to all four conversations first and then look over the chart.
- Have students listen again to the first conversation and answer the questions for that conversation. Continue with the remaining conversations and questions.
- After students complete the chart, have them compare answers with a partner.
- Then have students listen again. Stop after each conversation and have students identify the line that reveals whether the speaker is confident or not. (Conversation 1: I don't think I'll ever really he able to outdo them. [not confident] Conversation 2: I'm starting to feel like maybe it's time to just give up. I'm really not sure I'll ever have a house of my own. [not confident] Conversation 3: I've already applied for a loan. [confident] Conversation 4: You're probably right. [confident]] In Conversation 4: You're probably right although at first the woman is not confident, she becomes confident after talking about her qualifications.
- Ask students if they answered most questions correctly. Replay conversations as needed.

Challenge: [+5–10 minutes] Using the conversations in the Listening Comprehension as models, have pairs create their own conversation about a lifelong dream. Tell students to decide if they are confident or not about achieving their dream. Invite pairs to present their conversations to the class. Ask the class to determine whether the speaker is confident or not. Have the class identify the line in the conversation that revealed the level of confidence.

AUDIOSCRIPT

For audioscript, see page AS2.

Complete the sentences ...

Suggested	3-10	Your actual
Heaching Mittel	antimiztria	Herecturing Similar

- Have students read the sentences first before filling in the prepositions.
- If students have difficulty completing the sentences, refer them to the Vocabulary on page 4 and the Word Skills on page 10.
- Have students compare answers with a partner. Go over any questions with the class.

Complete the biographical notes ...

5-10	Your acting	
minutes	teaching time:	
	5-10 minutes	and the second se

- Before students do the exercise, have them scan the text and circle the stative verbs. (1. believe; 2. be, have) If necessary, refer students to the Be careful! box on page 6 for examples of stative verbs. Remind students that these verbs cannot be used in the present perfect continuous.
- If necessary, review that the present perfect is used for finished actions at an unspecified time in the past.
- After students complete the exercise, have pairs compare answers. Bring the class together and clarify any difficulties. If students used the present perfect for continuing or unfinished actions, point out that this is correct but that the directions ask for the present perfect continuous.
- Have three volunteers read the biographical notes aloud.

EXTRAS (ontional)

- Workbook: Page 12
- Complete Assessment Package
- · ActiveTeach:
 - Summit TV Video Program and Activity Worksheets Printable Audioscripts
 - "Can-Do" Self-Assessment Charts Workbook Answer Key
- MySummitLab;
 - Writing
 - Summit TV Video Program and Activity Worksheets. Achievement Test 1

5.0

Preview

ActiveBook: MultiMust

grammar - vocabulary - listening reading - speaking - pronunciation

O Listening. Laten to the conversations. Then read the

questions in the chart and listen again. Complete the chart after each conversation.

What is the speaker's dream or goal in life?	Is the speaker confident about achieving his / her dream or goal
F. Wanty the second stamp collection in the work!	□ (yet= 🗹 Ho
2 to have a house of his own	yes If no
2. Stand for each backets	C 1914 C 100
4 to be a flight attendant	🗹 yes 🗖 no

Complete the sentences with the correct prepositions from the box.

- She has always wanted to take _____^{up} the piano and has enrolled ______ a program that teaches the basics of music.
- 2. Anyone applying for a job in the newspaper business should have training in journalism.
- He has decided ______ a career as a chef and has been accepted ______ a world-renowned cooking school in France______
- Her experience OR with her an excellent candidate for the position at the UN.
- People who switch ____10_ a different line of work in mid-career must be prepared to start at the bottom.
- 6. The ability 10 solve problems is a valuable skill in all professions.
- 7. There is almost no field in which experience with OR in computers is not important.

Complete the biographical notes about people who have had an impact on the world. Use the present perfect continuous for unfinished actions, except with the stative verbs that are not used in the continuous. Use the present perfect for finished actions.

 Robert Ballard's achievements as a deep-sea explorer and inventor are impressive. He has published publish) over 50 scientific articles and has received (neceive) more than 30 awards.

He has designed (design) a robot that can enter sunken ships and photograph them. Ballard

has always believed always believe) that more history is preserved undersvater than in museums. has been documenting

- Frans Lanting (document) wildlife from the Amazon to Antarctica for more than two decades. His photographs (dazzle) people for just as long, and he <u>has been</u> (be) an inspiration for nature photographers and environmentalists all over the world. Lanting has had (have) a deep love of the natural world ever since he was a child.
- 3. Arundhati Roy has won (win) worldwide acclaim and literary prizes for her novel. The God of Small Things. Since its publication, however, she has been devoting devote) her energies to political writing on a number of global issues. For example, she has spoken(speak) at various events worldwide, such as at protests against nuclear weapons tests and against large hydroelectric dam projects.

far in of to up with Preview


Character counts

GOALS After Unit 2 you will be able to 1 Discuss the notion uses of yring 2 Express reprof and take responsibility 3 Discuss ways to help provide in orded 4 Table story with a "moral"

Topic Preview. Look at the proverts and try to explain what each one means. Do you know any similar proverbs in your own language? Can you translate those proverbs into English?









 Write injuries in sand, kindnesses in marble. (France)



 Because we focused on the snake, we nessed the scorpion. (Egypt) h





4. Tell the truth - and run. (Serbla)





 People who live in glass houses shouldn't throw stones. (Bermany)

Critical Thinking. With a partner, classify the proverbs according to their themes.

Themes	Proverb Number
Being honest	:4:
Being lazy	1
Criticiping others for faults we also have	5
Paying too much attention to one thing while neglecting another	35
Being minuful of the lasting effects of praise and criticism	- 2

Express Your Ideas. Which proverbs do you like best? Why?

C

Character counts

Topic Preview

Suggested	10	Voice actual
tracking time:	Intrutes	teaching time:

- On the board, write the word proverb. Ask What is a primerit? (a short popular saying that expresses a belief or a truth and often includes general advice)
- Focus on each proverb and illustration separately. Have volunteers read the proverbs and explain what's happening in the illustrations. Point out that the illustrations interpret the proverbs literally. The meanings, however, are figurative.
- Then discuss the Topic Preview questions as a class. Make sure atudents understand the meaning of each proverb. (Note that Exercise B focuses on the themes of the proverbs.) Write on the board any proverbs that students suggest.

Language note: A literal word or expression is its basic meaning. A figurative word or expression is used in a different way from its usual one.

Challenge: [+5-10 minutes] Divide the class into five groups and assign each one a proverb. Have students think up a situation in which it would be appropriate to say the proverb and then create a role play for the situation. Invite groups to present their role plays to the class and have students guess the proverb.

Critical Thinking

Suggested	5-10	Your actual	
teaching bioe	minutes	teaching time:	

- Call on a student to tead the themes. If necessary, explain that being mindful means being aware of something.
- After pairs classify the proverbs, bring the class together and go over the answers. If students disagree about the classifications, have them explain their masons.

 Point out that the image of sand in illustration 2 suggests impermanence, something that will be quickly forgotten. The image of marble suggests permanence, something that will be remembered for a long time. In proverb 4, note that it's important to be honest even if people disagree with you.

Option: [+5-10 minutes] Have students use the internet to look up an additional proverb, including its country of origin, for each theme. Advise students to choose proverbs they understand and will be able to explain. Encourage students to be creative in choosing search words. For example, search words for proverb 1 might be *lazy* and *proverb*. Invite volunteers to present their proverbs to the class and have students guess the themes.

Express Your Ideas

.5	Your actual
minutes	teaching time:
	animates

- Have groups discuss the questions.
- Then bring the class together and have students share their answers. Take a poll to determine the class favorite(s).

Option: [+5 minutes] Have students prepare a pie chart or a bar graph to show the results of the poll of class favorites.

🖸 🕢 Sound Bites

Suggested	10-	Your actual	
teaching time	minutes	teaching (imm	

- Before students read and listen, have them look at the photo. Ask:
 - Where are these people? (probably in an office). What is the max doing? (making a lot of photocopies)
 - What do you think the woman is saying? (Possible answer: Her hand gesture implies a question, so perhaps "What in the world are you doing?")
- After students read and listen to the conversation, ask comprehension questions;
 - What does Sandy winind Frank? (The procedures memo is due today.)
 - Why is Frank doing so much photocopying? (He's helping out his colleague, Chris.)
 - Why does Frank want to help Chris? (Chris helped him last week, and he feels it's his turn to be helpful.)
 - What advice does Sandy give Frank? (He shouldn't do so much work for Chris that he misses his own deadline.)
- Have students read and listen to the conversation again.
- Write the following proverb on the board: Dre good turn deserves another. Ask Which statement in the concernation has the same meaning as this proverb? (1 figure I over hum one.)

Language note: Have a hard time means have difficulty doing something.

Culture note: Xeros is the name of a company that manufactures photocopiers, printers, scanners, and other office machines. In the 1950s, Xerox was the first company to introduce a photocopier, and so the word new came to be used as a verb meaning to photocopy and as a noun meaning a photocopy. Xerox is still used with the same meaning today even though not all photocopiers are made by the Xerox company.

Option: [+5 minutes] Have students use the answers to the following questions as a basis for a class discussion. Have you ever been in a situation similar to Frank's in which someone asked you for help when you had a lat of work yourself? What did you do? When a colleague helps you at work, do you usually try to return the favor?

Paraphrase

Supposed	5-10	Your actual
maching time	minutes	teaching time:

- After students do the exercise in pairs, bring the class together and have students share their arswers. Write the different ways of saying the statements on the board.
- Have two volunteers read the conversation again, replacing the five selected statements with other ways of saying them

Option: [+5 minutes] Have pairs create short conversations using the idioms and expressions from the exercise. For example, A: I lost the file Mr. Peterson gave me. B: You're going to be in hot water!

Relate to Personal Experience

	the second s	
	Your achial	
mmony	teaching time	
	minuter	

- Have groups discuss the questions and give explanations.
- Then bring the class together and have students share their answers. Find out whether students find it difficult to say no in the same kinds of situations. Ask What makes it difficult to say no in certain situations?

STARTING POINT

Supported	5-10	Your actual
Tracting time	minutes	muching time:

- On the board, write favor. Ask: What is a favor? (a kindness or a service that a person performs for someone else) Do you often da favors for other people? Do people often ask you to do favors for them?
- Ask a volunteer to read the favors people ask for.
 Have students think of other favors. Write these on the board.

Pair Work

 After pairs discuss the questions, bring the class together and have students share answers. Take a poll to find out how many students consider themselves pushovers. Ask What is the difference between finding it difficult to say no and being a pushoes?

EXTRAS (optional)

- •Warkbook: Exercises 1-4
- MySummitLah: Preview

Corpus Notes: Some other frequent collocations with bind in the phrase be in a bind are a terrible bind and a malor bind

- 162 Sound Bites. Read and listen to a conversation between two colleagues about the difficulty of saying no.
- SANDY: Why are you doing all that xeroxing? Isn't that procedures memo due today?
- FRANK: Yeah but Chris is in a real bind, and he FRANK asked me to help him out. I quess I have a hard time saying no.

SANDY: You really are a pushover, you know. FRANK: But Chris beloed me out last week. I figure I owe him one.

SANDY: I suppose. But don't go overboard. If you don't get that memo in on time, you're going to be in hot water.

Paraphrase. Read the conversation again. Then say each of these statements another way, were will vary, but may include: "Chris is in a real bind." "Chris is in a smither attanton <u>s</u>.

- 2. "You really are a pushover." You are easy to muchoa." 3. "I figure I owe him one."

3. "I figure I owe him one."
3. "I figure I owe him one."
4. "Don't go overboard."
5. "You're going to be in hot water."
You're going to be in trouble.



Refate to Personal Experience. Do you ever find it difficult to say no? Discuss the situations in which you have this difficulty. Use at least two of the expressions from Exercise E in the discussion.

STARTING POINT

Pair Work. Tell your partner about some favors others have asked you to do. How easy is it for you to ask others for favors? Are you a pushover?

Some favors people ask for





G Grammar Snapshot. Read the article. Notice how adjective clauses are introduced.



languagedownload.ir

Lying is part of everyday life, says psychologist Bella DePaulo, who carried out a study in which 147 people were asked to keep a diary of the lies they told over the course of a week. Here is what their diaries revealed.

- These wasn't a day when the participants didn't tell at least one lie.
- Over the week they deceived about 30 percent of the people with whom they interacted.

The most common lies that people tell are those in which they pretend to like something to avoid hurting others or those in which they make up excures to get out of trouble. According to psychologist Leonard Sake, we live in a world where we are often inwarded for tying and punished for telling the truth. "If we admit we just oversiept, we're published much more than if we lie and say we were stack in traffic."

Professor Jerald Jellison of the University of Southern California did an experiment. He proved that the people whose professions require the most social contacty-for example, shop assistants, salespeople, politicians, and journalists-tell the most lies.

The muth is, we all tell lies. Occasionally, one of the participants in Dr. DePaulo's study would insist that he or she could be entirely truthful for three or four weeks. None of them ever succeeded.

Information source: www.psychologytuday.com

Relate to Personal Experience. Discuss and then make a list of times in your life when you

told a lie to avoid hurting someone else's feelings.







were punished after telling the truth.



Critical Thinking. With a partner, brainstorm one or more additional situations in which people are likely to lie. Explain why. Answers will vary but may include. People lie at job intentieves to make their background more impression. People lie to solid revealing an unconductable multi about themasters.

Express and Support an Opinion. Do you agree with Saxe's view that we live in a society in which we are often rewarded for lying and punished for telling the truth? Explain, using examples from real life if possible.

Grammar Snapshot

anguagedownload.ir

Suggested	5-10	Vour actual
taching time:	minutes -	Headling Unite

- To introduce the topic, ask Do you always left the truth? If no, ask In what situations don't you tell the truth?
- Have students read and listen to the article. Remind them to take note of the words in bold that inmoduce adjective clauses.
- Call on a volunteer to read the first adjective clause. (who carried out a study) With the class, identify the noun it modifies. (Bella DePaulo)
- Tell students to underline each adjective clause in the article and circle the noun it modifies. Co over the answers together. (in which 147 people were asked ... / a study; when the participants didn't tell at least one lie / a day; with whom they interacted / people; that people tell / lies; in which they pretend ... / those [lies]; in which they make up excuses ... / those [lies]; where we are often rewarded ... / a world; whose professions require / people]
- Point out the adjective clause that is not introduced by a relative pronoun. In line 3, the pronoun that has been left out; lies [that] they told.
- To check comprehension, ask:
 - What did the people in Bella DePaulo's study do? (They kept diaries of lies they told during one week.) What did the study recent? (The participants told at least one lie overy day; in a week, the participants told lies to about 30 percent of the people with
 - whom they interacted.) Which lies are most common? (pretending to like something to avoid hurting others and making up excuses to get out of trouble)
 - According to psychologist Leonard Saxe, are you likely to get in trouble for telling your boss you overslept? (yes)
 - According to Professor Jerald Jellison, in which professions do people lie most? (professions that require the most social contact, such as shop assistants, salespeople, politicians, and journalists)
- · Have students read the article again.

Project: Ask How many lies do you think you tell in one work? Have students replicate Bella DePaulo's study by keeping a diary of the lies they tell during one week. Do the students' diaries reveal the same findings as those in DePaulo's study?

Relate to Personal Experience

Suggested		Your actual
teachund time	ittilitiahatu	Unactivited to have
searching mate:	minuser	reactioned manage

- Ask Do you think it's OK to lie to avoid hurting someone's feelings? Is it OK to lie to make an excase? Why? Why vot?
- Have students look at the three illustrations and read the speech balloons.
- Ask Have you ever lied to a friend about your reaction to a new haircut or other physical change? Have you ever lied to your boos about why you'll be late for work? Have students respond with a show of hands.
- Then have pairs work together to complete the exercise.
- Bring the class together and have students share their examples for the first two situations. Have students note similarities. Students will use the examples for the third situation in Exercise D.

Critical Thinking

Suggested	3	Your actual
tearbing time:	minutes	teaching time:

- To prepare, ask the class to think of two situations in which people might feel they need to lie to someone.
- After pairs have brainstormed more ideas, ask them to share their list with the class.
- Encourage further discussion with each example; for example, Would you tell a lie in this situation too? Why or why not?

Express and Support an Opinion



- Have students discuss the question in groups, referring to the examples they listed in Exercises B and C.
- Then bring the class together and have groups report how many people agreed or disagreed with Saxe.
 Encourage students with opposing points of view to ask each other questions in order to better understand the other viewpoint.

Challenge: [+10 minutes] Have students write a short, essay summarizing their answer to the discussion question. Have them include the examples they noted during the group discussion. Collect the essays and give students feedback.

Ē	Grammar		
	Suggested	3.0	Your acts hearithmic has

- To introduce the topic, ask students to give some examples of words that introduce adjective clauses. If necessary, refer students to the bold words in the Grammar Snapshot on page 16. (who, in which, when, with whom, that, where, whose)
- On the board, create a two-column chart titled Phasle. Things Ask Which words introduce adjective charges about people? (who, whom, that) About things? (that, which) If students have difficulties, have a volunteer read the Remember box. Write the words in the appropriate columns. You may want to use the term relative pronoun to refer to these words that introduce adjective clauses: who, tohom, whose, that, and which. Where and when also introduce adjective clauses, but these words are relative adverbs, not pronouns.
- Write on the board the following sentences with adjective clauses about people:
 - DePindo is a psychologist who did a study about how often people lie.
 - The people who for whom or thet) DePoule studied were eshed to keep diaries

Point out that in sentence 1, who functions as the subject of the adjective clause. In sentence 2, who, whom, and that function as the object of the adjective clause.

- Call on a student to read the first bold point in the Grammar box and the three example sentences. Ask What nouns do the adjective clauses mulify? (people, world, time) Point out that in spoken English, where is sometimes used instead of when to introduce adjective clauses about time. On the board, write:
 - There are occasions when falling the truth may not be a good idea. OR
 - There are occasions where falling the truth may not be a good idea.
- Ask a volunteer to read the second bold point. Then call on students to read the pairs of formal and informal sentences. Remind students that the informal example sentence in each pair can be further reduced by omitting the relative pronoun. For example, The participants in the study deceived many of the people they interacted with. Have students reduce the other informal example sentences. (Money is a subject people are rarely honest about. The researcher we received the survey from is studying attitudes about lying. Most people save their biggest lies for the period they are closest to.)
- Have students note the different placements of the preposition in the sentences. Point out that when is less and less frequent in informal spoken English. When when occurs in informal speech, the preposition is usually at the end of the sentence. For example, The participants in the study decened many of the people when they interacted with.
- Have students read the 8e carefull note to themselves. Remind students that who is a subject and whom is an object.

factor I man - Inductive Grammar Charts

Grammar Practice

ine.

Suggested.	5	Your actual	
Suggested bling sime:	(minutes	baching time:	

- Have students look at the words in the box. Review the information in the Grammar box by asking the following questions:
 - Which words are used for people? (who, whom, that) For things? (that, which) For possession? (whote) For location? (where) For time? (when; where, in spoken English)
- Before students do the exercise, have them scan the sentences for clues that will help them decide if the adjective clause is about people, things, possession, location, or time. (1. place: location; 2. people; possession; 3. people with people; 4. people; people; 5. situations in: location; 6. times: time; 7. people to: people; people; people; 8. times: time; time; 9. action for: things; 10. people; possession)
- After students complete the exercise, have them compare answers with a partner. Circulate and assist as needed, and then go over answers as a class.

NOW YOU CAN

Suggemed:	10-15	Vour aiction
teaching time:	25740111	teoching firm:

Notepadding

- As a preview, call on volunteers to read the headings for the three categories. For each heading, ask:
 - What is the adjective clause? (in which we shouldn't tell lies, in which lying is the best solution, to whom I'd never lie)
 - What noun does the adjective clance modify? (situations, situations, people)
- Have students complete the exercise independently.
- Then bring the class together and have students compare their examples. Invite students to explain why they listed the specific situations and people.

🗊 Use the Grammar

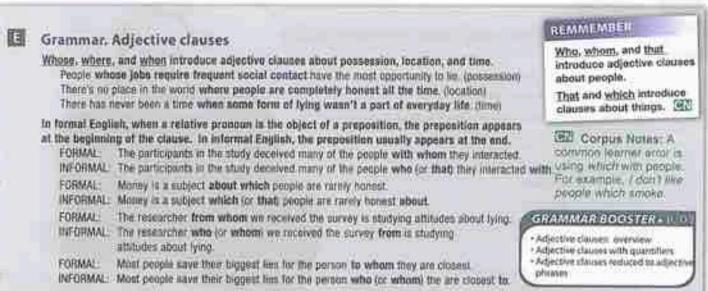
- Tell students they can also incorporate examples from Exercise D on page 16. Circulate and assist as needed.
- After students have completed their paragraphs, tell them to reread their paragraphs and check that they used formal forms with adjective clauses.

Discussion

- Before groups start the discussion, refer them to Exercises B and C on page 16 to review the lists of examples of situations in which lying might be beneficial.
- After groups discuss, bring the class together. Invite groups to summarize their ideas for the class. If groups hold different opinions, have them give reasons for their views.

EXTRAS (optional)

- · Grammar Booster
- Workbook: Exercises 5-9
- < MySummitLah: Lesson 1



BE CAREFULI Use whom, not who, directly after a preposition. Use which, not that, after a preposition.

Grammar Practice. Complete the sentences with one of the words from the box.

- 1. The workplace is the place where people tend to tell the most lies.
- 2. The people whose lies are discovered lose the trust of those they work with.
- 3. The people with whom I work are trustworthy.
- 4. People who break their promises cannot be trusted.
- 5. There are situations in Whichild's impossible to tell the truth.
- 6. There are times when being honest can cause you problems.
- 7. The people to whom I never lie are the people who are mally close to me.
- 8. There are times when I lie to avoid getting into trouble and times when I lie to avoid hurting others.
- 9. Telling the truth is an action for ^{whith}there is sometimes no reward.
- 10. The people whose were recorded said they would tell about 75 percent of the lies again.

NOW YOU CAN Discuss the social uses of lying

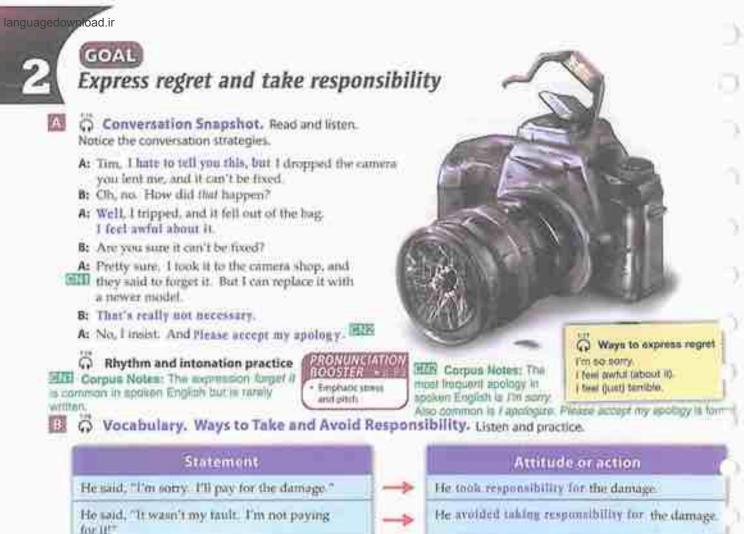
Notepadding. Write examples for each category.

Situations in which we shouldn't tell lies	Situations in which lying is the best solution	People to whom I'd never lie

Use the Grammar. Write three paragraphs about lying, with each paragraph based on one of the categories above. Use the examples from your notepaid as a guide. Use the formal forms with adjective clauses.

Discussion. Why is it difficult to be entirely truthful all the time? Do you think it would be desirable? Compare your views.

who whom which whoe where when



He said, "I'm sorry. It was my fault."

He lied and said, "It was Bob's fault "

He overslept but said, "Sorry. The train was late."

After he broke the camera, he said, "I'll buy you a new one."

He admits	od making a mi	take	
He shifter	the blame to se	meone else.	

camera by buying a new one.)

Listening, Infer Information. Listen to the convenations. Then listen again. After each conversation, choose the expression that best completes each statement.

 She the damage. took responsibility for 	b. avoided taking responsibility for	
 He the damage. a. took responsibility for 	(b) avoided taking responsibility for	
 He	is shifted the blame to someone else	
 She admitted making a mistake 	b. made up an excuse	
 She for being late. made up an excuse 	b. made up	
 She losing the scarf. a. avoided taking responsibility for 	Dmade up for	

B Q Vocabulary

higgested	3-10	Your attuid
waching time.	minutes	Haching Breel

Conversation Snapshot

anguagedownload.ir

Suggisted	- Coldman	Tour actual	
teaching time:	minutus	Reaching time	

These conversation strategies are implicit in the model.

- Use I hate to tell you this, but to soften bad news.
- Begin a sentence with Well to allow time to think.
 Use expressions such as *l-feel awful about it* to
- convey regret.
- Use That's not more sarry to decline help politely.
- Say Please accept my apology to repeat a regret.
- Have students read and listen to the cenversation. Then ask:
 - What did Student A do? (She dropped Tim's camera.) How did this accident happen? (Student A tripped, and the camera fell out of the bag.)
 - Is Student A going to have the camma fixed? (No. it can't be fixed.)
 - What does she affer to do instead? (She offers to replace the camera with a newer model.)
- Finally, have students read and listen to Ways to express regret. Have a volunteer read Student A's second line and use another way to express regret. Note that the sentence I'm so sorry does not conclude with about it. The sentences I fail auful / (just) terrible can conclude with about it.
- Call students' attention to the conversation strategies highlighted in the model.

Rhythm and intonation practice

		the second s	-
Suggesteil	- 5	'rour actual	
teaching time:	minutes	teaching time	

· Have students repeat chorally. Make sure they:

- use emphatic stress for that in How did that happen?
 use failing intenation for How did that happen?
- use emphatic stress for awful in I feel awful about it.
- use rising intonation for Are you sure it and be fixed?

- Have a student read the first statement on the left and then the first sentence under the beading Attitude or action. Then have a volunteer give the base form for the highlighted phrase under Attitude or action. (take responsibility for) Continue the same precedure for the remaining five itema, giving the base form for the way to take or avoid responsibility. (avoid taking responsibility for, admit making a mistake, shift the blame to, make up an excuse, make up for)
- Have students listen and practice. Then ask students to describe Student A's attitudes and actions in the Conversation Snapshot using phrases in the Vocabulary. (Student A took responsibility for the damage. Student A admitted making a mistake. Student A is going to make up for the damage.)
- · Have students listen and practice again.

Million Reaction + Vocabulary-Building Strategies

🖸 🖓 Listening

Suggested	5-10	Your actual
Inarbihg time	minutes	tings histor tister

- Tell students to listen carefully to the attitudes and actions expressed in the six conversations.
- Then have students read the first two items in the exercise. Have them listen again to the first two conversations and complete the items with the correct expressions.
- Have students repeat the procedure with the second two items and then finally with the last two items.
- Have students listen again to all six conversations to check their answers.
- Tell students to compare answers with a partner before reviewing the exercise with the class.

Language note: Students should be able to complete the exercise without understanding every word. You may want to alure the following definitions if students ask about specific expressions. Cut someone off means pass someone's car abruptly, without signaling or giving any warning. Buy something means believe something. The expression is often used in the negative. They didn't may my excess.

AUDIOSCRIPT

For audioscript, see page AS2.

NOW YOU	CAN		
Suggesti teaching tim	ni 25-30 minubes	Your actual teaching time:	

Frame Your Ideas

- Have students read the questions in the survey. Make sure they understand the meanings. Ask Which situations have you been in?
- After pairs discuss the questions, have students complete the survey individually. Then have pairs compare answers.

Notepadding

- Have students make notes about two situations on fluir notepad.
- Then ask Have you ever regretted something you said or did? Why? What did you do to fix the situation?

G Use the Vocabulary

- Have students share their situations with a partner, using the Vocabulary from page 18.
- Encourage pairs to ask questions and say what they would do in the same situation.

D Use the Conversation Strategies

 Refer students to the Conversation Snapshot on page 18 to review expressing regret and taking responsibility. Have them review as well the Vocabulary on page 18.

- Brainstorm with the class different ways to complete the sentence. For example, I hate to tell you thin, but I had a terrible accident when I was driving your car.
- Role-play a conversation with a more confident student. Play the role of Student A and take responsibility for what happened. It is not necessary to create a complete conversation but only to get the activity started.
- Then have pairs create their own conversations, changing roles so that each student plays the role of Student A.
- Reinforce the use of the conversation strategies; for example, make sure that the student expressing regret sounds sincere.
- Ask volunteers to present their role plays to the class. After each presentation, ask Have you over bern in a similar situation? Did you do the same thing?

· Conversation Prompts

Option: [+5-10 minutes] Have students write a summary of the situation they discussed in the role play. Have pairs exchange and check the summaries before students read them to the class.

EXTRAS (optional)

- Pronunciation Booster
- Workbook: Exercises 10-12.
- + MySummitLab: Lesson 2

C

NOW YOU GAN Express regret and take responsibility

Frame Your Ideas. With a partner, discuss each question in the survey and fill in the answer that best describes what you would do.

madu a nerioon miatolog at work?	A)	0	C
teolurior last something you had borrowed?	A	8	C
forgot targive teack something you had berrowed?	A	8	Q
forgot to do un resignment at work or in ochon?	A	6	C
fell behind schodule at work?	۵	Ø	C
where take for an appointment?	A	₿	C
were alopped for exceeding the speed limit?	A	8	C
white reminded about a pramise you finds't kept?	A	•	C
were caught telling a lie?	A	B	C
forgot a friend's bistiday?	(1)	(8)	0

- (A) = 1 would tell the truth.
- (B) = I would make up an excuse.
- C ... I would shift the biame to someone alua.

Notepadding. Choose two situations from the survey that have actually happened in your life. Make notes about what happened and what you said and did.

Situation:	Situation:
What I said:	What I said:
What I did:	What I did:

D Use the Conversation Strategies. Role-play a conversation in which you express regret and take responsibility for having lost or broken something of your partner's. Then change roles. Use the Conversation Snapshot as a guide. Start like this. 'I hate to tell you this, but...

COA Discuss ways to help people in need

ED Corpus Notes: Feel sorry for occurs more frequently than have compassion for, in both written and spoken English.

Q Vocabulary, Expressions Related to Compassion and Admiration. Listen and practice

do (someone) a favor do something someone has asked you to do for him or her

help (someone) out do a kind or useful thing for sameone

give (someone) moral support give someone encouragement by expressing approval or interest, rather than by giving practical help

find (something) rewarding feel happy and satisfied because you feel you did something useful or important

feel sarry for / have compassion for (someone) [Bill feel sympathy for someone because something bad has happened to that person or because he or she is suffering

look up to (someone) admire or respect someone. for his or her experience or achievements

be proud of (someone) feel pleased with someone's achievements

Vocabulary Practice. Complete the sentences with the Vocabulary, using the correct verb forms. More than one answer may be possible. Compare answers with a partner.

- are proud of ъ.
- proud of OR looks up to be her father because she has achieved so much already. her father because he worked hard to send his children to college. 2, She
- Mike's a nice guy. Whenever I ask him for a ride to work be always says yes, even if it's out of his way. He's always willing to help me out OFI do me a lavor seel sorry for OFI have compassion for the dot of her family be added and her family be added and
- 'OR have corticassion for my cousin Mary. Her tather died and her family has suffered. 4. 1
- 5. When someone is upset about something, you can help by giving moral support Offen just being a good listener is enough to help someone through a time of trouble.
- Lyolunteer at a camp for children with disabilities. Whenever I have a free weekend. help (them) out by setting up the equipment or preparing snacks for the kids. When I see the big smiles on their faces, it makes me feel really good. 1 find it rewarding

Q Listening. Listen for Details, Listen to a radio program in which two people talk about helping others. Then need the statements and listen again. Check Vivian and/or James.

	Vivian	dames	
11		1	workts) with children.
2.	1		work(s) with the aged.
3.	1		volunteer(s) two days a week:
4.		1	work(s) in a public library.
5.	1		do(es) favors and run(s) errands.
6.		× .	provide(s) snacks
7.	1		was (were) inspired by a family member.
8.	1		has (have) compassion for others.

languagedownload.ir



Vocabulary

Suggested	-5:	Tour ochial	
teaching time	minutes	toaching time:	

- Have students listen and practice.
- · Make sure students understand the difference
- between finding something rewarding (deriving moral satisfaction from doing something) and being rewarded for doing something (receiving material compensation for an action).
- Explain that someone who looks up to a person is usually younger and/or less accomplished than that person. The expression *look* ap to is often used to describe the feelings of a child toward a parent but not usually those of a parent toward a child.
- Have students listen and practice again.

Language note: Feel sorry for someone means feel pity or sympathy for someone in a bad situation. Feel compassion for someone means have a strong feeling of sympathy for someone.

Vocabulary Practice

Suggested	5-10	Your actual	
teaching time-	animulated.	teaching time:	

- Before students complete the sentences, have them scan the exercise and note which sentences require the word someone or the use of a pronoun. (3. do someone a favor / help someone out; 5. giving him or her moral support; 6. find it rewarding)
- Remind students to check their completed sentences for correct verb forms. Then have them compare answers with a partner.
- Bring the class together and go over any problems.
 Focus on sentences for which more than one answer is possible and encourage students to suggest the different options.

Vocabulary-Building Strategies

Option: [+5-10 minutes] Read aloud the following situations and have volunteers use the expressions in the Vocabulary to make a statement about each situation. You may prefer to photocopy and distribute the situations and then have pairs or groups make statements about them.

- Peter's boas is a very successful man. He started his own company when he was only twentyseven. Peter has learned a lot from this man.
- Jen volunteers at a local school by helping kids with their homework. She loves doing this.

- Maria's parents died when she was ten, and she had a very difficult childhood. I feel sympathy for her.
- Helen recently lost her job and is having trouble finding a new one. I talk to her every day and encourage her to keep trying.
- Richard has three deadlines this week, so you're working on one of his projects.
- My sister graduated with honors from a top university.

(Answers: 1. Peter looks up to his boss. 2. She finds volunteering rewarding, 3. I have compassion / I feel sorry for her. 4. I'm giving her moral support. 5. You're helping him out / doing him a favor. 6. I'm proud of her.)

🔄 🖓 Listening

Soggetted	3-10	Yoor actual
teaching timic	2110/14/00mil	Interhing titlet


. To introduce the topic, ask:

- What are some volunteer programs in your community for helping people? What do the programs do? (Possible answers: programs to tutor children or provide meals for the homeless) Have you ever been involved in a similar volunteer program? What did you do?
- Have students listen to the radio program with their books closed. Tell students to listen for the expressions related to compassion and admiration listed in the Vocabulary in Exercise A.
- Then have students read the statements and listen again. Have them complete the exercise.
- If necessary, have students listen again to check their answers.
- . Go over the answers with the whole class.

Language nota: If you are confined to a nursing home it means you have to live in a nursing home. When something rate off on someone, it has an influence or effect on someone. A drop-in center is a place you can go to during certain hours without an appointment or reservation. One good turn deserves another is a proverb that means when someone does you a favor, you should do a favor in return. Point out the double meaning in the organization name All Kida Count. The program tutors children in math, which involves counting. Count also means be important or matter.

AUDIOSCRIPT

For audioscript, see page AS3.



D G Listening

5 minutes	Your actual teaching time:	
	5 minutei	S Your actual minutes teaching time.

 Circulate as students discuss Vivian's and James's volunteer activities. Have students listen to the radio program again if they have trouble remembering details.

Then bring the class together and ask:

Discourse Strategies

- What do you think are the challenges of volunteering for Reach Out? The rewards?
- What do you think are the challenges of volunteering for All Kids Count? The rewards?
- Which program would you profer to volunteer for? Why?

An INCOMPANY AND AND		
Suggisted Insching time:	23-30	Your actual beaching time
anaching terric	roloutes	Mailling time

D Pair Work

- Call on volunteers to read the statements in the speech balloons. Have students note the expressions from the Vocabulary on page 20. (look up to [someone], have compassion for [someone], give [someone] moral support)
- Have pairs complete the discussion and then bring the class together. Call on students to share what kinds of people they admine. Ask What have you learned from these people?

D Frame Your Ideas

- Have students look at the three photos and read the captions.
- Then ask students to suggest some volunteer activities. Allow students to repeat some of the community programs they mentioned in the introduction to Exercise C on page 20. Write the suggested activities on the board.
- Then have students read the list of volunteer activities in the book and compare it with the items on the board. Ask Which activities appear both on the board and in the book? Which appear only an the board? Which appear only in the book? Clarify vocabulary as necessary.
- Have students complete the exercise individually and then compare their choices with a partner.
- Bring the class together. Ask Did anyone add an activity in the Other category? What was it? Why are you interested in this activity?

Language note: Elderly is the polite way to refer to people who are old. Old is used in talking about the age of someone or something. For example, How old is your son? People who are shut in can't go out. They may be confined to a nursing home or other facility. Raising monry means collecting money. In the phrase relating effort, relating refers to food, clothing, medical supplies, and other necessities. A reliad effort is an attempt, often headed by an organization, to collect these supplies and distribute them to people who are victims of a flood, fire, or other disaster.

C Presentation

- Make sure students understand that to *multimite* is to inspire or make someone want to do something. Review what motivated Vivian and James to start their programs. (Vivian's mother motivated her. James's own difficulties learning math motivated him.)
- After groups discuss the question, bring the class together. Invite students to share their ideas. Ask Do you / Would you find it rewarding to help people you den't know? Why? Why not?

Option: [+10 minutes] Have students interview a person they know who is active in a volunteer organization. Tell students to find out details about the organization and how the person became involved in it. Encourage students to find out what motivated the person to join the organization. Then have students present their findings to the class.

EXTRAS (optional)

- Workbook: Exercises 13-15
- MySummitLab: Lesson 3

Listening, Listen to Summarize. Listen again and summarize what Vivian and James do. Explain how and why they got involved in their programs.

NOW YOU GAN Discuss ways to help people in need

Pair Work. Discuss what kinds of people you admire and look up to and what kinds of people you have compassion for. Use the expressions from the Vocabulary on page 20.

7 admire people who give up everything to help people who have nothing. I could never do that myself, but I really **look up to** them for their sacrifice."

> "The people I have the most compassion for are those who are sick. If you don't have your health, everything is more difficult! It's important to give these people the most moral support you can."

B Frame Your Ideas. If you were to volunteer to help other people, what types of activities on the questionnaire would you be most interested in? Compare choices with a partner.

- Visiting sick children in a hospital
- Visiting elderly people in a nursing home Bunning errands or doing favors for
- people who are sick or shut in
- Tutoring children who are having trouble in school
- Driving an ambulance
- Cooking and serving meals to the heedy.
- Collecting money or clothing to help the poor.
- Donating money to a charity
- Raising money for a chanty.
- Traveling to another city or country to help out in a relief effort
- Other

Presentation. Present your ideas about what motivates people to help others, especially people they don't know. Use the questionnaire to help you provide specific examples from your own or others' experiences. Raising money for disaster relief

Visiting an elderly person in a nursing home

> Tutoring a young child

GOAL

Tell a story with a "moral"

Reading Warm-up. Why do you think stories that "teach a lesson" exist in all cultures? What purpose do they serve?

Reading. Read the story about a newlywed couple. Do you think they will have a good marriage?

The Silent Couple



here was once a very stubborn young man and an equally stubborn young woman who met, fell in love, and got married. After the wolding ceremony, they had a grand feast at their new house. The celebration lasted all day

When all the guests had left, the husband noticed that the last guest had failed to close the doot

"My dear," he said, "would you mind getting up and shutting the door?"

"Why should I shan it?" yawned the wife. "Twe been on my feet all day. You shut it."

"So that's the way it's going to be!" snapped the husband. "Just as soon as you get the ring on your finger, you turn into a lazy good for nothing?"

"How date you!" should the bride. "We haven't even been matried a day, and already you're calling me names and ordering me around!"

They sat giaring at each other for a full five minutes. Then an idea pupped into the bride's head.

"My dear," she said, "neither of us wants to shut the door, and both of us are tired of hearing the other's voice. So I propose a contest. The one who speaks first must get up and close the door."


"It's the best idea I've heard all day," replied her husbaud. So they made themselves comfortable and sat face to face without saving a word.

They had been that way for about two hours when a couple of therees passed by and saw the open door. They crept into the house, which seemed perfectly deserted, and began to steal everything they could lay their hands on. They took tables and chairs, pulled paintings off walls, even rolled up carpets. But the newlyweds neither spoke nor moved.

"I can't believe this," thought the husband. "They'll take everything we own, and she won't make a sound."

"Why doesn't he call for heip?" the wife asked herself.

On your ActiveBook disc: Reading Glassary and Extra Reading Comprehension Questions



Eventually the thieves noticed the silent, motionless couple and, mistaking them for wax figures, stripped them of their prwelry, watches, and wallets. But neither husband nor with attered a sound.

The robbers hurried away with their loot, and the newlyweds sat through the night. At dawn a policeman walked by and, noticing the open door, stuck in his head to ask if everything was all right. "Is this your house? What happened to all your furniture?" And getting no response, he raised his hand to hit the man.

"Don't you dare!" cried the wife, jumping to her feet. "That's my new husband, and if you lay a finger on him: you'll have to answer to me!"

"I won!" pelled the husband. "Now go and close the door."

Source: Traditional tale adapted from The Book of Virtues, 1993

Express and Support an Opinion. Discuss the questions. Do you think the wife should have closed the door when her husband first asked her to? Why? Do you agree that the husband "won"? In what way? If you had to write a moral for this story, what would it be?

A Reading Warm-up

anguagedownload.ir

Suggested		Your actual	
stathing littlet	mintures.	teaching time:	

 After students answer the question, ask How do stories that "touch a lesson" influence you? Then invite students to share some popular stories with a "moral."

B 🕢 Reading

Suggested	10-15	Your actual	
teaching time:	minutes	leading time:	

- Have students look at the picture. Ask What's happening in the picture? (The newlyweds are sitting across from each other, looking at each other angrily. There are two men in the background, but the newlyweds don't seem to notice them.) Does this picture remind you of any story you know that teaches a leann? Which me?
- . Call on a volunteer to read the title of the story. Ask Why do you think the couple is vilent? (Possible unswer: because the man and woman are angry at each other)
- Have students make predictions about the story. Ask What do you think the story is about?
- . Have students read and listen to the story and then answer the question. Tell students to explain why they think the couple will or won't have a happy marriage.
- Review students' predictions about the story. Ask Were your productions correct?

To check comprehension, ask:

- What caused the dispute between the newlyweds? (Neither of them wanted to close the door.)
- What did the bride suggest to solve the problem? (The lirst person to speak would have to close the. (000E)
- What happened while the couple was sitting and looking at each other? (Thieves entered the open door and stole all their belongings.)
- In the end, who was the first to speak? (the bride). Why did she speak? (She wanted to stop the policeman from hitting her husband)
- Have students read the story again.

Express and Support an Opinion

Suggested taching time:

- Have students discuss the questions in groups.
- Then bring the class together and have students share answers. Write the suggested morals on the board. If the morals are very different, discuss them in more detail and decide which ones are best reflected in the story. Then take a poll. Ask How many of you agree that the fueshand won?

Challenge: [+5-10 minutes] Ask If you were the bride, what would you have done? If you usere the groum? Have pairs retell the story, changing it according to what they would have done as the bride or groom. Have students share their versions with the class.



- Water and Reading Strategies
 - Reading Speed Calculator
 - Extra Reading Comprehension Questions
 - Reading Glossaries

Associate Ideas

Suggested Maching time:	minutes.	Tour actual teaching time:
----------------------------	----------	-------------------------------

- Call on students to read the proverbs. Tell pairs to look at the illustrations on page 14 to help them recall the meaning of the proverbs.
- After pairs choose a proverb, bring the class together and have students share answers. Review the message of the proverbs as needed.
- Ask What other proverbs do you know that match the message of this story? Write these proverbs on the board.

Option: [+5-10 minutes] Have pairs write their own proverb that matches the message of the story. Ask students to share their proverbs with the class.

NOW YOU CAN

Suggested	20-25	Tout actual	
traching firms:	minutes	headning time:	

A) Pair Work

- . To introduce the topic, ask:
 - Who has Aesep? (Aesop was the real or posably legendary ancient Greek creator of fables. He is supposed to have lived in the late sixth century B.C.E.)
 - What are some of Aesop's most popular faides? ("The Tortoise and the Hare," "The Fox and the Grapes") Have a volunteer tell one of these stories or another of Aesop's fables.
- Invite volunteers to read the stories to the class. Encourage them to read them enthusiastically, as if they were presenting them to an audience. Ask Have you corr heard these slories before?
- Have pairs read the stories again and answer the questions.
- Bring the class together and ask pairs for the moral of each story. Write these on the board. Discuss any differences of opinion. Then have pairs tell which story they preferred and why.

Language note: Students may see B.C.E. (Before the Common Era) as well as B.C. (Before Christ) to show that a date is a certain number of years before the birth of Christ.

Option: [+5 minutes] Write the following two proverbs on the board: Those before you leap. Every cloud box a silver lining Ask. What do you think these proterts mean? Then have students match each proverb to a story: Think before you leap for "The Progs and the Well" and Every cloud has a silver lining for "A 'fraditional Chinese Tale."

D Project

- Have volunteers read the boxed ldeas. Then have students read the beginning sentences of the two stories in Exercise A for additional ways to begin a story.
- As groups create their story, circulate and assist as needed.
- Then bring the class together and have a spokesperson tell each group's story. Have the class write a moral for each story. Make sure each group agrees with the moral for their story.
- Have the class vote for their favorite story and most appropriate moral.

Language note: Using the boxed Ideas gives students more practice with adjective clauses. Once upon a time is another way to begin a story.

EXTRAS (optional)

• Workbook: Exercises 16-18

MySummitLab: Lesson 4

Associate Ideas. With a partner, decide which proverb gives the same message as the story. Explain your answer.

- "A sleeping cat will not catch a rat."
- "Write injuries in sand, kindnesses in marble."
- "Because we focused on the snake, we missed the scorpion."
- "Tell the truth-and run."
- "People who live in glass houses shouldn't throw stones."

NOW YOU CAN) Tell a story with a "moral"

Pair Work. Read the stories. What do you think is the moral of each story? Which one do you prefer? Why?

> The Frogs and the Well from Acsop's Fables

Two frogs lived together summer the pond dried up, and they set out to look for a new place to live. Eventually they passed by a deep well, and one of them looked down into it and said, "There's plenty of water here, and it looks like a nice cool place! Let's pump in and make this our home."

But the other, who was wiser and more cautious, replied, "Not so fast, my friend. If this well dried up like the pond, how would we get out?"

A Traditional Chinese Tale

There was a young man living in the north of China whose home ran away. Everyone felt sorry for him.


"Perhaps this will soon turn out to be a blessing," said his father.

After a few months, the horse came back followed by another, very beautiful, horse. Everyone congratulated the mun for his good fortune.

"Perhaps this will soon turn out to be a cause of misfortune," said his father.

The man loved to go riding, and one day he fell from the beautiful horse and broke his leg. Everyone felt sorry for him.

"Perhaps this will soon turn out to be a blessing," said his father.



A month later, war broke out, and there was a big invasion in the north. All able-bodied young men had to join the army to fight the invaders. Nine out of ten men died in the terrible battles that were fought. The man had not joined in the fighting because of his injured leg, and so he survived.

Project. With a small group, create a story that teaches a lesson. (It can be an original story or one you already know.) Collect your stories and with your class write a moral for each story.

IDEAS

This story / tale takes place in a town where If a test in a time when It's about a ..., who / to whom / for where The moral of the story is

Writing: Describe an experience that taught you a lesson

Punctuating Adjective Clauses

A restrictive adjective clause gives essential information: information that is needed to identify the noun or pronoun it. modifies. It is not set off from the sentence by commas.

The person who had cheated me used to be my friend. (information needed to identify the person)

A non-restrictive adjective clause gives additional information: information that is not needed to identify the noun or pronoun it modifies. It requires commas before and after (except at the end of a sentence, when it ends with a period).

Lara Stevens, who had cheated me, used to be my friend. (Information not needed to identify the person)

Prewriting, Using Information Questions to Generate Ideas. Think about an incident in your life that taught you a lesson. Then write questions about the incident to help generate ideas.

co-worker; even after all these years. Example: Who was issuired? Who 10166 What When Fonglying someone Where Cheating or lying Why. How

Answer your questions on a separate sheet of paper. Read what you wrote and add other ideas.

Writing. On a separate sheet of paper, describe the experience that taught you a lesson, using the answers to your questions. Include details, using adjective clauses when possible.

G Self-Check.

- C Old you include adjective clauses?
- Did you set off non-restrictive adjective clauses with commas?
- Were you able to add any more details, using adjoctive clauses?

ERROR CORRECTION

Correct the errors in punctuating adjective clauses.

While working at my first job, which was at a clothing store. I had a co-worker who got me into a lot of trouble. She had stolen some money from the cash register and then blamed me. I insisted on my innocence, but my supervisor who did not believe me fired me that day.

Ten years later, I got an e-mail, that stunned me. It was from the woman who had gotten me fired. She was writing to tell me how sorry she was for what she had done! I now realize that the experience that cost me my job also taught me a valuable lesson. Sometimes people hurt themselves when they cheat or lie more than the people they lie to or about. This incident which I had almost forgotten still troubled my former

> Helping but a person in need Taking responsibility for a mistake Other

Answers for Error Correction

2. e-miail that

1. supervisor, who did not beliave me.

Incident, which I had almost torgotten.

Writing

Suggested teaching time:		Your exteal teaching time:	
-----------------------------	--	-------------------------------	--

Punctuating Adjective Clauses

. On the board, write odjective clours

1 1

restrictive non-nestrictive

Ask volunteers to read the explanation for each type of adjective clause.

- Write the following sentence on the board: The girl who helped the old woman was later rewarded Ask;
 - What is the adjective clause? (who helped the old woman)
 - What noun does it modify? (girl)
 - Deep it give essential information about the neuro? (Yes, it identifies the girl.)
 - Does the sentence need commus? (no)
 - What kind of clause is if? (restrictive)

Then tell students to change the sentence so that the adjective clause becomes non-restrictive. (Possible answer: Holly Jones, who helped the old woman, was later rewarded.) Have students explain why the adjective clause in the new sentence is non-restrictive. (The girl's name identifies her, so no additional information is necessary to identify her.)

- Write the following sentence on the board: Frank's empoter teacher, where class is always too short, in very patient Ask:
 - What is the adjective clause? (whose class is always too short)
 - What noun does it modify? (leacher)
 - Does if give essential information about the noun? (No, the information is not needed. The person has already been identified as Frank's computer teacher.)
 - Does the sentence need commus? (yes)
 - What kind of charte is it? (non-restrictive)

Then tell students to change the sentence so that the adjective clause becomes restrictive. (Possible arower: The computer teacher whose class is always too short is very patient.) Have students explain why the adjective clause in the new sentence is restrictive. (The information is essential in order to identify which computer teacher is being discussed.)

Error Correction

- Have students read the paragraphs in the Error Correction exercise. Tell them first to find the incorrectly punctuated clauses. Then tell them to decide whether the clauses are restrictive or non-restrictive and to review the use of commas with each kind of clause.
- After students complete the exercise independently, have them compare answers with a partner. Have students explain why the information in each clause they corrected is essential or non-essential and what punctuation, if any, is required.

(Answers: units did not believe me: pon-assential information because my superinter sufficiently identifies the person. Commas are required to set off the non-restrictive clause. that stanned me: essential information because it is needed to identify the e-mail. Restrictive clauses are not set off by commas. which I had almost forgotten: non-essential information because this sufficiently identifies the incident. Commas are required to set off the non-restrictive clause.)

 Focus on the second clause. Tell students that which may also be used in restrictive clauses in informal English. For example, Ten years later, I got an e-mail which stunned me.

Manufilmen) · Extra Writing Skills Practice

Prewriting

- Before students do the prowriting activity, have them read the Ideas Box to help them think of an incident. Circulate and help students who can't think of anything to write about. Ask these students one or two Wh- questions to generate ideas.
- If students need assistance with the questions, read the following examples or write them on the board: Whit was involved in the incident? What happened? When did this incident happen? Where did the incident occur? Why did the incident reach me a lesson? How did the incident make me feel?
- Tell students they don't have to answer the questions formally or in complete rentences. The purpose is to generate ideas, not to create a finished piece of writing.

U Writing

- As students prepare to write, refer them to the Error Correction exercise for an example of an incident that taught someone a lesson.
- Tell students to feel free to provide any additional information, even if it is not in their notes. Remind them to try to use adjective clauses to give details.

Self-Check

- After students complete the Self-Check activity, tell them to correct any mistakes they made with adjective clauses.
- . Then have students read their incidents to the class.

Option: [+5-10 minutes] Peer review. Have students exchange papers with a partner. Have them check if there are any errors with restrictive and non-restrictive clauses. If there are, have students suggest corrections.

Review

Q Listening

Suggested	10	. Your actual	
teaching series	minutus	searbing time	

- Have students listen to the conversations with their books closed.
- Have students read the chart headings and then listen again to complete the activity.
- After students complete the chart, have them compare answers with a partner.
- Then have students listen again. Stop after each conversation to allow students to check their answers.

Language note: Conversation 1: A tough call is a difficult decision. Be short of cash means not have enough cash to spare. Conversation 2: So much for huging a new one means that the idea of buying a new jacket is not a possible solution. Conversation 3: Give something a go means try something.

Option: [+5 minutes] Have pairs discuss what they would do in each of the three situations.

AUDIOSCRIPT

For audioscript, see page AS3.

Complete the sentences ...

Suggested	5-18	Tour school	
teaching time:	miniates	seaching times	

- Have students review the Vocabulary on page 18. Note that the phrases capress regret and tell the truth are not included in the Vocabulary, but students should know what they mean.
- Tell students to use the context of the sentences when choosing the phrases.
- Have attidents compare answers with a partner. With the whole class, go over any questions.

Complete the paragraph ...

Suggested	5-10	Your actual	
Inaching time:	manulles	Resectainty Riman	

 If necessary, refer students to the Grammar box on page 17 to review adjactive clauses and words used to introduce them.

- Before students do the exercise, have them scan the sentences for clues that will help them decide if the adjective clause is about people, things, possession, location, or time. (1. people, 2. people, 3. time, 4. things, 5. things, 6. things, 7. things, 8. people, 9. location) Have students also note the sentences in which pronouns are used as objects of prepositions and remind them to use whom (not who) and which (not that) after a preposition. (1. with, 5. on, 6. about, 7. in)
- While students complete the exercise, circulate and assist as needed. Note that both pronouns *that* and which are acceptable for item 4. Remind students that which may be used in restrictive clauses in informal English.
- Have students compare answers with a partner.

Language note: The phrase one of takes a singular verb. For example, in item 8, Nora uses one of these persons who fails . . .

Challenge: [+5-10 minutes] Have students scan the adjective clauses and identify which are restrictive (2, 3, 4, 7, 8, 9) and which are non-restrictive (1, 5, 6). Remind students that a restrictive adjective clause gives essential information and is sat set off from the sentence by commas. A non-restrictive adjective clause gives additional information and is set off by commas. Go over each sentence and discuss whether the clause gives information that is essential to identify the noun it modifies.

On a separate sheet of paper, ...

Suggested teaching time:	minutes	Toor actual teaching time:
		and the second se

- Call on volunteers to read the topics.
- After students write their personal examples and explanations, bring the class together and have students share.

EXTRAS (optional)

- Workbook: Page 25
- Complete Assessment Package
- ActiveTeach: Summit TV Video Program and Activity Worksheets Printable Audioscripts "Can-Do" Self-Assessment Charts Workbook Answer Key
- MySummitLab:

Writing Summit TV Video Program and Activity Worksheets Achievement Test 2

Preview

ActiveBook Min / ...

grammar vocabulary listening reeding speaking pronunciation

Listening. Listen to the conversations. Then listen again and complete the chart after each conversation. Answers will vary, but may include.

	What is the perion concerned about?	What will be or she do about it?
1	putting programmer	matter stat and (com)
2	telling Mary ane lost her jacket	tall the math and other to buy Mary something ease
3	wohning and the real proof and the	gill block and in some white boards

Complete the sentences with phrases from the box.

shift the blame express regret n tell the truth make up an excuse	take up for it
--	----------------

- If Matt makes a mistake, he never admits it and instead tries to shift the blame ______ to other people in his office.
- Dan forgot to prepare his report for the sales meeting. He didn't want to admit his mistake, so he decided to make up an excuse. He told his boas that his computer deleted the file.
- After borrowing my umbrella, Alice forgot it on the train. She offered to buy me a new one to make up for it
- fane has mally poor manners. For example, she never thinks to <u>express regret</u> when she does something wrong. I believe it's important to say that you're sorry when you make a mistake or cause problems for other people.
- I really believe that in some situations it's better not to ______tril the truth _____, especially when you are
 protecting someone's feelings. For example, if my grandmother spent all day cooking dinner, but it
 tasted terrible, I would still tell her it was delicious.
- Complete the paragraph with words from the box.

who whom that wrech where when

On a separate sheet of paper, give a personal example of each of the following situations. Explain what happened in each case.

- 1. A favor I did for someone or that someone did for me
- 2. A person (or group of people) I feel sorry for
- 3. A person I look up to or feel proud of
- 4. An experience I found rewarding

UNIT

Preview

Dealing with adversity

A Topic Previw. Read the quotations. What attitude toward and ensity do they express?

GOAL After that I you will be able to:

- 1 Describe a dangerous or challenging experience
- 2 Tapress frustration, impatily, and integeragement
- Descripting people contront udentsity
- Describe the nature of bernales.

Course May Alcott, writer

⁶⁶ Obstackes don't have to stop you. If you run into a wall, don't turn around and give up. Figure out how to climb it, go through it, or work around it. ⁹²

Michael Jordan, athlete

When it gets darkenough, you can see the stars ?? Lee Salk, psychologist.

> Express Your Ideas. Do you agree that adversity can be a positive experience? Do you find any of the quotations inspiring or relevant to your own life? Explain.

languagedownload.ir

UNIT

Dealing with adversity

Topic Preview

Supprised	10.15	MACHINE STRATEGY
	1100000	YOUP PETION
teaching time.	(Photographics	terrestricting conten

- Have a student read the title of the unit. Ask What is induced with a stuation in which someone has a lot of problems or difficulties) What does the title mani? Unanaging or coping with difficulty)
- Have students scan the names under the quotations. Ask Which names do you recognize?
- Then divide the class into groups and assign each group a quotation. Tell students to read their quotation carefully and think about the meaning. Have them note any interesting or symbolic images in the quotation. For example, a storm can symbolize a difficult situation. You may want to assign groups one or more of the additional quotations in the Option following.
- · Circulate as students work and assist as necessary.
- Then bring the class together and have group spokespersons and their quotation and give the group's interpretation. Ask groups if their quotation had any interesting images or symbolic meanings. (Possible answers: Alcott Sailing a thip can symbolize going through life. Alcott suggests that she is not afraid of difficult situations, because she is learning to find her way through life. Jordan: This quotation suggests that you shouldn't give up when you encounter a difficult situation but rather find a way to overcome it. Sail: Darkness can symbolize a difficult situation. The quotation suggests that even in a difficult situation you can see something beautiful or inspiring.)
- Ask When you find yourself in a difficult situation, what do you do? (Possible answers: I try to overcome the difficulty. I get discouraged or depressed.) Then ask What attitudes toward adversity do these reactions express? (Possible answers: courageous or determined attitude; discouraged or depressed attitude)
- Then discuss the question in the Topic Preview as a class.

Culture note: Louisa May Alcott (U.S., 1832–1888) is famous for her children's books. She is best known for her novel Little Women. Michael Jordan (U.S., 1963–) is a famous basketball player and one of the most popular athletes of all time. Lee Bulk (U.S., 1926–1992) was a child psychologist, an expert on family relationships, an author, and a consultant. Option: [+10-15 minutes] Write one or more of the following quotations on the board. Have pairs or groups read the quotations and discuss both the literal and the symbolic meanings. Keep the quotations on the board for further use in Exercise B. The groutest glory in fixing lies nat in rever failing but in rising asary time we fail. Nelson Mondaia statement. Adversity causes some men to break athers to break records. William A Ward writer and executor. 'A certain emount of apposition is of great help to a man Kites rise against, not with the wind.' Lewis Mumfard philosopher.

Culture note: <u>Nelson Mandela</u> (South Africa, 1918-) is a political leader. He was president of South Africa from 1994 to 1999. <u>William A, Ward</u> (U.S., 1921–1994) was an author, scholar, and college administrator. <u>Lewis Mumford</u> (U.S., 1895–1990) was an architectural critic, urban planner, and historian.

Express Your Ideas

Suggested	5-10	Your actual
keal/hiny tore:	minutes	teaching time:

- Tell students to reread the quotations in Exercise A. As appropriate, refer students to the quotations on the board. Then ask the first discussion question.
- Then have students answer the second discussion question. Tell them to give specific examples to explain why the quotation was inspiring or relevant.

Option: [+5 minutes] Write this informal expression on the board: When the going gets tough the tough get going Ask What dies this expression mean? (Possible answer: When a situation becomes difficult, hardworking, determined people try to overcome the difficulty.) Which quatations in Exercise A have a similar manning? (Jordan's quatation; also Ward's) Have students explain their areavers.

Challenge: [+5-10 minutes] Have pairs think of different words to symbolize adversity, hope, and courage, such as duriness (adversity) and similar (hope, courage). Tell students not to use any of the words in the quotations in Exercise A. Then have students write their own quotation about dealing with adversity, using the images they thought up. Bring the class together and have students share their quotations. ī.

4	Sound Bit	es		
	Suggested teaching Struct	5-10 milliotei	Your actual teaching time:	

- · Before students road and listen, have them look at the photo. Ask:
 - Where are the man and unman? Ges a hallway, probably in an office building)
 - What is happening in the background? (People are entering an elevator.)
 - What can you tell from the woman's body language? (Possible answers: She's upset, worried, or unhappy.)
 - What can you tell from the man's hody language? (Possible answer: He's concerned.)
 - What do you think the two people are talking about? (Possible answer: The man is asking if the woman is OK, and she's explaining how she feels.)
- · Have students listen to the conversation with their books closed. To check comprehension, ask:
 - What happened to Anne? (She was just stuck in an elevator.) For how long? (twenty minutes) What made the experience in the elevator so scary? (It was totally dark / pitch black.) How did Anne fiel? (She was scared to death.)
- · Have students listen again as they read the conversation.

Language note: fir stuck in a place means not be able to get out of a place. Go off means shut off or turn off. I couldn't see "a thing" is an emphatic expression. Normally people say I couldn't see "anything," To be going and of your minut is to feel extremely afraid or nervous.

D Paraphrase

Suggested	5	Your actual	
teaching time:	ministeri	teaching fime	

- Have pairs think of different ways to say each. statument.
- Then bring the class together and have students share. their answers. Write the different ways of saying the statements on the board.
- Have two volunteers read the conversation again. replacing the selected statements with one of the statements on the board.

Option: [+5 minutes] Have pairs create short conversations using the idioms and expressions from the exercise. For example, A: Art you OK? You lock a little shaky. B: I in OK. But I was almost in a terrible car accident.

Think and Explain

Suggested		Your actual	
teaching time:	minutei	Reaching time	

· Make sure students show where the text of the conversation supports their answers. (1. He says, "Are you OK?" 2. She says she was stuck in the elevator for twenty mimites. 3. She says she couldn't see a thing. 4. He says, "You must have been going out of your mind.")

Make Personal Comparisons

- Before students answer the questions in groups. make sure they understand the meaning of keep your cool (stay calm).
- After groups complete the exercise, bring the class together and have students share how they would feel in Anne's situation. Have them also explain why this situation is frightening to some people. Ask Has anyone ever been stuck in an elevator? What happened? How did you feel?

STARTING POINT

Socionited	10	Your actual
teaching time:	minutes	teaching time:

Frame Your Ideas

- . To introduce the topic, ask What do you think is scarier-being in an earthquake or other natural disaster or having to give a speech to a roomful of strangers? Ask students to give their reasons.
- Then call on a student to read the list of situations. Ask Which situations have you experienced?
- Have students individually rate the situations.

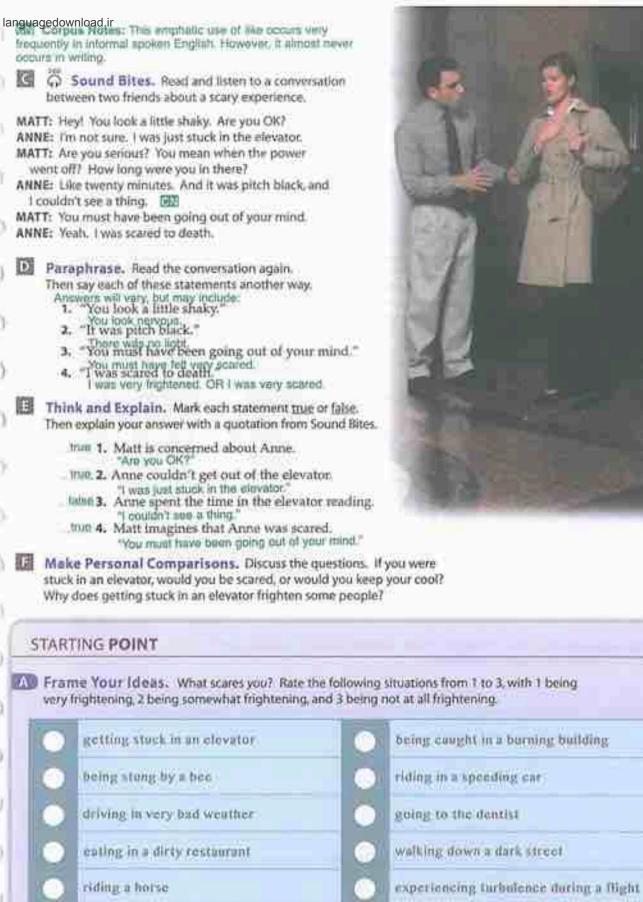
Pair Work

- After pairs compare their ratings, bring the class together and discuss.
- Ask Which utuation is the most frightening? The lend frightening?

Option: 1+5 minutes[Have pairs discuss what they would do if they found themselves in the situations. listed.

EXTRAS (optional)

- Workbook: Exercises 1–2
- MySummitLab: Preview



ED Pair Work. Compare and explain your ratings.



Describe a dangerous or challenging experience

G Grammar Snapshot. Read the article and notice how past actions and events are described.

Stranded climbers rescued by text message

Two climbers straided in a Swiss mountain during a snowstorm were rescued by a helicopter yesterday. Two days before, they had sent an 505 text message from a cell phone to a friend in London

languagedownload.ir

GOAL

Rachel Kelsey, 34, and Jeremy Colenso, 35, both experienced climbers, had checked the weather forecast for a week before they set out. And on the way up the weather was perfect. However, as they were climbing down from the summit of Piz Badile, they were forced to stop and take shelter behind a large rock. A severe snowstorm had suddenly begun and their descent had become impossible: At 130 A.M., Keisey sent a text message asking for help and providing details of their location. By 5:00 x.M. herfriend in London had responded. saying that he had made comact with a team of rescuers.

It was snowing heavily and the winds were fierce. The climbers got several messages from the rescue team, telling them to be strong. The rescuers' helicopter had been unable to take off because of the severe weather. By the time the helicopter found the climbers, their lood supplies were minning out-they had caten just two permits each in 12 hours-and they had already spent a night intemperatures of -15° C Kelsey explained, 'Wr knew if they didn't reach us, we had little chance of surviving. It was such a relief when they finally reached us."

Jeremy Colemto

Information source: www.guerdian.co.uk

Ractual Kelsov

Draw Conclusions. What problems did the climbers face while waiting for the rescuers? Why do you think they survived?

Grammar. Describing the relationship of past events and actions to each other The simple past tense can be used to describe a past event or action that occurred right after another past event or action. When they acrived, I sent an SOS message. First they arrived. Then I sent the message.) The past perfect can be used to describe an event or action that occurred before mother past event or action. When they arrived, I had stready sent an SOS message. (First I sent the message. Then they arrived it The past continuous can be used to describe an event or action that continued at the same time as another past event or action. When they arrived, I was cending an SOS message. (They arrived while I was sending the message.) The past perfect continuous can be used to describe an event or action that had continued GRAMMAR BOOSTEI before another past event or action occurred. Destilling past actions When they arrived, I had been trying to send up SOS measage for an boar. and events: monew If was trying to send the message for an bout. Then they arrived)

Draw Conclusions



🖓 🖓 Grammar Snapshot

languagedownload.ir

Suggisted	(10)	Your actual	
tataching time:	milikubes-	teaching time:	

- Have students look at the photos. Ask Do you think mountain climbing is a dangenuus or challenging experience? Have students explain their answer and then ask. Have you ever gour mountain climbing?
- Call on a volunteer to read the title of the article. Then ask Do you think most climbers take a cell phone with them? Would you? Wity? Why not?
- Have students road and listen to the article. Tell students to note the verb forms used for past actions and events.
- . To check comprehension, ask:
 - What mountain were the two climbers climbing? (Pixbadilo)
 - Where is the mountain located? (in Switzerland) Finn ones the weather on the way up the mountain? (perfect)
 - What happened on the way down? (A sudden, severe snowstorm made their descent impossible. They took shelter behind a large rock.)
 - Who did Kelney send an SOS text message to? (a friend In London)
 - At what time did her friend respond? (5:00 A.M.) Who else did the climbers get messages from? (the rescue team)
 - Why did it take so long for the rescuers to get to the climbers? (The severe weather made it impossible for the helicopter to take off.)
- Have students mud the article again.

Language note: An SOS is a call for help. SOS is an internationally recognized distress signal.

Culture note: The north side of Piz Badile is located in Switzerland, the south side in Italy, -15° C (Celaius) can also be expressed as 5° F (Fahrenheit).

Option: [+5-10 minutes] Have students use the answers to the following questions as a basis for a class discussion: What madern technology do you think people should take when they go hiking or climbing? (Possible answers cell phones, PDAs, small computers, GPSs) Do you think hikins and climbers can rely on these devices? Why? Why not? (Possible answer: No, because reception can be poor or nonexistent, or their batteries can die.) Why wouldn't hikers and climbers take such items? (Possible answers: They're heavy, they take up spice, they may stop working if they get wet.) Make a class list of the most important items climbers and hikers should carry.

- Discuss the questions as a class. List the problems the climbers faced on the board.
- Then ask Hew would you meet if you were faced with similar problems? Do you think you could survive in such cold wonther with so little feed? Explain.

Grammar

Suggested	10	Viour actival
traching term:	minutes	Hushing time:

- Ask What past forms are used in the article in Exercise A? (simple past tense, past perfect, past continuous) Then have students identify the past form used for each action and event in bold in the article, taww rescued-simple past; had sout-past perfect; had checked-past perfect; set out-simple past; unisimple past; were climbing down-past continuous; univ found-simple past; had begun-past perfect; had heame-past perfect unit-simple past; had responded-past perfect; had made-past perfect; massnowing-past continuous aver-simple past; gut-simple past; had been unable to take off-past perfect; found -- simple past; some risining out -- past continuous; had atten-past perfect; and spent-pant perfect; explained-simple past; knew-simple past; didn't reach-simple past; had-simple past; wassimple past; reaction-simple past)
- Go over the past forms as a class. Have students explain each one. Make sure students understand that the first sentence in paragraph 1 (Two climbers . , were rescued . . .) and the third sentence in paragraph 2 (... they were forced . . .) include the passive voice forms of the simple past.
- Call on a volunteer to read each rule and example in the Grammar box. Write each example sentence on the board and underline the verbs. Refer to sentences 1, 2, and 4 and ask Which action happened first? (1. They arrived, 2.1 sent the message, 4.1 was trying to send the message.) In sentence 3, point out that the actions took place at the same time. Answer any questions.

STATE WITH THE

Inductive Grammar Charts

Language note: Point out that in informal speech, the simple past tense rather than the past perfect is increasingly common.

Option: 1+5-10 minutes] Have pairs write an additional example sentence for each different past form. Ifring the class logether and ask volunteers to share their work.

Grammar Practice

			_
Suggested	\$-10	Toor actual	
Marbing time:	minutes	teaching three	

- Before students begin the exercise, tell them to read the order of the events in each sentence.
- Work through the first item together. Have students continue to work independently and then compare answers with a partner.
- Bring the class together. For each sentence that includes the past perfect or the past perfect continuous, ask Which event took place first? (1. The plane took off, 2. They left the airport, 4. They canceled the expedition, 5. I locked all the doors, 6. I lost my cell phone, 7. They were walking for an hour.
 8. I was working hard all day.) Then aske
 - Which verb form did you use for the first past event in these sentences? (past perfect: 2, 4, 5, 6; past perfect continuous: 7, 8)
 - Which verb form did you use for the second past event? (simple past)

Point out that the order of past events in a sentence can vary. In item 2, for example, the first event is mentioned first, but in item 7, the second event is mentioned first.

 Point out the alternative simple past tense (last) in item 6. Tell students that in informal speech the simple past tense is more likely to be heard today.

Option: [+5 minutes] Read these sentences or write them on the board. For each one, have students say or write which event happened first.

- When Sam graduated from college, he had won four academic awards. (Sam won four academic awards.)
- By the time I got off the Internet, she had been trying to call me for three hours. (She was trying to call me.)
- Kim didn't go to the movies with Charlie because she had already seen the film. (Kim saw the film.)
- Mark's clothes were dirty because he had been painting the kitchen. (Mark was painting the kitchen.)
- Because I had worked really hard, I took the weekend off to go skiing. (I worked really hard.)

Grammar Practice

Supposed	1-10	Your setual
reaching time:	ettimates	triaching title

 Ask a volunteer to read the words and phrases in the box titled Expressing sequence. Point out that suddenly is used when one event interrupts another event or series of events. For example, I had been sleeping peacefully when suddenly there was a load knock on the door. In the meantime means during the period between coents. For example, The tencie inum will arrive in two days. In the meantime, the climbers will try to stay warm.

Summarize

14

Suggesteri	5:	Voir ethill
anti protai	antipulies.	Maching time:

- Circulate as pairs retell the story and listen for correct use of sequence words. Write down any errors you hear.
- Then bring the class together and go over any occurring errors.

NOW YOU CAN

Suggisled.	510	Your actual
tracking time:	minutes.	tractility time:

Notepadding

- Ask Hune you or has someone you know ever been in a dangerous or frightening situation? What was it? Why was it dangerous or frightening? Tell students to focus on this situation and fill in the notepad.
- If students can't think of a situation, tell them to make one up or use one from a current news story.

😟 Use the Grammar

- Have attudents review the expressions in Exercise D on page 27.
- Then call on a volunteer to read the idioms in the box. Remind them that they know the idiom keep ane's coal from Exercise F on page 27.
- Ask two volunteers to read the short conversation in the speech balloons.
- Tell students to refer to their notepad as they tell their story to a partner, using correct past verb forms for clarity. Encourage the partner to ask questions, following the model in the speech balloon and using sequence words.

EXTRAS (optional)

- + Grammar Sooster
- Workbook: Exercises 3-6
- MySummitLab: Lesson 1

E

Grammar Practice. Look at the order in which the events occurred and complete the sentences with the simple past tense, the past perfect, the past continuous, or the past perfect continuous. Explain which event occurred first.

a new constant and a new state of a second	"First the plane took off."
 (The plane took off. Then they arrived.) The plane had taken off when they arrived 	at the airport.
 (They left the airport. Then the plane took off.) They had left the airport by the time the plane First they left the airport. 	ne took off
 (the plane look of at the same time mey arrived.) 	
When they arrived at the airport, the plane Both actions happened at the same limb. 4. (They canceled the expedition. Immediately the sk	was taking off y cleaned.)
When they canceled the expedition, the sky . First they canceled the expedition. 5. (I locked all the doors. Then I went to bed.)	bereela
I had locked all the doors by the time I	r help.)
 didn't chone for help because I had lost OR its First heishe lost his/her odl phone. (They were walking for an hour. Then they realized When they realized they were lost, they 	
First they were walking for an hour. 8. (I was working hard all day. That's why I was exh- had been working OR had worked	en watking OR had walked for an hour. austed.) exhausted when I went to bed.
Grammar Practice. Read the article on page 28 again. O separate sheet of paper, write the events in sequence.	n a One day Suddarty Then
Summarize. Use your notes to retell the story of the climb	Afterwards

NOW YOU GAN Describe a dangerous or challenging experience

Notepadding. Have you (or has someone you know) ever been in a dangerous or frightening situation? Write notes about it on the notepad.

Use the Grammar. Tell each other your stones in sequence, using correct past werb forms for clarity. Respond and ask questions as you listen. Use idioms from the box.

> "What happened next?" IDfor be a be go be so keep

"Well we had told our family where we were going, so they knew where to look for us." IDIOMS be a little shaky be going out of one's mind be scared to death keep one's coal The location, time, date, season.

NOE

The people involved.

In the meantime

Finally

The danger or fear:

The sequence of events:



Express frustration, empathy, and encouragement


Conversation Snapshot, Read and listen. Notice the conversation strategies.

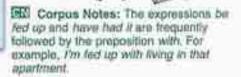
A: I give up!

- 8: What's the matter?
- A: No matter how carefully I eat, my cholesterol just won't come down.
- 8: Well, maybe you just need to give it a little more time.
- A: I've already given it six months! It's starting to get me down.
- 8: I know what you mean. I'd be frustrated, too.
- Rhythm and intonation practice



C Empathy (know what you mean. That must be frontrating discoursions frontrating





B Grammar. Clauses with no matter ...

No matter often introduces clauses in statements that express frustration or encouragement.

No matter is commonly combined with who, what, when, why, where, or the intensifier

how + an adjective or adverb.

No matter who makes the collect, it's always too strong. No matter who makes the collect, it's always too strong. No matter who(m) they eased, the answer was always the same. I can't seem to get it right, no matter what i do! No matter when we call, it's always the wrong time. No matter when we call, it's always the wrong time. No matter where are looked, one couldn't find what she needed. You have to keep trying, no matter how fired you are.

Grammar Practice. With a partner, take turns completing the following statements with personal information.

- 1. No matter how much coffee I drink
- 2. No matter what everyone says,
- 3. No matter who(m) I talk to, ...
- 4. No matter how much money you make, ...

"No matter how much coffee I drink, I con't seem to stdy ownkr."

- 5. No matter how long you live,
- 6. No matter what my parents think,
- 7. no matter what you want.
- 8. ..., no matter where my friends are.

Conversation Snapshot

anguagedownload.ir

Supponent	\$	Your activit
Nucling Write.	minutes	keeching time:

- These conversation strategies are implicit in the model: • Use expressions such as I give up and I've had it to
- got a listener's attention.
- Soften a suggestion with Maybe.
- Use expressions like Linux what you mean to encourage the listener to say more.
- To introduce the topic, write on the board Frustration empority, anceor ogament. Ask What do these words mean? (Ernatration refers to a feeling of irritation because you can't do something you want to. Empathy refers to understanding another person's problems or feelings. Encouragement refers to support you give to help someone overcume a problem.)
- Flave students read and listen to the conversation. Then ask comprehension questions such as: How long has Student A been trying to lineer his cholesterol? (for six months)
 - Is Student A or B feeling frustration? (Student A) Which lines show frustration? (I give up! It's starting to get me down.)
 - Which lines about compatiby? (I know what you mean. I'd be frustrated, too.)
 - Which line appresses encouragement? (Well, maybe you just need to give it a little more time.)
- I tave students read and listen to the expressions of frustration and empathy. Clarify meanings as needed.
- Then have students look at the two pictures. Ask: How is the woman on the left feeling? (sad, upset) How is the woman on the right trying to help? (Sho's expressing empathy and offering tissues.) Why is the man feeling frustrated? (He's been trying unsuccessfully to put a cabinet together.)
- Call students' attention to the conversation strategies highlighted in the model.

Language note: When something gets you down, it makes you sad or depressed. I give up means that I don't want to continue trying to do something. I'm fiel up means that I'm annoyed with a situation and want it to change. I can't take it anymore means that I can no longer bear an unpleasant situation. I'se had it means that I have no more patience to continue in a difficult situation. I can't take it and I've had it are very close in meaning. I'm at my units' end means that I'm upset because I can't solve a problem.

G Rhythm and intonation practice

50ggested		 Your actual ()
teaching time	minutes	Dusching time

- pause briefly after No matter how carifully I eat.
- vuse emphatic stress for I'd in I'll be frastrated, tea.

B Grammar

Soggested	5-10	Your around
teaching time	minutei	leaching times

- Write on the board No matter how surefully I act, my chalasterol just won't cone down. Aak What's another way of saying this? (Possible answer: It doesn't matter how carefully I eat. My cholesterol won't come down.) Write students' suggestions on the board.
- Ask a student to read the two bold points in the Grammar box and then the first example sentence.
 Point to the restatements on the board.
- Call on volunteers to read the remaining example sentences and then say them in a different way. (No matter can be restated as II doesn') matter + who, when, or another question word.) After a student reads the third example, remind students that whom is rarely used in spoken English.
- Ask Can the charges introduced by no matter stand alane? (No. Because they are dependent clauses, they need to be attached to an independent clause,) Point out that a clause introduced by no matter can appear before or after the independent clause. Ask In which example sentences does the clause introduced by no matter come after the independent clause? (examples 4, 7)

Inductive Grammar Charts

Grammar Practice

Suggested	5- minutes	Your actual
teaching time:	Construction of the local distribution of th	feaching tone:

- Restate the sentence in the speech balloon, beginning with the independent clause. (I can't seem to stay awake, no matter how much coffee I drink.) In each item, point out the comma after the first clause, whether II is the independent clause or the clause with no matter.
- Circulate as pairs work and assist as needed. Then ask students to choose one of their statements from items 1 through 6 and restate it, placing the clause with no matter after the independent clause.

Ð.	O Vocabular	У	
	Supported	5-10	Your actual
	Marhinis Linier	minutes	Maching tons

- · Have students skim the Vacabulary and note the phrases they are less familiar with
- · Have students listen and practice. Then bring the class together and answer any questions.
- Tell students to choose one of the phrases and use it. to write a sentence about their own life, following the example. Have students share their sentences. Listen for correct use of the vocabulary items.
- · Have students listen and practice again.



· Vocabulary-Building Strategies

🗐 🖓 Listening

Suggested	10	Tuur actual
tourner time:	minuber	teaching time

- Have students skim the exercise to be sure they understand the answer choices.
- · Have students listen to the conversations and then complete as many statements as they can. Then have them listen again and cincle the remaining statements.
- Play the conversations again and have students check their answers. Have them compare answers with a DATINCE
- Then bring the class together and go over each statement. Play the conversations again and tell students to listen for the sentences that reveal the answers. (1. Well, I wouldn't worry too much about it. 2. But you've got two more days to finish it. So I'll give you some help, OK? 3. Well, you've got to talk her out of it. 4 if that's what he really wants, I'd suggest you encourage him.)
- · Have students look at the photograph. Then ask What do you think the woman on the right is trying to do? Encourage students to use expressions from the Vocabulary in their answers. (Possible answer: She's trying to lift her friend's spirits.]

Language note: Students should be able to complete the exercise without understanding every word. You may want to share the following definitions if students ask about specific expressions. Going through a stage means being at a particular point in the development process. This expression is used to talk about a child's behavior. Go over the edge means go crazy. Daud serious means very serious. Title iumiony out of sonuthing means convince the personnot to do something.

AUDIOSCIIPT

For audioscript, see page ASA.

NOW YOU CAN

Supposed	10-11	Your actual
traching time	Homestern-	Institling filmer:

Notepadding

- Ask a student to read the example career problem. Invite students to suggest other career problems. (Possible answers: My company doesn't allow for advancement. I always have to work late, but I'm not compensated for my time.)
- After pairs complete the exercise, bring the class. together and have students share problems.

Use the Conversation Strategies

- Refer students to the Conversation Snapshot on page 30 to review expressing frustration and empathy. Have them review expressions of encouragement in the Vocabulary on this page.
- Reinforce the use of the conversation strategies; for example, when students express frustration, make sure they sound like they mean it.
- Remind students to start their conversations with an expression of frustration.
- After pairs have created a conversation, invite students to share their role plays. Have the classidentify the type of problem they're talking about.

G Use the Grammar

- After groups give each other advice and encouragement, bring the class together. Ask: Do you usually stick with a difficult problem, or do you
 - give up? What do you do when you get frustrated?

What chiers you up when you're feeling discouraged?

Antiput Joanskii Conversation Prompts

Challenge: [+5-10 minutes] Have students write each

other letters giving advice and encouragement to help deal with the problems they spoke about in their groups. Tell them to include the expressions of encouragement in the Vocabulary. Invite students to read their lettures to the class.

EXTRAS (optional)

- Grammar Booster
- Pronunciation Booster
- Workbook: Exercises 7–8
- MySummitLab: Lesson 2

EXI Corpus Notes: Keep at it occurs more frequently in written English. Stick with it occurs more frequently in spoken English.



O Vocabulary. Encouragement and Discouragement. Listen and practice.

- encourage someone (to do something) My mother always encouraged me to become a dancer. When I was a child, she took me to dance classes and predicted that I would be a star one day.
- cheer someone up / lift someone's spirits It really cheered me up (OR lifted my spirits) when my friends visited me in the hospital. I smiled for the first time in weeks.
- keep at it / stick with it / refuse to give up an At first, I could speak only a few words of French. I kept at it (OR stuck with it OR refused to give up), however, and after some hard work, I was finally able to speak with some fluency.

discourage someone (from doing something) / talk someone out of (something)

I wanted to quit school, but my mother discouraged me from doing it (OR talked me out of it). She thought it was important for me to complete my studies.

let something get to you / let something get you down My boss has been very critical of my work recently. I try not to let it get to me (OR let it get me down), but I am still upset by his comments.

feel like giving up / feel discouraged

I've been a car salesman for six months, but I haven't sold a single car. It just makes me feel like giving up (OR feel discouraged).

C Listening. Inter a Speaker's Purpose. Listen to the people discussing problems. Then listen again and circle the statement that best characterizes each person's advice.

- He's telling his friend

 a not to let it get to her
 b to cheer her son up
- 2. She's
 - encouraging him to get the job done on time
 trying to talk him out of it
- 3. She thinks he
 - a. shouldn't let it get him down
 - (b) should discourage his sister from doing it
- 4. She doesn't think her friend should
- talk her son out of it
 feel discouraged





NOW YOU CAN Express frustration, empathy, and encouragement

- A Notepadding. Look at the categories of problems on the notepad. Then discuss and list typical examples of each type of problem.
- Use the Conversation Strategies. Role-play a conversation in which you encourage your partner to overcome a difficulty. Use the Conversation Snapshot and ideas from your notepad as a guide. Start with an expression of frustration.
- Use the Grammar. In small groups, tell each other about other difficulties you face, using clauses with no matter. Give each other advice and encouragement, using expressions of empathy.

	_
Caroor problems: + best who doese't give crouph ecceptities for employees' echievements	
Camer problems:	-1
Academic probloms:	
Money problems:	
Pamily problems:	
Health problems:	

GOAL

Describe how people confront adversity

Reading Warm-up. Are you familiar with Helen Keller's story? What do you know about her life?

Reading. Read the article. What obstacles did Helen Keller have to face in her life?



For the first eighteen months of her life, Helen Keller was a normal infant who had learned to recognize the voices of her parents and take joy in looking at their faces. Then illness closed her eyes and ears and plunged her into a world of darkness and stience. The illness erased not only her vision and bearing but also, as a result, her power of speech

Keller's life thereafter became a triumph over crushing adversity. In time, she overcame her disabilities and was a full and happy participant in life. She learned to see and hear in her own way, making use of her senses of touch and smeil, and eventsally she even learned to talk. She realized goals on similarly handicapped person had ever achieved — university study, success as a writer, worldwide recognition as a great humanitarian.

Although Keller was able to cope with some of her limitations, her early dilldhood was filled with frustration. She had to hold the hands of other people to learn what they were doing, and she was only able to recognize her parents and their friends by feeling their faces and dothes. She was able to communicate with her family, using signs she had invented to let them know what she wanted. For example, she would pretend to cut bread when she wanted to eat bread. However, communication with her family was one-sided. She wanted to communicate in the same way that her family did but was unable to talk. She expressed this instration in outbursts of anger and bad behavior -- "a wild, unruly child" who kicked, scratched, and screamed was how she later described herself.

Her parents were losing hope — until they found her a teacher. Anne Sullivan, partly blind



Helen Keller playing chess with her teacher. Anne Sullivan

herself, had learned to communicate with the deaf and bind through a hand alphaber. She came to live in the Keller home.

Keller's first lessons were far from encouraging. When Sollivan first arrived, Keller looked for cantly in het bag. When she found none, she kicked and screamed. No matter how often Sullivan used the hand alphabet, Keller could not understand, which only made her fustrated and angry.

One day Sullivan had an idea. She took her student, who was not quite seven at the time, to the water pump and placed one of her hands under the spout while she spelled the word "water" into the other. Later Keller wrote about this experience, "Somehow the mystery of language was revealed to me. I knew then that 'w-a-t-e-r' meant the wonderful cool something that was flowing over my hand. That living word awakened my soul, gave it light, hope, joy, set if free. There were barriers still, it is true, but barriers that in time could be swept away." ł.

Keller's progress from then on was amazing. She and Sullivan became lifelong companions, touring the world together. Keller worked tirelessly for the blind and inspired many other disabled people to similar accomplishments.

Keller once remarked, "I seldom think about my limitations, and they never make me sad. Perhaps there is just a touch of yearning at times, but it is vague, like a breeze among flowers. The wind passes, and the flowers are content."



. Reading Warm-up

			_
Suggested	:5	Your actual	
inertit preidant	minutes	Reaching time	

 Have pairs discuss the Warm-up questions. Then bring the class together and write on the board Helen Kaller. Have students share what they know about her. If no one has ever heard of Helen Keller, inform students that she was a remarkable woman who, although both blind and deaf, triumphed over adversity.

Cultural noter Helen Keller (U.S., 1880-1968) was the first blind and deaf woman to attend college. She was a writer and lecturer as well as an activist for blind people.

Option: To give students more background information on Helen Keller, suggest that they try to see one or both movies made about Keller. The Minucle Warker (1962) deals with Anne Sullivan's struggle to teach the young Helen Keller to communicate. Helen Keller: The Minacle Continues (1984) deals with Keller's college years at Radeliffe and her early adult life. Interested students may also want to use the Internet to do further research about her.

A Reading

Suggested	10-15	Your actual	
Wathing time:	minutes	teaching time:	

- Before students read, have them look at the photo. Ask
 - What are the two women doing? (playing chess) Are you surprised that Helen Keller is playing chess? Explain your momer, (Students may be surprised that Keller played chess because she was blind.)
- . Call on a volunteer to read the title. Ask What do you think this story will be about? (bow Helen Keller overcame the tragedy of her deafness and blindness)

- · Have students read and listen to the article. Call on students to name the obstacles Keller faced and write them on the board. Ask What does a person need in order to operanne such obstacles? (Possible answers: the ability to overcome challenges, frustration, and discouragement; courage; strength; optimism)
- To check comprehension, ask: What causad Helen Keller's blindness and deatness? (illness)
 - After her illness, did she speak? (no) How did she communicate with her family? (with signs. she made up)
 - What frustration did Helen Keller experience as a child? (She wanted to communicate in the same way that her family did-by speaking.)
 - What did her teacher Anne Sudiman Inselt her? (the hand alphabel)
 - Was the hand alphabet awy for her to learn? (no)
 - What word helped Helen Keller begin to understand the hund alphabet? (water)
 - What goals did Keller realize in her life? (university, study, success as a writer, and worldwide recognition as a humanitarian)

Have students read the article again.

Challenge: [+10 minutes] Have students mead the quotation at the end of the article. Then tell them to write a paragraph responding to it. They can apply the quotation to their own life or to someone else's situation, or they can comment on how the quotation applies to Helen Keller's life. Have students share their paragraphs with small groups.

TA-save Reactly

- + Reading Strategies + Reading Speed Calculator
- Extra Reading Comprehension Questions
- Reading Glossaries

Summarize Suggested 10 Year satual teaching time teaching time

- Have a columteer read the quotation. Ask Based on the quotation, what kind of outlook on life do you think blom Keller had? (Possible answers: positive, optimistic, courageous)
- If necessary, tell students to refer to the article on page 32 to review details of Helen Keller's life.
- · After pairs complete the chart, bring the class
- together and have students share their answers.

Draw Conclusions

1111111111111111111111			
Suggment	3-10	Tool Actual	
teaching time:	manulms	Teaching time:	

- While students discuss the questions in groups, circulate and assist as necessary.
- Bring the class together and discuss the answers. Then ask What are the benefits of having a character like Helen's? (Possible answer: One can overcome suffering and obstacles.)

Option: [+5 minutes] Have a student reread the quotation from Michael Jordan on page 26. Ask How does Helen Keller's experience illustrate this quotation? Have pairs or groups discuss. (Possible answer: Some people would not have been able to handle Helen Keller's situation, but she refused to give up. She achieved more than any handicapped person had ever been able to.)

Challenger [+10–15 minutes] Following the discussion, have students write a short estay explaining what Helen Keller's life teaches us about confronting adversity. Have pairs exchange papers and suggest changes or additions. Ask volunteers to share thrir essay with the class.

NOW YOU CAN

Suggened	15-20	YOUR BUTLIE
wathing time:	minutes	traching time

Biscourse Strategies

Notepadding

- Ask a student to nead the list of adversities in the Ideas box. Have students think of someone who have faced one of these types of adversity or another kind of obstacle. Tell students that the person can be someone famous or someone in their own family or circle of friends. Ask Do you think this person law a character like Helen Keller's?
- Circulate and asalst as needed while students write notes.

D Pair Work

- Give students a few minutes to organize their notis before they tell their partners about the people they chose.
- Circulate and encourage students to ask questions about the people presented. For example, How do you think the person's attitude affected the way he or she faced the adversity? How do you try to help this friend or fundly member?

Discussion

- Bring the class together and call on students to share how the person they chose confronted adversity. Have students compare how different people contront adversity.
- As students answer the second question, write their ideas on the board.
- Ask What kind of attitude or character do you think is most helpful in apercoming obstacles?

Option: [+5–10 minutes] Have students use the prompts on the notepad in Exercise A Notepadding to take notes about advenity they have faced in their own lives. Then have students write a paragraph about the experience. Students can share paragraphs with a partner.

EXTRAS contenall

- · Workbook: Exercises 9-10
- MySummitLab: Lesson 3

Summa

S

D

Helen Keller
h-he-overcame them
cate through a hand alphabet nsee of touch and simell and even

Draw Conclusions. Using Information from the text and your own ideas, discuss the questions.

- What do you think there was in Helen Keller's character or experience that enabled her to be successful in her life?
- 2. What does Keller's life teach us about confronting adversity?

NOW YOU CAN Describe how people confront adversity

Notepadding. Frame your ideas for the discussion. Think of a person who faces (or has faced) adversity. Write discussion notes about the person.

IDEAS

- · Overcoming illness or a physical handicap
- Pacing racial, ethnic, or sexual discrimination
- Coping with the effects of a natural closater.
 Experiencing political instability or war.
- Lacking money, education, or support

Steps taken to overcome it:

The person's attitude:

Type of adversity:

Namet

What can be learned from this person's experience?

Pair Work. Tell each other about the people you took notes about. As you listen, ask questions to find out more.

Discussion. Generalizing from your notes and the Pair Work, how do people differ in the way they confront adversity in their lives? What do people who successfully overcome obstacles have in common?



Word Skills. Using Parts of Speech. Study the three different forms of each word. Check the meaning of unfamiliar words in the dictionary.

noun	adjective	adverb
pravery	brave	bravely
confidence	confident	confidently
courage	courageous	contralisionaly
fearlessness:	teartess	fearlessly
generosity	generous	generously
heroism	heroic	neroically
pride	proud	proudty
wittingness	willing	Willingly?

Listening. Activate Word Skills. Listen to a news report. Then complete each statement about the story, using a word in the correct part of speech from the Word Skills chart. Compare your answers with the class.

- Seol's decision to go back to the plane wreckage was very ______courageous
- Although aware that the airplane could explode at any moment, Seol <u>fearlessly</u> returned to the plane again and again to rescue wounded passengers.
- Seol's boss was proud of him for his brawery .
- The story suggests that anyone, even an apparently ordinary person, is capable of hubble acts.
- Seel's worms to risk his life to save others was extraordinary.
- Frankly, I'm not _______ flat I could do what Seel Ik Soo did.

C Listening, Listen to Summarize, Listen again and write a summary of the report. Include as many details as possible. Seek is Sop, a twenty-live-pear-old tour guide from Korea, was living home with a group of tourists from China when his plane created wto a mountaintup, willing more than \$20 passengers. Seel survived. He crewled through a tole in the plane and escaped the heard other people inside the plane calling for help, so he want back and carried as many as ten survivers to sufely. He tore this shirt into bandagest for the recundent and used my belt to bind a man's bedy biseding lep.

Answers will vary.



Seoil IX Soo after the crash

The plane wreckage

B Q Listening

Suggested	5-10.	Your actual
tractiling Time:	minutes	teaching time:

- Have students look at the two photos on the page and read the captions. Tell students that they are going to learn about a man's heroic act after a plane crash.
- Tell students to look at the sentences and decide if each missing word should be a noun, an adjective, or an adverb. (1. adjective; 2. adverb; 3. adjective, noun; 4. adjective; 5. noun; 6. adjective)
- Have students listen to the news report and complete the sentences. If an answer is an adjective or an adverb, tell students to circle the word it modifies.
- Bring the class together and go over the answers. (1. courageous: decision; 2. fearlessly: returned; 3. proud: boss; 4. heroic: acts; 6. confident; f)

G G Listening

Suggested	10	Your actual	
texching time-	minutes	teaching time:	


- Have students listen to the news report and take notes for their summary.
- After students write their summary, have them listen again to check their information and add any details they may have overlooked.
- Have pairs exchange summaries. Circulate while students work and answer any questions.
- Bring the class together and go over common errors. Then have students listen again for words from Exercise A. (heroic, courage, heroically, proud, fearleasly)

Option: [+10 minutes] Tell students the source of the nows report: http://www.time.com/time/asia/ features/heroes/seol.html. Encourage interested students to learn more about Seol Ik Soo and report their findings to the class.

Challenge: [+10 minutes] On the board, write these questions: I. How would you have acted in Seel's situation? 2. Do you think you would have done what Seel did? 3. What makes a person act hurajoally? 4. Where does this kind of courage came from? Have students write a paragraph summarizing their answers. Then bring the class together and have students share.

AUDIOSCRIPT

For audicscript, see page AS4.



Word Skills

anguagedownload.ir

Suggested	5-18	Tour actual
Maching times	minutes	Teaching time:

- To introduce the topic, write the following words on the board: noun, odjective, advarb. Review each part of speech. (A noun names a person, place, thing, or abstract idea; nouns can be concrete—people, places, and things—or abstract—an idea, emotion, feeling, or quality you cannot touch. An adjective describes a noun. An advert describes a verb, an adjective, or another adverb.)
- After students listen and practice, have students focus on the nours. Ask Are these nouns concrete or abstract? (abstract)
- Clarify the meaning of any words students ask about. Then ask What do all these words have in common? (Possible answer: They can all be used to discuss people who have had difficult or challenging experiences or have overcome adversities.)
- · Flave students listen and practice again

Language note: Ilratery is the state of being able to face danger without fear. Confidence is a belief that you or someone else can do something well. Courage is the state of being able to control fear in dangerous or difficult situations. Fearlessness is the state of not being afraid. Generosity is the willingness to give money, time, or other things to help someone. Heroism is the state of being very brave or courageous. Frisk is the feeling of satisfaction when you or someone you know does something good. Willingness is the state of being happy, ready, and able to do something.

Option: [+5-10 minutes] Photocopy and distribute the following sentences, or write them on the board. Tell students to close their books, and then call on volunteers to identify the part of speech of each underlined word.

- The volunteers were praised for their heroic actions during the emergency.
- We have <u>confidence</u> that Jane will pass her entrance exam.
- 3. The soldiers fought courageously in the war.
- The climbers were <u>brave</u> when they were stranded during a snowstorm.
- The woman <u>generously</u> dedicated all her free time to working at the animal sheller.
- 6. Her willingness to help impressed her manager.
- Bill's parents were proud of his volunteer work in the community.
- The firefighter <u>fearlessly</u> entered the burning building.

(Answers: 1. adjective, 2. noun, 3. adverb, 4. adjective, 5. adverb, 6. noun, 7. adjective,

8. advetb)



A Notepadding

- On the board, write heroism. Have students brainstorm things that come to mind when they see this word. (Possible answers: courage, bravery, willingness to risk one's life) Write students' responses on the board.
- Have pairs complete their definition. Then bring the class together and have students share. Discuss any significant differences in definitions. Refer to the list of responses on the board as applicable.
- Then invite a student to look up hereisw in a dictionary and read the definition to the class.

B Discussion

- To preview, have students look at the photos and ask volunteers to read the captions. Ask students to share what they know about the three people.
- While students read the profiles, create a three-column chart on the board. Write each person's name at the top of a column. Have groups discuss the question and suggest ways in which each person is a hero. Write students' suggestions in the chart. Note: the threecolumn chart appears on ActiveTeach. You may want to copy and distribute charts for students to work on individually.
- Then ask Which adjectives from Exercise A could you use to describe these people? Write the adjectives in the chart under the appropriate name(s).

Language note: Heroinv is a femirine form of hero. Generally, however, a neutral form is preferred chairperson, for example, rather than chairman or chairmoman. Sometimes the traditionally masculine form is used for both men and women—hero, or actor rather than actress.

Culture note: <u>Malden Mills</u> is located in Lawrence, Massachusetts, in the northeastern U.S. Henry Feuerstein founded the company in 1906, and it has remained a family-owned business. <u>Václav Havel</u> was born in 1936. He remains an important intellectual and political figure. Option: [+5-10 minutes] Have students use the answers to the following questions as a basis for a class discussion: How did Aaron Feuerstein treat his untkers after the fire? (He kept all employees on the payroll with full benefits for three months.) How do you think this helped his company in the long run? (Possible answers: Company morale was high. People were grateful. They returned to work and worked harder than ever.) What might have happened if Feuerstein had not kept the unrkers on the payroll? (Possible answer: He might have lost a lot of workers who had to get jobs elsewhere.) Do you think must businesspeople do things because they are "the right thing to do"? Why? Why not? Have students give examples.

Presentation

- Refer students to Exercise A on page 34. Remind students to use correct forms of the words in their presentation.
- When students have completed their preparation for the presentation, have them practice presenting with a partner.
- Poll how many students chose to write about each person. Invite students to explain their choices before presenting to the class.

Challenge: [+5-10 minutes] Divide the class into three groups and assign each group one of the heroes discussed on this page. Tell each group to find out additional information about this person to present to the class.

Project: Have students reread their definition of hereism in Exercise A Notepadding. Then tell them to think of a person they consider a hero. It can be someone famous, a friend or acquaintance, or a family member. Tell students to write a paragraph about this person, including words from Exercise A on page 34. Have students bring in pictures of their hero. Create a class poster with the photos and descriptions of the heroes.

· Graphic Organizers

EXTRAS (optional)

- Workbook: Exercises 11-13
- MySommitLab: Lesson 4

NOW YOU CAN Discuss the nature of heroism

A

B.

Notepadding. Frame your ideas for the discussion. With a partner, discuss and write a definition of heroism. Use words from the Word Skills chart.

Heroism is

Discussion. Read the three profiles. Would you call each of these people a hero, based on the definition you wrote? Why or why not?

Maiden Mills, which makes fleece, a fabric used in sweaters and jackets, burned to the ground in 1995, Aaron Feuerstein, the owner of Maiden

Auts, spent millions of dollars of his own money to heep all 3,000 employees. on the payroll with full benefits for three months until Malden Mills could ne rebuilt. Feuerstein, a desinous man who believes shat his responsibility goes beyond just making money for investors in his company, said, "I have an equal responsibility to the community," He added, "I think it was a wise business decision, but that isn't why I old it. 1 did it because it was the right thing to do."



The 1995 fire that barned must of Mabden Mills to the granted could have put 3,000 propie out of erock. But some Aprop Tenerciels refused to let that happen.

tzech playwright and cost AVaclay Havel was a leader of the movement to establish a democratic Czechoslovakia, In 1968, after opposing the Soviet invasion of Czechoslovnice. Havel's plays were banned, his nessport was taken away, and he was imprisoned three times - spending a total of aimpet tive years in prison. In spite of this, Havel ramained an activist, and when the Soviets left in 1989, he was elected president of the Czech Republic Havel two spent his entire line ngenking the truth, even at great personal risk.



Vaclas Havel opposed Soviet rule of Carchoslovakia and led the struggle for democracy.



60-year-old hero Alicia Scrohan rescued her friend from the jaws of a glant saturater crocodile like this one.

O n October 11, 2004, while camping in Queenaland, Australia, Alicia Sorohan awoke to the sound of somesoe screaming. Rishing out of her tent, she came across her triend Mike Kerr in the mouth of a 14-foot (4.2 m) saltwater crocodile. The 60-year-old grandmother immediately pumped on the back of the giant crocodile, which dropped Kerr and attacked her, biting her in the face and arm. When shot

and killed by another member of the group, the crocodile had Sorohan's arm in its mouth and was dragging her into the water. Sorohan and Kerr both survived the incident, though both had serious injuries. Family members of the victims, in abock after the horrible attack, said that Sorohan's bravery had been antorishing. "She deserves an award of some kind," said Wayne Clancy, her son-in-law.

Presentation. Choose one of the people in this lesson. Summarize details from the person's life and experiences. Explain how the person's experiences and actions make him or her a hero. Use words from the Word Skills chart.

Writing: Narrate past events logically

Using Adverbial Clauses and Phrases to Clarify Time Relationships in a Story

REMEMBER: Adverbial clauses are dependent clauses that contain a subject and verb and modify the time relationships of actions within sentences. They are always connected to an independent clause.

Adverbial clauses can be reduced to adverbial phrases when the subject of the independent clause and the adverbial clause are the same. Adverbial clauses and phrases help clarify the time relationship of events.

Allverthal clauses

When I fell off my bike, I hurt my back.

We saw a bear while we were hiking.

Before I left, I sent my parents a letter.

After I had shared my news, I felt better.

Reducen to educribial phreses

Falling off my bike, I hurt my back. We saw a bear while hiking. Before leaving, I sent my parents a letter. I felt better after having shared my news.

Be carefull When the subject of the adverblal clause is different from the subject of the independent clause, it should not be reduced.

Whenever someone tried to help me, I refused.

Kyle and I were close friends until he lied to me.

We told her the plan as soon as she arrived.

Punctuation note: When adverbial clauses or phrases appear before the independent clause, they are usually followed by a comma. When they appear after the independent clause, they are not preceded by a comma.

Before I left, I sent my parents a letter. / I sent my parents a letter before I left.

Prewriting. "Freewriting" to Generate Ideas.

- Choose a topic. On a separate sheet of paper, write, for five to ten minutes, all the details about the topic you can think of.
 Write quickly. Do not take time to correct spelling, punctuation, verb forms, time order, etc.
- Read what you wrote. Choose ideas you would like to develop and put them in logical order.
- Writing. On a separate sheet of paper, tell your story. Use adverbial clauses and phrases.

Self-Check.

- Is the sequence of the events in your narrative clear and logical?
- Did you use correct punctuation?
- Did you use correct past verb forms?

Topics

A datigerous, ingitiering, or exciting perional experience An obstacle you or someone you know had to evercome

WRITING MODEL

While camping with my friend Eric last summer, I had some scary neighbors – bear cubs! In books and on TV, they are cute creatures. However, when they are steps away from you, it is a different story

One morning, when eating a snack by my tent, I heard a rustling noise behind me. I thought it was Eric until I turned around and saw a bear trying to open a garbage can. I tried to remember the different rules for scaring away bears. But before I could do anything, the bear noticed the apple I was holding in my hand ...

Writing

Suggested	20-25	Your estual
Hing Simpl	michiles	Assching time

Using Adverbial Clauses ...

- Make sure that students understand that narrate means tell or describe.
- Ask students to read the explanations above the two charts and the example sentences in the charts.
- Ask the class how the adverbial phrases are different from the adverbial clauses. (When an adverbial clause is reduced to an adverbial phrase, there is no subject and the form of the verb changes.)
- Have students read the Be Careful! explanation and example sentences. Ask When can you reduce an advertial clause to an adverbial phrase? (when the subject of the independent clause and the adverbial clause are the same) When can't you reduce an adverbial clause? (when the subjects are not the same)
- Ask a volunteer to read aloud the punctuation note. Ask When is it OK to use a commu with adverbial clauses and phrases? (when the clause or phrase comes before the independent clause)
- Remind students that sequencing words and phrases (First, Next, Then, After that, Finally) and prepositional time phrases (on Fridays, in May, from January to May, at 8:00, By January, During that time) are two other ways to clarify time relationships.

• Extra Writing Skills Practice

Prewriting

- Ask a student to read the choices in the Topics box, and have students choose the one they will write about.
- If students need help to get ideas flowing, work with them individually and prompt with questions. For example, for the first topic, ask When did this experience happen? Whe was involved?
- After students "freewrite," tell them they can use numbers or other symbols to order their ideas logically.

Writing Model

- Have students read the Writing Model to themselves. Tell them to notice the different past verb forms.
- Have pairs point out to each other the prepositional time phrases (last summer, One morning) and advorbial time clauses. (when they are steps away..., when eating a suack..., until 1 turned around ..., before I could do anything ...)

U Writing

- Before students begin writing, refer them to the Grammar box on page 28 to review past forms and to the box on page 29 to review sequence words.
- Tell students they can provide additional information even if it ian't in their freewriting notes. Remind students to use the tools discussed to clarify the order of events.

Self-Check

- After students read the Self-Check questions, tell them to correct any problems in their writing with sequencing, punctuation, and past verb forms.
- Then have students exchange stories or read their stories to the class.

Review

🖸 🞧 Listening

Suggested	10 minutes	Your actual teaching time:	
-----------	---------------	----------------------------	--

- To introduce the topic, review different problems people might have, such as health problems, career problems, or family problems. Elicit a sentence with No matter to illustrate one of the problems students name. For example, No matter usual 1 do, 1 can't lose any weight.
- Have students listen with their books closed to the descriptions of the three problems.
- Then have them look at the names and photos. Have students need the task before they listen again and complete the exercise. If necessary, allow students to listen again to review each person's problem and make sure their summary sentences are applicable.
- Go over the No matter sentences as a class. Have students compare the different responses they provided.
- · Then ask:
 - What type of problem does Felix Tan have? (a work or career problem) Robert Restor? (a health problem) Eva Garcia? (a personal or family problem) Which problem do you think is the most serious? The least serious? Why?

Option: [+5-10 minutes] Tell pairs to create a brief description of a problem, following the models in the Listening Comprehension. Have students read them to the class and invite students to summarize each person's frustration with a sentence beginning with No matter.

AUDIOSCRIPT

For audioscript, see page AS4:

Complete this excerpt ...

Suggested	10-15	Voor attud
tasching time:	minutats	teaching time

- Refer students to page 28 to review past forms, if necessary. Encourage students to study the context of each sentence carefully. Point out that more than one past form is correct in some sentences.
- After students complete the excerpt individually, have them compare answers with a partner. Bring the class together and go over the sentences that have more than one possible completion. (6. had understood, understood; 9. hoped, had hoped, had been hoping, was hoping; 13. had been working, had worked; 18. had destroyed, destroyed; 19. was working on, had been working on)

Language note: Tell students that in spoken English, the past perfect is bring used less frequently. The simple forms are being used more and more and can no longer be considered incorrect. Culture note: Vaudeville was a kind of theater entertainment that was popular from the 1880s to the 1930s. A vaudeville show included many different short performances such as dancing, singing, and scenes from plays.

Option: [+5 minutes] To emphasize the past forms, have students take turns reading the sentences in the exercise aloud to a partner or group.

Challenge: [+5 minutes] Have students skim the excerpt and underline sequence words, prepositional time phrases, and adverbial time clauses. (After Helen Keller's graduation; by 1918; While Keller was performing; While Keller and Sullivan were touring; After this; since 1914; in 1936; While Keller was abroad; not finished yet; not long before) Go over in class and answer any questions.

Write what you would say ...

Suggested ching bitter

- Refer students to pages 30 and 31 to review expressing frustration, empathy, and encouragement and clauses with No matter.
- Give students an example: No matter have hord it is, don't give up. Your health is very important. Ask students for situations in which this response would be appropriate. (Possible situations: A friend is trying to stop smoking. A co-worker is starting a new exercise program.)
- Have students complete the exercise and then bring the class together. Have students share their answers. Compare the different responses and poll the class for the most encouraging statements.

Option: [+3-10 minutes] Have pairs use one of the items from Exercise C as a starting point for a conversation. Then have pairs role-play their conversations for the class.

EXTRAS (optional)

- · Workbook: Page 36
- Complete Assessment Package
- ActiveTeach:

Summit TV Video Program and Activity Worksheets Printable Audioscripts "Can-Do" Self-Assessment Charts Workbook Answer Key

 MySummitLab: Writing

> Summit TV Video Program and Activity Worksheets Achievement Test 3

Preview

ActiveBook: Myeriater

grammar - vocabulary - listening reading - speaking - pronunciation

CLISTENING. Listen to the descriptions of difficulties three people are having. Then listen again to each description and use a clause with <u>no matter</u> to write a sentence summarizing each person's frustration.

Answers will vary, but may include



Robert Reston No multar what he does, his blood pressure just won't come down.



1

з

Felix Tan No matter how often he asks for

holp, his boos ignores his requests.

9

Eva Garcia No studier where she looks, she just can't find the right pilt for her humberd.

Complete this excerpt from a biography of Helen Keller, using the simple past tense, the past continuous, the past perfect, or the past perfect continuous. In some cases, more than one answer is possible.

After Helen Seller's graduation with horses from Badelills College, she and Anne Sullivan (make) a good hyng from their lectures around the world. Keller (make) a good hyng from their lectures around the world. Keller (make) a good hyng her experiences and beliefs, and Sullivan (hterprethod) (apeak) of her experiences and beliefs, and Sullivan (hterprethod) (a) what she said, sentence by sentence. However, by 1918, the demand nod drivingshed OP (thromshed) for Keller's loctures (a) (dminish) considerably, so they starting (start) a vacable show that demonstrated how Keller (a) (action of the word 'water' for the first time. While (b) was performing (make a firm about her life. Keller (scoppied) (accept), (b) the film was not the success she (Site bolw) (hope) hit.	an illness that (if) (severe) her unable to speak above a (i) (ii) (above, ind beauty working OR haid worked whaper. After this, Polly Thompson, who (working OR haid worked for Keller and Bullivan is a socretary since 1914, foot on (iii) (iii) the role of explaining Keller to the these public. Suffixer and socretary since for the these public (iii) (ii
While Keller and Sullivan were touring(jour) the world with their vandeville show Sullivan (come down with)	long below the had now item the entire hook. 9. fund hoped OR hoped OR had been hoping OR was hoping 19. fund been working DR was working

Information source: www.mib.org.uk

Write what you would say in each situation, using an expression of frustration, empathy, or encouragement. Answers will vary, but may include:

You terret to uncouncer to manage to stick to a d

1. You want to encourage someone to stick to a diet, for medical reasons-

(YOU) Keep at III OR Stick with III OR Don't give up! OR Maybe you just need to give it a little more time.

2. A friend is having marital difficulties, and you want to cheer him up.

(YOU) Don't let it get to you! OR Don't let it get you down.

You want to express frustration to a classmate about a project you're having trouble with.
 You
 I give up! OR I'm fod up! OR I've had it! OR I can't take it anymoral OR I'm at my with end!

 A co-worker tells you about difficulties she's having at work, and you want to let her know you understand how she feels.

(YOU) I know what you mean. OR That must be discouraging. OR That must be frustrating

Personality and life

Topic Preview. Look at the catalogue of self-help workshops. Which workshops seem the most or least interesting to you?

Dedicated to helping you reach your goals

UPCOMING EVENTS

Get Organized Now Discover bow getting organized can help you increase your productivity many times over. Learn practical tips that will help you start putting your life in order today! May 4, 2:00–2:00 n.m.

Say Good-bye to Procratination

Don't put off till tumoriuw what you could do today! Eliminate time wasters. Easy to apply strategies that will get you using your time more efficiently than ever! May 4, 3:00-6:00 r.m.

Maker R Happers You've got big dreams, but you don't know how to get there? Discover how to achieve success by taking small, realistic steps that will help you reach your godh! May 5, 7:00–8:00 s.m.

Feat Like a Glampion Find out how you can turn low scores into megascores! Tips from the experts will help you overcome test taking jitters and

Achieve success. May 5, 8:00-9:00 a.m.

Boost Your Self-Esteent Dayoulack

self-confidence? Discover the causes of low self-esteem and what you can do about them Learn a sample and effective technique you can perform daily to turn your life around! May 6, 7:00–8:00 r.u.

Bite Your Tongunt: Hate your boss? Caw's stand your co-workers? Learn how to get along with people and manage difficult relationships with six essential techniques for handling anger successfully.

May 6, 8:00-9:00 r.m.

Sudentary No More Are you a hopeless couch potato? Get out of that chair and get active today! Develop an exercise program that not only works but motivates you to stick with it!

May 7, 5:00-9:00 A.M.

End to Insommia Having trouble sleeping? Finding it hand to get through the day with your eyes open? Identify the causes of your sleep problems and learn new techniques for coping with them. May 7, 7:00–8:00 e.m.

FEATURED SPEAKERS



"Get Organized Now" Carl Hermandez, Joshner Herding Your Erkernia Zoni

> Say Good Lyse to Proceedination

Rid Huiden, CCD.

Manue Industrias



Make IT Happen' Kuren Kringle (Ph.D., wither, Scient Esterial Inder for Science



Test Like a Champion Kata Yang, Director, Harley Teteling Contro

Express Your Ideas. Which workshops might be useful in the following situations? Discuss with a partner and explain your choices.

- You're thinking about applying for a new position, but you're not sure you're smart enough.
- You often get into arguments with people at work.
- You've always wanted to find a job overseas, but you're not sure where to begin looking.
- Because your desk is such a mess, you sometimes have difficulty finding important files and information.
- You have trouble getting started on big projects.

38 UNIT 4

GOAL After Unit 4, you will be able to

- Bescribe your shortcomings-
- 2 Talk about ways to manage stress
- 1 Diacutt now you handle anger
- 4 Describe your values

UNIT

Personality and life

A Topic Preview

Suppressing -	10-25	Your actual
investifying thereit	minutes	Tractiling limit

- To introduce the topic, write on the board self-fully workshop, Ask:
 - What is a unreadup? (a short intensive course that focusies on a specific topic)
 - What is a self-help workshop? (a short intensive
 - course that teaches participants how to improve themselves in some way)
 - Have you coer attended a self-help workshop?
 - What did you learn during the workshop?
- Have students individually read the catalogue, including the section on featured speakers, and circle the workshops they might like to take. Then have groups discuss the Topic Preview question and give reasons for their answers.
- To check comprehension, ask: Which workshop would someous attend to learn how to manage auger? (Bite Your Tongue!) Who is the featured speaker for the workshop called Make II Happen? (Karen Kringle) Which workshop can help motivate participants to
 - exercise regularly? (Sedentary No More) What will Kate Yang spate about? (test-taking tips) What is her pb? (director of Harley Testing Center) Which workshop should someone who has low selfconfidence attend? (Boost Your Self-Esteem)
 - Which speaker has written a book about efficiency? (Carl Hermandez)
 - During which month are the workshops taking place? (May)
- As a class, have students look at the workshop descriptions for flite Your Tongue! and End to Insomnia. Point out the condensed questions: Hate your boss? Having trauble slopping? Finding it hand to get through the day with your eyes open? Explain that dropping the subject and he or do is frequent in informal English and in advertising. Ask a volunteer to express the first question in the traditional way. (Do you hate your boss?) Then tell students to write the remaining condensed questions in the traditional way. Share answers as a class. (Are you having trouble sleeping? Are you finding it hard to get through the day with your eyes open?)

Language note: Procrastinuition is postponing doing something that you should be doing. Don't put of till tomorrow what you could do tailay is a proverb that advises against procrastinating. Mega is a prefix that means large. Jitters is an informal word for nervourneis. Bite your longue is an idiom that means he quint, keep yourself from speaking. Sedentary means used to sitting and not being active or doing a lot of enercies. A couch potato is a slang term for a sedentary person who spends a lot of time watching TV. Informia is chronic difficulty sleeping.

Option: [+5 minutes] Ask Which workshop would you be qualified to ron? Invite students to suggest themselves as a workshop leader by describing their qualifications such as a job that relates to the workshop, a book he or she has written, or previous experience leading or taking a similar workshop.

Challenge: [+10 minutes] Have pairs create a title and description for an additional self-help workshop, following the models in the catalogue. Then have pairs present their descriptions. After each presentation, ask Who would be interested in attending the workshop?

Express Your Ideas

Suggested	5-10	Yoor actual
teaching biner:	insingutura.	teaching tenet

- Call on volunteers to read the situations. Then have pairs discuss the situations and match them with the appropriate workshops.
- Bring the class together and call on pairs for their answers and explanations.
- Then start a class discussing by asking Have you ever been in one of these situations? Do you think taking a workshop would have been helpful? What else might have been helpful?

Sound Bites

Suggested	0.0	Vitur actual	
waching time:	minufies	feaching time	

- Before students read and listen, have them look at the photo and read the caption. Ask:
 - When do you think these people are? (in an office) What can you tell about the situation from their body language? (The woman, Caria, is angry at the man, Phil. He's feeling defensive.)
- Point out that the conversation is between two colleagues, Meg and Pat. They are talking about Carla and Phil, their co-workers shown in the photo. Then have students read and listen to the conversation.
- · To check comprehension, aslo
 - Who are Meg and Pat talking about? (their co-workers Carla and Phil)
 - Why are the teamen talking about them? (because Carla and Phil are making a lot of noise; Carla is yelling at Phil)
 - Is Phil good at keeping secrets? (No, he's a gossip.)
- Call on a student to read Meg's second line about Carla. Ask Which workshop int page 38 could help Carla deal with her problem? Why? (Bite Your Tongue! She can't manage her anger.)
- Have students read and listen to the conversation again.

Language note: Shume on you is an expression that means you should be ashamed of yourself.

Challenge: [+10 minutes] Have pairs continue the conversation for two to three more exchanges. Tell students they can also include Carla and Phil in the ronversation. Invite pairs to read their conversations to the class.

Paraphrase

Suggetted	5-10	Your actual
teaching Dritti	minutes	looching lime:

- After pairs complete the exercise, bring the class together and have students share their answers. Write the different ways of saying the statements on the board.
- Have two volunteers read the conversation in Exercise C, replacing the six selected statements with other ways of saying them.

Option: [+5 minutes] Have pairs create short conversations using the idioms and expressions from Exercise D. For example, A: What's wrong with Jack⁹ B: Ha's really ticked off at his bass. He just found out he tas to work this weekend. Ask pairs to share their conversations with the class.

Think and Explain

Soggesteil	5	Your actual
teaching time:	minutes	lawthing lame:

- After pairs answer the questions, bring the class together and ask:
 - Does Pat tell Meg where Carla was offered a job? Why or aiky not? (No, because she doesn't feel comfortable talking behind Carla's back.)
 - Who do you think is more of a gossip—Meg or Pat? Why? (Meg, because she gossips about Phil to Pat and wants Pat to share the details about Carla's job offer.)
- Then have students share their predictions about what will happen next.

STARTING POINT

30	Visur actual
nimuten	teaching time:
	10.0017

 Have a student review the list of workshop topics in Exercise A. Ask Which workshop deals with malulity to follow through? (Make It Happen) Which data with setting angry analy? (Bite Your Tongsel)

Pair Work


- Encourage students to provide specific examples as they discuss possible consequences of the problems. They can use examples from their own lives if they are comfortable talking about themselves.
- Then bring the class together and ask Do you think a one-hour workshop might help someone with one of these problems? Why or why not?

EXTRAS (optional)

- Workbook: Exercises 1-4
- · MySummitLab: Preview

ESSON PLAN

				and the second se
comfe	while adding the expressions formus Notees. The expressions while occur with about the same in English.	not fixel comfortable and not I frequency to both spoken as	nd in .	a harrison and the second
	Sound Bites. Read and liste tween two colleagues.	n to a conversation	100	
MEG: W PAT: Ca MEG: O She na about PAT: We MEG: Bi What i PAT: Shi New jo MEG: Ni PAT: He Now t	hat's all that racket? na. Yelling at Phil. She's really to h, Carla's always ticked off about reds to get hold of herself. Wha	t's she so angry and et. Everyone knows e tell him? she'd been offered a taking it. g behind her back.		
	 raphrase. Read the conversation say each of these statements a series view, but may occure. "What's all that racket?" what is all that racket?" What's all that racket?" "She's really ticked off at highly be needs to get hold of highly needs to same down. "Well, it seems she confider She told Phil scratting turns. "Everyone knows what a get hold of highly reads hold with a get hold of highly needs hold here and her	nother way. im." erself." d in Phil." ossip he is." isbout office people's ergole in subg behind her back.		
and As 1 2 3	nk and Explain. With a parts support your answers with info . Why is Carla mad at Phi? . Why do you think Pat says, . Why do you think Pat says, . What was Carla's secret? . What do you think will hap because Meg card? Phi a group him.	section from Sound Bites. "Shame on you!" to Meg? section next? Amount and some	"Carla's yell ticked off a	ing at Phil. She's always bout something."
STAR	TING POINT			
PairV	Vork, Discuss the possible con	sequences of each of these	problems in a pers	on's life.
	Disorganization	Low self-	esteem	Procrastination
	Getting angry e	asily	Poor test	-taking skills
1		A sedentary li	festyle	Insomnia



GOAL

Describe your shortcomings [H2] Corpus Notes: Other common collocations with the same

meaning as just the opposite include the exact opposite and the very opposite. However, just the opposite is the most frequent.

- A Conversation Snapshot. Read and listen. Notice the conversation strategies.
 - A: You know what my problem is?
 - B: What?
 - A: I'm a perfectionist. Nothing is ever good enough for me. It's a pretty negative attitude to have.
- SE B: Really? I'm just the opposite. I don't think I'm critical enough!
 - A: Wouldn't it be nice if we could reach some kind of happy medium?
 - Rhythm and intonation practice

Comparing oneself with others

That's my problem, ton First loke that myself.

Me too:

I'm just the opposite." Feb cost 5xe 17km. Not me.

Shifting emphatic ethics.



10 Vocabulary. Problematic Attitudes and Behaviors. Listen and practice.

be a perfectionist insist that things be done perfectly. whether by oneself or someone else

be unable to say no agree to requests for help too easily. even when one doesn't have the time to fulfill them

have a negative attitude never consider the good aspects of a situation, only the bad ones

wait until the last minute delay the things one needs to do because one finds them hard or unpleasant

take on more than one can handle accept more responsibility than one can realistically deal with

overreact to things respond too strongly or emotionally when there's a problem

Q Listening, Associate Words and Ideas. Listen to the descriptions of workshops from the Executive Training Center. Then complete the statements about each workshop, using the Vocabulary.

- wait until the last minute Monday's workshop will help people who always learn how to manage their lives and work better.
- performaniate 2. Tuesday's workshop is for
- take on more than you can handle 3; If you always you will get help in Wednesday's workshop.
- over mant to things. 4. The workshop on Thursday is designed for people who
- have a regative attitude 5. Those who will get some training in altering their views on life.

C Listening. Draw Conclusions. Listen to the descriptions again. Which workshops do you think will be most and least effective in helping people change? Explain your reasons.

T think it's really hand for people to change emotionally. Some people are born overreacting to things.

🚺 😡 Conversation Snapshot

languagedownload.ir

Suggested	3-10	Tour actual	
teaching time	minutes	reaching sime	
A CONTRACTOR OF	11111	The second s	

These conversation strategies are implicit in the model

- Ask a rhetorical question to grab someone's attention.
- Say Really? to introduce a contrasting statement.
 Use expressions such as I'm like that myself and I'm
- just the opposite to establish common ground.
- Use wouldn't if be nice if ... to propose a solution.
- Ask a student to read the lesson title. Explain that shortcomings are faults in someone's character or problematic attitudes and behaviors, such as procrastination, possimism, or perfectionism
- · On the board, write parfactionist. Ask:
 - What is a perfectionist? (someone who's not satisfied with anything unless it's perfect)
 - Why do you think being a perfectionist could be a shortcoming? (A perfectionist wants everything including himself or herself—to be perfect, which is impossible. Being a perfectionist could be frustrating.) In what ways might perfectionism be a positive attitude?
 - (A perfectionist might try harder.) Do you know any perfectionists? What other
 - characteristics do they have?
- Have students read and lister to the conversation. Point out that Student A's first line is a condensed question. Ask What's the traditional way of asking the question? (Do you know what my problem is?) What's missing from the condensed question? (do)
- Then ask comprehension questions: What is Student A's problem? (She's a perfectionist.) What does she mean when she ways she's a perfectionist? (Nothing is ever good enough for her.)
 - Is Student B a perfectionist? (No, she's just the opposite. She doosn't think she's critical enough.) What is Student A's goal? (to reach some kind of happy medium)
- Then have students read and listen to the ways of comparing oneself with others. Clarify meanings as needed.
- Ask a volunteer to read Student B's second line in the conversation and replace I'm just the opposite with a different expression. (Possible answerk: I'm not like that. Not me.)
- Have students read and listen again. Call their attention to the conversation strategies highlighted in the model.

Rhythm and intonation practice

Suggested teaching time:	minites	Your schief leadsing time:	
-----------------------------	---------	-------------------------------	--

- Have students repeat chorally. Make sure they:
 use higher pitch but not rising intonation for You know what my problem is?
 - use falling intonation for What?
 - use emphatic stress for my in my problem, I'm in I'm just the opposite, and enough in critical amongh.

Vocabulary



 After students listen and practice, bring the class together and answer any questions. Point out that an expression similar to take on more than one can bandle is bite off more than one can chear. For example, When I volunteered for that extra assignment, I hit off more than I could chear! I really don't have time.

Vocabulary-Building Strategies

🔄 🖓 Listening

Suggested teaching tona:	R	Voor actual teaching time:
-----------------------------	---	-------------------------------

- Have students read the exercise directions and items 1-5.
- Explain to students that they are going to hear descriptions of five workshops. As students listen to each description, have them note the Vocabulary expression that best associates with it. If necessary, pause after each description to give students time to note their choices. Have students use these notes to complete the exercise.
- Allow students to listen again to check their answers.
- . Go over the answers as a class. Then ask:
 - Which organization is presenting these workshops? (the Executive Training Center)
 - What do all the workshops deal with? (helping people be more successful managers and providing useful skills to add value to life outside work)
 - Should participants bring breakfast? (No, a continental breakfast will be available.)

If students have difficulties answering, have them listen to the beginning of the ad again.

🖸 🖓 Listening

Suggested	7	Ting actual
teaching time: 1	entimates :	traching time:

- Have students discuss in pairs. Encourage students to use the expressions from Exercise B in their discussions.
- Bring the class together and have volunteers share their opinions.

Project: Have pairs create a new workshop topic, title, and description, using the radio advertisement as a model. Let students listen again for ideas. If students need help getting started, suggest a workshop dealing with taking on more than one can handle. Then invite students to "beoadcast" their descriptions to the class.

AUDIOSCRIPT

For audioscript, see page ASS.

Activate Vocabulary

Suggested	5-TO employees	Year actual teaching time:
and the second s		

- To introduce the topic, ask Do you think you can guess a person's personality from his or her appearance? Tell students to look at the four photos without reading the descriptions. Then ask Who do you think corrects to things? Why did you choose this person?
- Then call on two volunteers to read the four descriptions. Ask for a show of hands to find out how many students chose Ed Banks as the person who overreacts.
- Have two students read the conversation in the speech balloons. Ask:
 - Who does this concernation refer to? (Simone Duval) Are the consequences of her attitude negative or positive? (both: Negative: She ignores her own needs because she's so busy taking care of other people's needs. Positive: People are willing to do things for her in return.)
- Have students review the Vocabulary on page 40 and then describe each person. Before pain discuss, remind students that the consequences can be positive, negative, or a combination of both, as is seen in the example conversation.
- Bring the class together and go over the possible consequences in each person's life.

Option: [+5 – 10 minutes] Have students think of someone they know or know about who has a problematic attitude or behavior. Have students write a paragraph describing the person, using the expressions on page 40. Then have them write possible consequences in that person's life. Tell students to exchange papers with a partner.

Challenge: [+5-10 minutes] Divide the class into groups. Have students use the expressions on page 40 for comparing oneself with others to compare themselves with the people in Exercise E. Circulate as groups work together.

NOW YOU CAN

Soggested 10 Vetar actual teaching sime: minutes inactions the

Notepadding

- Call on a volunteer to read the example. Then have students choose one of the problematic attitudes and behaviors discussed on page 40 that they think refers to them.
- Before students write, refer them to the Conversation Snapshot on page 40 to review describing shortcomings. Tell them also to review expressions for comparing oneself with others.

Use the Conversation Strategies

- Have pairs discuss their own shortcomings and the consequences in their lives. Encourage students to compare themselves to their partner, following the Conversation Snapshot.
- Reinforce the use of the conversation strategies; for example, make sure students show interest in what the other is saying.
- Ask pairs to present their conversation to the class. After each presentation, ask What's the problem? Does anyone have a similar problem? Have students reapond with a way of comparing oneself with others.

Conversation Prompts

Challenge: [+5-10 minutes] Group students together who have the same shortcoming. Have students discuss their problem and try to come up with ways to deal with it. Then have groups present their conclusions to the class.

EXTRAS (optional)

- Pronunciation Booster
- Workbook: Exercises 5-6
- MySummitLab: Lesson 1

Activate Vocabulary. Use the Vocabulary to describe each person's problematic attitude or behavior. Discuss the possible consequences in his or her life.



Encode Donal is a boay multiple and house with with three young children. Her relighters often and her to do errands for them or to watch their children when they go out. It's really too much for hart Lately, she's teen koling her tempor with her own hists.

> Michael Novak is a manager in an advertising agency, and some of his employees find him a very difficult boss. No matter what they do, he always finds something to criticize. Over the last year, he's lost three of his staff to other agencies.

Ed Banka gets upset over every little thing. When he losses control, other people evoid being around him. It's interfaming with his work, and him boss has had to speak with him about it.

> Ana Porte is a full-time college student. She usually begins working on projects the right before they're due. Then she goes into a panic worrying about whether or not she'll be able to finish them on time.

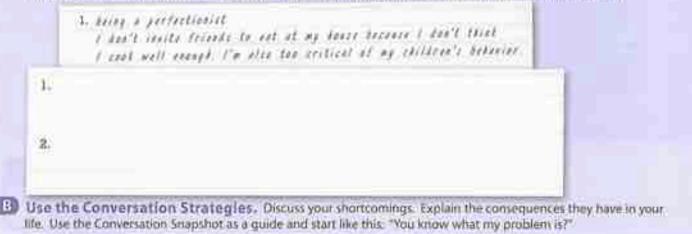
T suppose. But if she agrees to help other people, they might be just as willing to do things for her in return. That con't be all bod."





NOW YOU CAN Describe your shortcomings

Notepadding. What are your most problematic attitudes and behaviors? Write specific examples of ways in which they have caused difficulties for you. Use the Vocabulary from page 40 and other ideas from page 39.



41

GOA

Talk about ways to manage stress

G Grammar Snapshot. Read the article and notice the use of the subjunctive.

Easy ways to cope with

Everyone has stress. While it may not be possible to avoid stress entirely, it is important that you be aware of rising stress levels. And when you feel yourself getting tense, there are some simple techniques you can use to lower your stress. level fast.

According to Dr. Robert Sharpe, the founder of the Lifesicita Stress Management Centre, that first step to do nothing: "It's essential that one begin and end each day by taking a minute or two to consciously relix." He suggests that after the alarm clock wakes you up in the morning and again just before bedtime, you spend a few moments relaxing all the muscles of your body. And if you feel yourself aetting stressed out during the day, slow your breathing down for five minutes by taking long, deep breaths. Dr. Sharpe

also suggests that you think about people and things you. love. Just as thinking about someone you are anory with can cause stress, focusing your attention on a photo of a loved one can reduce it.

When counseling a patient facing a daunting task, psychologist Elise Labbe recommends that he or she listen to soothing music: "Anything from concertos to country musicwhatever feels the most calming to you is the type of music most likely to help case stress."

Laughter is another offective stress-buster. Health and medical writer Peter Jaret recommends that the stress sufferer keep something funny nearby, "It could be a favorite comic strip torn out of the newspaper or a funny card from a family member or a friend. Turn to this every so often during your day."

Not all of these techniques will work for everyone, but finding one or two that work for you can help you keep your cool when life starts to get out of control.

Verbs

100153

demand

process

request

maggest

recommentend

Information source: www.readeratioest.co.uk

Urgency, obligation, and advisability

Adjectives

critical

orucial

clusion bla

initranzo.

important

necessary.

k

Evaluate Ideas. Which tips sound the most useful? Have you tried any of these suggestions?

Grammar. The subjunctive

The subjunctive form of a verb is used in coun clauses following verbs or adjectives of urgency, obligation, or advisability. The subjunctive form is always the same as the base form, no matter what the time frame is.

The doctor suggested she exercise more and not work till weekends.

- NOT The doctor suggested she exercises more and deeps't work on weekeeds.
- NUT The doctor supprested she exercised more and dida's work on weekends.
- It is important that you be aware of the sources of stress in your life.
- NOT it is important that you are aware of the sources of stress a your life.

When the verb in the noun clause is in the passive voice. the subjunctive form is be + a past participle.

Psychologists recommend we be trained to cope with stress. NOT Psychologists recommend we are trained to cope with stress.

REMEMBER

Noun clauses following verbs and adjectives that den't express urgency. obligation, or advisability don't need the subjunctive.

Paychologists agree that foo much conflict is harmful to relationships.

It's true that he fireds his correct position very demanding.

GRAMMAR BOOSTER Internet and genued phrases in place of the subjunctive

🔯 😡 Grammar Snapshot

anguagedownload.ir

Ŀ.

Suggested	30.75	Your actual	-
teaching time:	minutes	lais(Titing Little	
A DESCRIPTION OF A DESC	A MARTINE AND A	ELLER TO UN	

- Ask a volunteer to read the fitle of the article. Ask What do you think are some only using to cope with stress? Write student responses on the board and leave them for further use in Exercise B.
- Have students read and listen to the article, noting the subjunctive forms in bold.
- Have the class compare the suggestions on the board with those that appear in the article. Ask Which suggestions on the board don't appear in the article? Which suggestions appear only in the article? Which suggestions on the board also appear in the article?
- · To check comprehension, ask:
 - How does Dr. Sharpe suggest we begin and out day? (He suggests we consciously relax.) What does he suggest we do if we start getting stressed during the day? (He suggests we slow our
 - breathing down for five minutes.) What can focusing on a photo of laxed one do? (It can reduce stress.)
 - What does Elite Labbe recommend to a patient facing a dounting task? (She recommends that he or she listen to soothing music.)
 - What does Peter jaret recommend to stress sufferers? (He recommends that stress sufferers keep something funny nearby.)
- · Have students read and listen to the article again.

Evaluate Ideas

-wagened	5	Your actual	
tracking time:	Humituber.	teaching time:	

- Discuss the questions as a class. Then ask What are some other tips for coping with arress? Refer students to the list on the board for suggestions.
- Then have students share with the class stressful situations they've been in. Students may prefer to talk about stressful situations that friends or family members have experienced. Ask How did you for your friend) copy with your stress?

Option: [+5 minutes] Read the following situation to the class: You're in your office, and your supervisor comes running in. She nards you to reporte a report—and to be prepared to present the material to the company president in one hour. Then ask groups to discuss the following questions: How would you feel? How would you cope with the stress in this aduation? Grammar



- To introduce this topic, tell students that the subjunctive is a formal attracture that is used most frequently in situations in which great importance or urgency needs to be expressed, usually by someone in authority or in formal writing. It is more common in formal written English than in spoken English.
- Call on a volunteer to read the first point in the Grammar box. Explain that argency is the condition of being very important and reeding immediate attention; abligation is a duty, often moral or legal; admisability is the condition of being sensible or suitable.
- Tell students to look at the example sentences and identify the verb or adjective of iargency, obligation, or advisability in each sentence. (1. verb: suggested;
 adjective: important) Then have students notice the subjunctive verb form in each sentence. (1. overcise, not work; 2. be) Point out the negative subjunctive form not work in the first sentence. Make sure students understand that do is not used in the negative subjunctive form
- Point out that that is usually optional in sentences that use the subjunctive: The doctor suggested [that] the exercise more and not work on weekends.
- Have a volunteer read the list of verbs and adjectives of urgency, obligation, and advisability on the right. Explain that the adjectives must appear in a phrase that begins with it and uses a form of the verb by. For example, it was critical that we arrive on time.
- Have students look at the Grammar Snapshot and underline verbs and adjective phrases of urgency, obligation, and advisability. (verbs: suggests, recommends; adjective phrases: it is important, it's essential)
- Finally, ask a student to read the Remember box. To check comprehension, write these sentences on the board for students to complete: 1. Parents warry that the mach stress at school _______ (be) unhealthy for their children. 2. Parents damend that avery school _______ [effer] stress emuscling. Go over answers with the class and have a volumteer explain why the subjunctive is or is not used. (1. is: The noun clause follows a verb that doesn't express urgency, obligation, or advisability. 2. offer; The noun clause follows a verb that expresses urgency, obligation, or advisability.)

(BOLACOTO HURS!)

+ Inductive Grammar Charts

Grammar Practice

Suggisted	10	Your actual
teaching time	minutes	teaching time:

- Have students skim the sentences and underline the verbs and adjectives of urgency, obligation, and advisability. (2. essential; 4. critical; 5. demanded; 6. crucial; 8. proposed; 9. insisted; 11. important) These sentences will use the subjunctive form. Be sure that students understand that the base form is used even when the statement refers to the past—for example, items 5, 8, and 9.
- Then have students complete the exercise.
- Go over the answers as a class. Have volunteers explain each answer. Ask Are any of these sentences in the passive one? (yes, item 5) Does this sentence require the subjunctive? (Yes, because demand is a verb of orgency, obligation, or advisability.)
- Then focus on the sentences that do not require the subjunctive. (1, 3, 7, 10) Point out that the verbs and adjectives in these sentences do not express urgency, obligation, or advisability. (1, thinks, 3, agrees, 7, hope, 10, true)

NOW YOU CAN

Suggested	15-20	Your actual
teaching time:	min/tel	maching time:

A Pair Work

- Call on volunteers to read the descriptions while students look at the photographs. Clarify vocabulary as needed. Explain that a worksholic has an obsensive need to work.
- Tell pairs to use the expressions in the box when giving advice. Remind students that these verbs and adjectives of urgency, obligation, and advisability require the subjunctive.
- Then bring the class together and ask students to share their advice. Write the names of the people on the board and list students' advice under the appropriate name. Flave the class vote on the best advice for each person.

D Use the Grammar

- Call on a volunteer to read the Ideas in the box. Tidl students that they can use these causes of stress or one of their own ideas. Then have pairs interview each other.
- Bring the class together. Have students share their partner's causes of stress and the tips they suggested. Take a poll to find out the most common cause of stress.

Challenge: [+10 minutes] Have students choose one of the people from the exercise and write this peeson a letter giving advice on his or her problem. Tell students to use the subjunctive with the verbs and adjectives of nrgency, obligation, and advisability listed on page 42 in the Grammar box. Collect the letters and give students individual feedback on their use of the subjunctive.

EXTRAS (optional)

- · Grammar Booster
- Workbook: Exercises 7~8
- MySummitLab: Lesson 2

Grammar Practice. Decide whether to use the subjunctive and circle the correct form. Explain each answer. Verbs and adjectives of urgancy, obligation, and advisability "Don't use the subjunctive.

- 1. Sue thinks that Jack (overreact / overreacts) to problems.
- 2. It's essential that your father (avoid / avoids) taking on more than he can handle.
- 3. Everyone agrees that a certain amount of stress (be /(is) unavoidable.
- 4. It's critical that Shelly (learn) / learns) how to deal with pressure at work.
- 5. Bill's manager demanded that he (be/ is) fired immediately.
- 6. It's crucial that she (doesn't accept / not accept) more projects than she can handle.
- 7. I really hope that this plan (be /(is) successful.
- 8. John proposed that he (continue)/ continues) cooking dinner while we clean the house.
- 9. Our manager insisted that no one (be)/ is) late for the divisional meeting.
- 10. It's true that humor (help / helps) people handle major crises in their lives.
- 11. It's important that Bruce (try)/ tries) to exercise more.

NOW YOU CAN) Talk about ways to manage stress

Marie Klein has four exams

In study for, she has to take

care of her younger brother beacouse her mother is away

on a buildess trip.

Pair Work. Discuss each person's situation. Take turns giving advice, using the subjunctive.

I suppost I recommend I think it's important

Thinks isn't a verb of urgency."

I bolleve it's conential



Jan Orlin: thinks her convorkers are talking about her babind her back, it has her so worried that it's affecting her work

Use the Grammar. Interview your partner about the causes of stress in his or her life. List them on your notepad. Then write a tip for each one, using the subjunctive.

Elaine Pace hasn't been cleeping well. She's tried all the time and finds it hard to function effectively during the day, probably the result of stress at work.

Caupes of stress deadlines at wark Your tips It's essential that you leave to acquaize your time better.

IDIAS

- · too much pressure at work or achool
- * poor use of time:
- · conflicts between family members
- communication problems between family, friends, or co-workers

Causes of stress

Your tips

43



Classify the Vocabulary. Which expressions in the Vocabulary describe expressing anger? Which ones describe controlling anger?

Express anger: lose one's temper, make an resire out of ath, say what's on one's mind, take it out on s.o., tall s.o. off Control anger: hold it back, keep it in, let it go / shrug it off, let off steam

C Listening. Infer Information. Listen to an interview with Michael Chen. Then listen again and check the correct statement, applying the Vocabulary.



If Michael Chen were angry with	hewould
his hom.	make an issue of it. say what's on his mind. Mod his feelings back.
his friends or colleagues,	take it out on someone else, probably first shrag it olf for some time. probably tose his temper.
soméone ne dign'i know,	probably let II go. definitely loss his temper. take it out on sympony whe

Michael Chen

G Q Listening

Suggrated teaching time:	10-15 minutes	heaching Hims: -
-----------------------------	------------------	------------------

Vocabulary

anguagedownload.ir

Suggested	70-15	Tour actual	-
teaching time:	minutei	teaching time	

 To introduce the topic, ask: What makes you angry? How do you act when you're angry?

How do you handle your anger?

On the board, write the answers students give to the last question.

- Have students skim the expressions and note the ones they are less familiar with. Then have students listen and practice.
- Clarify the meaning of any expressions with additional examples. Point out that the expressions hold if back, keep it in, let if go, skring it off, and take it out on someone always use the singular it, even when referring to something plural. For example, He said some preity insulting things to mir, but 1 just decided to let it (referring to some pretty insulting things) go.
- Refer to students' answers on the board. Ask Which ways of handling anger are listed both on the board and in the Vocabulary? Which appear only on the board? In the Vocabulary?
- Then ask Do you handle anger in any of the ways given in the Vocubulary? Which do you think is the best way to handle anger? The worst? Why?
- · Have students listen and practice again.

Language note: Tell students that they may beer hold it back or hold one's feelings back as well as make an issue out of semething or make an issue of nonething.

Classify the Vocabulary

Supported		Your actual	
largehing time:	2111211-029-0	talaching tone	

- On the board, create a two-column chart titled Expressing orger. Controlling orger. Ask What is the difference between expressing and controlling anger? (When you express anger, you communicate your anger in some way. When you control anger, you manage it in some way.)
- Have students answer the questions in pairs. Then go over the answers as a class. Write the expressions in the appropriate columns on the board, or have students write on their own charts.
- Ask Do you think it's better to express your anger or control it? Why? Have groups use their answers as the basis for a brief discussion.



+ Vocabulary-Building Strategies

- Refer students to the Vocabulary to review the meanings of the expressions related to anger.
- Then have students listen to the interview with their books closed.
- Have students read the chart. Have them listen to the interview again and complete the exercise. Allow students to listen again to check their answers.
- . Go over the answers as a class.
- Then ask What did you learn about the way people in Tainan express anger? Have pairs write down what they remember. If necessary, have students listen to the interview again.
- Go over the answers as a class. (It's very unusual for someone to express arger toward an authority figure such as a parent or a superior at work. People in Taiwan are a little slower to anger than people in many other places. People really have to be provoked before they show it. They're less likely to make an issue out of something. Things have to be very had before they have it out with someone. People are more subdued in expressing their anger. It's hard to imagine telling someone off. Road rage is one situation where people might not hold back. Some people become enraged and show it, no holds barred.)

Language note: Students should be able to complete the exercise without understanding every word. You may want to share these definitions if students ask about specific expressions. *Road rage* refers to the aggressive and often violent behavior displayed by drivers in traffic. *No holds harned* is an idiom that means there are no limits or restraints.

Option: [+5 -10 minutes] Have students discuss how people in their culture express anger. Write these questions on the board for students to discuss in groups: Are there strong cultural troubtions about supressing onger? Do people apprais anger toward outbority figures? Do people apprais anger toward friends or colloogues? In general are people quick or elow to onger? How do people apprais anger toward strongers? How do people apprais anger toward atrongers? How do people apprais anger toward atrongers? How do people in Talwan express anger. (H students are from Talwan, have them discuss whether they agree or disagree with the information presented on expressing anger in Talwan.)

AUDIOSCRIPT

For audinicript, see page ASS.



- Discourse Strategies

A Frame Your Ideas

- Read the first situation. To model the use of the conditional, answer for yourself. For example, [If a friend users late for a date with nnt,] I would shrug it off. Point out the conditional would. Ask a volunteer to answer. Make sure the student uses the conditional. On the board, write H a friand ware late for a date with me, I would Leave the model on the board as a reference.
- Call on volunteers to read the remaining situations, ending each one with the question *How would you handle* it? Depending on the available time and the needs of your class, you may want to assign three or four situations for pairs to discuss, or have pairs make their own choices.
- Then have pairs do the activity. Point out that students can also respond I wouldn't mind to any of these situations.
- Bring the class together and call on students to describe how they would handle each situation.
- Listen for correct use of the conditional. Then ask: Which situation would make you angriest? Why? Which situation would bother you the less?? Why?

B Discussion

- Call on students to answer the first question and to explain their behavior.
- Then review expressions for not expressing anger. (hold it back, keep it in, let it go, shrug it off) Have students give specific examples of situations in which they don't express anger and explain why.

Presentation

- As students tell stories in groups, circulate and prompt with additional questions. For example, ank Do you think you made a good decision? How did you feel afterward?
- Then bring the class together and ask Do you get angry often? How do you act when people get angry with you?

Option: [+5-10 minutes] Have students use the answers to the following questions as a basis for a class discussion: Do you know someone who gets angry often? How does this perion behave when angry? How does getting angry often affect his or her life? Do you think people who get angry often are generally less happy than people who seldom get angry? What do you think is the beat advice for a perpetually angry person?

Challenge: 1+5-10 minutes] Have students return to the catalogue of self-help workshops on page 38. Ask Which workshop on help people deal with their anger? (Bite Your Tongue!) Ask a volunteer to read the workshop description. Ask Da you think the workshop fecuses on expressing or controlling anger? (controlling) Then have pairs propose techniques for managing anger successfully. (Possible answers: Don't deal with situations while you're angry. Take some time to calm down first. Don't take yourself or your problems too seriously. Don't let everything bother you.)

EXTRAS (optional)

- Workbook: Exercises 9–11
- MySummitLab: Lesson 3

NOW YOU GAN Discuss how you handle anger

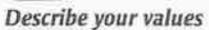
Frame Your Ideas. Discuss each situation with a partner. How similar is your behavior to your partner's? Use the Vocabulary on page 44 to describe how you would handle each situation.

Trateget s	What would you do?	How would you handle your anger?
THE STATE STATE	1. If a friend were late for a data with mil,	
	 If I told a friend or colleague something in confidence and he or she didn't keep it a secret. 	
	 If a colleague talked about me behind my back, 	
	 If sometine lied to me about something that I thought was really important, 	
	5. If sumeone cut me off while (was driving	
	 If someone borrowed something from me and didn't return it, 	
	7. If my next-door neighbor played very load music and had late-night parties	

Oiscussion. Do you act the same way when you get angry with someone you know as you do with a stranger? Explain. Are there times when you don't express your anger? Why or why not?

Presentation. Tell a true story about something that made you angry. What happened? What did you do about it? Use the Vocabulary on page 44 to provide details.





A

Reading Warm-up. How could you make more time in your life for the things that are important to you?

B

Reading. Read the article. What radical changes did Donna Paxton make in her life?

A Hectic life Downsized

n paper. Donna Paxton lived a picture-perfect live, 5he was a successful executive at a large corporation. She lived in a beautiful, spacious nome with her husband, also a busy professional, and their two children. Although Paxton was managing to Juggie all of her responsibilities at home and at work, she increasingly fell that she was unable to give either her job or her family the time each deserved, and this made her very unhappy.

Paxton realized that she would have to make a choice between having more morey and having more time-time to spend with her two daughters, to contribute to her community, and to relax. "I had to deckle what was more important to me," she says, "making lots of money at a job that no longer inspired me or being part of my children's lives." So Paxton made the decision to simplify her life. She quilt her high-paying corporate job and took a less stressful job at a non-profit organization in her community. Because Paxton took a significant reduction in salary, her family learned to make do with less, shop more wisely, cat fewer dinners out (giving them more family time around the dinner table), and reduce apending on unnecessary items.

Paxton is still busy, but she is more satisfied and in control of her life. "Simplifying my life has made a big difference." she says. "I'm no longer stressed out and thinking about work when I should be having fun with my kids. I work fewer hours, so I can be involved in my children's school. I have time to exercise, and I'm healthier. Downsizing has brought our family closer together." On your Actimibion disc: Reading Glassary and Extra Reading Comprehension Questions

Want To Downsize Your Life?

Donna Paxton simplified her life by making a huge change. But there are many small changes you can make in your daily routine that will save money, time, and energy.

 Make a list of the values that are really important to you. Is it time with your family? Making money? Being active in your community? It makes sense to focus on doing a few things well instead of stretching yourself too thin. Cut out activities that aren't consistent with your values.

 Delegate when possible. If you notimely say, "It's faster to do this myself than to tell someone else what to do," try delegatiog anyway. You may be surprised.

 Guard your time as carefully as your money. You can always make more money, but time spent is gone forever. Rather than struggling with a home repair yourself, hire someone to do the job for you.

 Learn to say no. When faced with requests for your time, don't commit yourself when you would rather spend that time on something more important to you. Make sure to say no politely but firmly. For example, "I'm sorry, but I just don't have the time."

)

Information source: www.getmoredone.com

Express and Support an Opinion. Discuss the questions.

- 1. In what ways did Donna Paxton's quality of life improve?
- 2. Do you think that you would benefit from any of the suggestions made in the article? Do you think that these suggestions would be effective for everybody? Why or why not?
- 3. Do you know anyone who has made an extreme change in his or her lifestyle? What happened?

Vocabulary. Collocations with Make. Find these expressions with make in the article. With a partner, paraphrase each sentence containing the expressions.

make someone	happy nervous crazy	make a decision to (do something) make do with (something)	make a change make sense to (do something)
make a choice b	etween (two things)	make a difference	make sure to (do something)

A Reading Warm-up

anguagedownload.ir

Suggested	5	Your actual	
tauching time	mouter	taboliyingi kirme	

- . Discuss the question as a class. On the board, write students' ideas.
- Then ask Do you think most people feel they have time to do the things that are important to them? Why? Why not?

B Q Reading

3uppested	10-15	Wow actual
teaching time	Intruites	Anise Printer Stream

- Call on a student to read the title of the article. Ask What professions or positions do you associate the word downsize with? (Possible answers: banking, any business management position, any corporate position) What's the maining of downsized in this context? (reduced, simplified) Do you ever feel you need to downsize your life? How would you downsize your life?
- Have students read and listen to the article. Then tell them to answer the question about Donna Paxton. Ask Hus anyone had similar ideas about doconsizing their 162
- To check comprehension, ask:
 - What uses Donna Paxton's job? (She was an executive at a large corporation.)
 - Why way she unhappy? (She didn't feel she was able to give her responsibilities either at home or at
 - work the time they deserved.)
 - What chuice did Donna have to make? (She had to make a choice between having more money or having more time.) What did she choose? (to have more time)

- How did Donna's new job affect the family's spending? (They learned to make do with less by shopping
- more wisely, eating fower dinners out, and
- reducing spending on unnecessary items.)

Option: [+5-10 minutes] Have students reread the tips listed in "Want To Downsize Your Life?" Then tell pairs to use the verbs and adjectives of urgency, obligation, and advisability on page 42 to make subjunctive statements based on the tips. For example, If is desirable (that) you make a list of the values ... Being the class together and have students read their statements. Have students use as many verbs and adjectives as they can for each tip.

Express and Support an Opinion

5oggeited	- K	Your actual:
teaching time:	intinutes	biaching time:

 As students discuss the questions in groups, tell them to take notes. Then bring the class together and have students share answers.

Then ask:

What did Donna Paxton give up in order to douousize her life? (a high-paying job, frequent dinners out, extravagant shopping and spending) Do you blink her meas downsized life miss worth the chatteres? Why? Why not? What would you have done in Donna Paxton's position?

Option: [+5-10 minutes] Have pairs write two additional tips for downsizing one's life to add to the tips in the article. Then have pairs share the tips with the class.

- Reading Strategles ndlive inach
 - Reading Speed Calculator
 - Extra Reading Comprehension Questions Reading Glossaries

D Q Vocabulary

5uggested	5-10	Your ectual
exchine-tiree	inimphie	leactions line:

- Have students listen and practice. Tell them to note: expressions they are less familiar with.
- Then have pairs find and underline each expression with make in the article in Exercise B. (made her very unhappy, make a choice between, made the decision to, make do with, made a big difference, makes sense to, make sure to) Tell them to use the context to determine the meanings of the expressions they are less familiar with. Clarify further as needed.
- Then call on students to paraphrase the sentences with expressions with make. (Possible answers: make a choice between = decide between) made a decision to = decided. to; make its with = manage with; makes sense in = is logical to: make sure to >= check that you)

Language note: Make do with means manage with what is available. Make sense means be advisable or logical. Point out that make sense is an imperional expression used only in the third person singular. It makes sense to learn to say no.

Challenge: [+5-10 minutes] Have students role-play short conversations about downsizing a hectic life. using the expressions with nuke. For example, A: My schedule is making me cruzy! I have abiatutely no free time! B: You need to make a change. A: I know. I should make a choice between rack citmbing and dancing. Ask volunteers to present their conversations to the class.

Activition + Vocabulary-Building Strategies

Activate Vocabulary from a Text

Sugarited 5-10 headfiring hitten manager.

 Tell students to think carefully about the context of each sentence before choosing an answer. If necessary, have students review the collocations with make on page 46.

Your actual

DARCHING Group:

 Have students complete the exercise individually and then compare answers with a partner. Go over any questions as a class.





Frame Your Ideas

- On the board, write What's important in your fife? Have students answer by naming the first thing that comes to mind. Write responses on the board.
- Call on a volumeer to read statements a, b, and c. Make sure students understand the meanings. (I'm just like that means I feel exactly the same way. I'm sert of like that means I'm summation the same. I'm just the opposite means I'm not like that at all—my point of view is just the contrary.)
- Tell students to check their own reactions first. After they discuss the statements with their partner, they can check his or ber reactions. Circulate as pairs work and assist as needed. Encourage pairs to compare how they are alike and how they are different in these areas.

B Discussion

- · Have pairs discuss the question with their partner.
- Then ask to what ways are you and your partner similar? Explain.

Option: [+5-10 minutes] Have students analyze their reactions. Write these questions on the board: What conclusions con you make about your life? Do you think you could improve it in any way? How could you improve it is any way? How

۲

EXTRAS (optional)

Workbook: Exercises 12–14
 MySummitLab: Lesson 4

111

Activate Vocabulary from a Text. Complete the paragraph by circling the correct collocations with make.

For most people it doesn't make sense) make a choice to work long bours live a bectic life, and never be able to speed time with friends and family. Such a identyle doesn't bring happiness. On the contrary it can make a change / make a remon minerable. Nevertheless, very lew people make a decision? make mus to quit their job and start a new life. This may be explained by the fact that it unit easy to thake a choice between make do will money and quality of life. If you gut your job you'll have to make a choice between (make do with fewer material possessions. Those who've decided to make a change? make a difference like this don't seem to regret it. They say enjoying the pleasures of everyday bie---like going out for walks or sitting in the sun--milker a choice (makes a difference in their lives.

NOW YOU CAN Describe your values

Frame Your Ideas. With a partner discuss and indicate your reaction to each a "I'm just ake that." statement with a. b. or c.

b "i'm sort of like that."

e "I'm just the opposite."

	Me	My Partner
"If I have a few hours free, my favorite thing to do is just sit in a café and watch the world go by."		
"I want to be able to afford the things that make life fun-etylish clothes, electronic gadgets, a new car, excitic vacations."		
'I can hardly get through a day without some physical exercise—walking, running, working out, I just don't feel right if I can't fit that into my schedule."		
"I could never live very far away from my family. It's important that they always be a big part of my life."		
"I get bored really easily. If I don't have a full schedule with lots of activities planned, I go nuts!"		
Cooking is too much like work-I don't want to spend a lot of time in the kitchen. I prefer to eat out or just prepare something quick and simple.*		
"My friendships are the most important thing in my life. I need to call or get together with my best friends at least once a week, if not more."		
"If live got a school or work project that needs to get done, I finish it, even if it means getting home late or missing a chance to hang out with friends."		

B) Discussion. Based on your reactions on the chart, describe your values. What are the things that are most important to you?

Writing: Provide tips for solving a problem

Transitional Topic Sentences

In a writing with more than one paragraph, a topic sentence can often serve as a transition that connects a new paragraph to the one that precedes it. The following are a few ways to announce the content of the paragraph while linking it to an earlier one.

Contrasting information

When the new paragraph presents contrasting information:

Even though.

In spite of the fact that

Nevertheless, ...

In contrast,

On the other hand, ...

Some people believo ... ,

Additional information

When the new paragraph presents additional information:

In addition to [the ideas presented above], ...

Furthermore, ...

Moreover,

Besides [the information already presented],

Transilional Tooic Sentencies

WRITING MODEL

A regular exercise routine can be an effective way to cope with the strenges of daily like. Wery strengture exercise classes such as aerobics and lock-boxing are a great way to work off-mission, and across people believe from the barrier you work in these classes the momentum they missive stress. Them sports such as soccer and volleying are famous tension publicities, at are tennin and handball

In addition to very demanding workouts, there is evidence to suggest that quieter and more contemplative exercise routines can be an effective way to relax. Recently Filates has gained in popularity, and yogn is a perennial invorite all over the world. Other stretching and light attempthening techniques have been well accepted alternatives to punishing physical activities.

t

In spite of the evidence that both heavy and light workouts are effective tension relievers, recent research has presented a contrasting view. In the came of some people at least, it has been found that non-physical pursuits such as quiet mading, listening to make, and meditation, are far more effective tic long-term relipication than any sort of physical activity.

Topics

· A sedentary lifestyle

- · Difficulty sleeping
- · Lack of equatization
- · Poor time management
- Your riwit steel.

Prewriting. Outlining to Generate Ideas. Choose one of the topics or think of a topic of your own. Write it on the line labeled "Problem" and then list three possible solutions to the problem.

Problem: Solutions: 1. 2. 3.

Writing. Develop each solution you listed in Exercise A into a paragraph. Start all three paragraphs with topic sentences. Be sure to use a transitional topic sentence for paragraphs 2 and 3.

G Self-Check.

Does the first paragraph have a topic sentence?

Do the following paragraphs have transitional topic sentences?

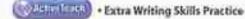
Writing

Suggested	20-25	Your actual	
reaching time	minutes	teaching time:	

Transitional Topic Sentences

- To introduce the activity, review the definition of a paragraph: a series of sentences about one topic.
- Have a student read the first paragraph explaining transitional topic sentences. Ask What does a topic sentence do? (It connects a new paragraph to the one that procedes it.) Remind students that a topic sentence is usually the first sentence in the paragraph.
- Have a student read the examples for contrasting information. Then have another student read the examples for additional information.

Option: [+10 minutes] Ask students to rewrite each topic sentence in the Writing Model two different ways, using other transition words from the presentation.



Prewriting

- Have a volunteer read the ideas in the Topics box. Then have students share which topic they will write about.
- Before students begin outlining, tell them that their outline does not have to be perfectly written. Tell them that an outline is a place to list ideas and get thoughts flowing.
- Circulate while students work on their outlines, and assist as needed. If students have trouble proposing solutions, work with them individually. Give personal examples, if necessary, and ask questions to elicit solutions.

E Writing

- Remind students that their topic sentence should include a clear topic and focus. Supporting sentences should all relate to that topic and focus.
- Tell students to end their paragraph with a concluding sentence that summarizes the paragraph or restates the topic.

Self-Check

- Tell students to write T over the topic sentence in their paragraph and S over each supporting sentence. Theo tell them to circle the topic in the topic sentence and underline the focus.
- Then have students complete the activity and correct any problems with an unchar topic or focus or unrolated supporting sentences.
- Option: [+5-10 minutes] Peer review. Have students exchange paragraphs with a partner. Tell students to read the paragraph and check that all the supporting sentences relate to the topic sentence. Have students give their partner feedback.

Review

A Listening

Suggested	3-10	Your actual	
Seatthing time:	mmatzs	teaching time;	

- · Have students listen with their books closed to the problems the time speakers describe.
- . Then have students read the chart and listen to the three speakers again. Tell students to complete the chart.
- · Have pairs compare charts. If mecessary, allow students to lister again to check their work.
- To check comprehension, ask:
 - Which two speakers found solutions to their problems at workshops? (Speakers 1 and 3) Hour did Speaker 2 deal with lar problem? (She tried
 - asking for help.)
 - Why want't this solution effective? (She began taking on more and more work again.)

Language note: Looien up means relax, become less stressed, Burnel out means exhausted, not having the energy to do anything. Burnout is the state of exhaustion.

Option: [+10 minutes] Following the model in the Student's Book, write a chart on the board. Have students talk about problems and solutions from their own lives and tell the class whether or not the solutions worked. While students share, have volunteers fill in the information on the board, or have students write on their own charts. Note: The chart appears on ActiveTeach.

Autorol rach Graphic Organizers

AUDIOSCRIPT

For audioscript, see page AS5.

Match each statement ...

Suggested:		Your actual
auching time:	mnutes	teaching time:

- . Call on a volunteer to read the list of phrases on the right. If necessary, refer students to page 40 to review expressions for problematic attitudes and behaviors.
- Have students complete the exercise individually and then compare answers with a partner.

Complete each statement ...

Tuggested	5	Your ectable
teaching time:	minutes	teaching time:

- · Have students review the expressions related to anger on page 44.
- Tell students to think of specific situations in which they could use each of the three expressions. Then have them complete the activity.
- Ask Does anyone never huld back his or her feelings? Does anyone never tell anyone off? Does anyone never lose his or her temper? How do you deal with anger initead? Then call on students for their completed statements.

Use expressions with make

Supposed.	5	Your actual	
lasching tirac	minutes."	Inaching time:	

- · Encourage students to study the context of each sentence carefully and then try to complete as many sentences as possible with the expressions they remember. Refer students to the expressions with make on page 46 if they need help.
- . Go over the answers as a class. Review the expressions in any sentences students had difficulties completing.

Complete each sentence ...

Suggested	5-10	Your actual
Hadving time:	iteration and the	bractiving time

- Tell students to look over the sentences and underline the verbs and adjectives of urgency, obligation, and advisability. If students need to review noun clauses and the subjunctive form, refer them to the Grammar box on page 42
- Circulate as students work, and assist as needed.
- Have pairs compare completed sentences. Then call on students to offer advice for each situation.

EXTRAS (optional)

- Workbook: Page 49
- · Complete Assessment Package
- ActiveTeach:
 - Summit TV Video Program and Activity Worksheets **Printable Audioscripts**
 - "Can-Do" Self-Assessment Charts
 - Workbook Answer Key
- MySummitLab:
- Writing
 - Summit TV Video Program and Activity Worksheets Achievement Test 4

Preview

ActiveBook: May Franke

grammer - vocabulary - listening reading - speaking - pronunciation

В

C

Π.

C Listening. Listen to three people describe their problems. Then listen again and complete the chart. Listen a third time if necessary to check your answers.

500	aku	What is the ProblemT	What solution did t	isperson find)	Did It work?
1		He gets immodel at work.	He mint a five- or foremand wa	ik oi iunohtime.	XVID.
3	2	She feels burned out. OR She takes on more	R She takes on more She aliked other people to help out.		No
3	į	Die hat a problety with	She wont to a workshap on angle taken ke annotics three times a v	manage/sent and tits	THUE:
		statement with one of the use all the phrases.)	lettered phrases.		
		hen someone asks Claire , even if she has too muc		 a. is a perfectionist. b. has a negative attitude 	ide.
		stead of remaining calm go as expected. He	, Bob panics when things	 c. waits until the last n d. overreacts to proble 	nioute.
		uira always misses her d arted on her assignment	leadlines because she doesn't. 5 right away. She	 a. is unable to say no. 	
		ick is always worrying a tes making mistakes. H			
Compl	ete ea	ch statement about the si	tuations in which you express or	control your anger.	
ાર્ગ	hold	my feelings back when			
2. 1	tell s	omeone off when he or	she		
3, 1	lose	my temper when			
Use exp	pressio	ans with make to complet	e the sentences.		
3.1	f your		ntly lower salary than your old o	one, you're going to have	8
		CAPACITY I REMAINLY CONTRACTOR IN	umakes series.		

2. If you're not happy in your job, it makes sense to look for a new one.

3. Make sure to think carefully about your new responsibilities before you to take on that job.

4. He had to between staying in his job and working abroad.

Complete each sentence with your own ideas and the subjunctive.

If you find that you never have enough time, I suggest
 To avoid burnout, it's essential
 If you can't sleep, I recommend
 In order to manage stress, it's important
 When you have a deadline, it's advisable
 If a person wants to be successful, it's critical
 If you often lose your temper, I recommend

000

UNIT It's all in your mind Preview

Topic Preview, Look at the website, Have you heard of any of these superstitions? Do you know others in the same categories?

Q. Q. Q. Q. Street Space - 10-----

Good Lack | Ind Cock | AsimAl | General | Dicy | Geath | Weiddley, | Netrosoft |

Good Luck Superstitions A frog brings good lock to the house it enters. Seeing a spider spinning in the maning briegs good luck Animal Superstitions A dog eating grass brings rain

Rots leaving a ship mean the stall provide a list.

Baby Superstitions

flabres born with teeth become on tremely selfinh. it's unlucky to wash a batty's heart for the first twelve months.

Wedding Superstitions

If the groom drops the wedding ring during the coremony the intervisign is depended.

Attentive wedding, the spouse who goes to steep first will be the first to die.

GOAL After Unit 5, you will be able to

- Presentyour view on superstitions
- 2 Evaluitte Autorcicos claimte

Bad Euck Superstitions

Breaking a mittor brings seven

General Superstitions

A bed changed on a Friday will

Death Superstitions

a sign that someone has died

A pregnont worman at a funeral

An itchy nose means you will have a

A bird flying through the window is

Putting shoes on a table is:

Discuss faars anti phobias

a Describe and diterprot a dream

3

OldSuperstitions.com The Largest List of Superstitions on the Web

bad tuck

years of bad luck.

fight with someone.

bring bad dreams

beings bad hick

1.00

New Year's Superstitions

Empty pockets on New Year's Eve mean a year of financial trouble

It's bad lock to let a fire go out on ... head Year interest

Information source: www.Oktauperatitions.com

Express Your Ideas. Why do you think people believe in superstitions? What purpose do superstitions serve?

UNIT

It's all in your mind

A Topic Preview

Suggemed	10	Toyr actual
aching time.	minutes	waching limit

 To introduce the topic, on the board, write superstitions. Ask:

- What is a superstition? (a belief that some things are lucky and other things are unlucky)
- What are same superstitions? (Possible answers: The number 13 is unlucky. Having a black cat cross your path is unlucky. A borseshee or a four-leaf clover will bring good luck.)
- Call on volunteers to read the superstitions on the website. Make sure students understand the meanings. Then ask:
 - Are the superstitions listed under Baby Superstitions good luck or bad luck? (bad luck)
 - Are the superstitions listed under New Year's Superstitions good luck as bud luck? (bad luck) Are the superstitions listed under Wedding
 - Superstitions goad luck or hul luck? (bad buck) What are some examples of good luck buby superstitions, New Year's superstitions, or weaking superstitions? (Possible answors: A lock of hair from a baby's first haircut should be kept for good luck. Eating black-eved peas on New Year's Day will bring good luck. Throwing rice at a bride and groom brings good luck—fortility and prosperity—to the newly married couple.)
- . Go over the Topic Preview questions as a class-

Language note: A spider spinning ... refers to a spider web, as can be seen in the picture. Empty packets means having no money. A bed changed refers to changing the sheets on a bed. Donned means certain to tail. Culture note: The superstition about a broken nurror goes back to ancient times. Ancient Greeks believed that a person could see the will of the gods in a mirror. If a person broke a mirror, the belief was that the gods did not want the person to see the future, because it held something unpleasant. Ancient Romans believed that a mirror reflected a person's health. If a mirror was broken, it meant a person would have health problems for seven years.

Option: [+10 minutes] Have students choose one of the categories of superstitions and do research on the Internet. Tell students to write down two or three superstitions to share with the class. Have students also fied information about the origin of the superstitions if possible.

Express Your Ideas

NUCLUS .
ing bitter:
0

- Have students discuss the questions in groups. Then bring the class together and have students share answers.
- Ask the following questions to extend the discussion: What are the logical explanations for some of the superstitions on this page?
 - Are there more good back superstitions or bad luck superstitions? Why do you think this is so?

🖸 😡 Sound Bites

Suggrided	5-10	TONT ACTUAL
isaching limit	projectedado -	heaching tirms

- Before students read and listen to the conversation, isave them look at the picture. Ask:
 - What do you think the items in the picture stand for? Have you ever had a dream that included any of these objects? How did you feel?
- · Have students read and listen to the conversation. To
 - check comprehension, ask:
 - What are the num and woman talking about? (Carolyn's dream)
 - In what way tons Carolyn's draum realistic? (As usual, her car was shaking and making furmy noises.)
 - In what way wasn't it realistic? (Carolyn was on the back of a giant bird.)
- Have students read and listen to the conversation again.

Language note: A clap of thumler is the very loud noise you hear during a storm, usually after you see a flash of lightning. A person's unconscious is the part of the human mind that contains thoughts and feelings that one is not aware of and cannot control.

D Think and Explain

	Advertised of the second s	the second s
Seconsted	10	Your minim
leaching time:	minute-	teaching time:

- Have students read the questions and think about their answers.
- Have several students share their answers to the questions.
- Then ask:

Do you take dreams seriously? Why? Why not? When you dream, what do you think your unconscious is trying to tell you?

Do you usually tell people about your deenns? Why? Why not?

Option: 1+5-10 minutes] Have pairs role-play a conversation about a dream, using Carolyn and Andrew's conversation as a model. Ask volunteers to present their conversation to the class.

Relate to Personal Experience

Suggested teaching time	minutca	Your actual teaching time:	
----------------------------	---------	----------------------------	--

 After pairs are finished talking, invite students to tell the class about their partner's dream. The class can vote on which dream is the strangest or the most interesting.

STARTING POINT

Suggested	10-33	Text actual
maching time:	minutes	teaching time:

Pair Work

- Have students scan the list of dream topics and then complete the checklist.
- Have students discuss their answers with a partner.

Discussion

- Encourage students to talk about dreams they've had that deal with the specific topics. As a class, discuss possible meanings of these dreams.
- Take a class poll. Ask:
 - How many people never dream? How many people rarely remember their dreams? How many people usually have pleasant dreams? How many people often have nightmares?
- . Then ask individual students.
 - Are your dreams usually realistic or unrealistic? Explain.
 - Do you usually remember the details of your dreams? Give examples.
- Finally, invite students to answer the Discussion questions.

Option: [+5-10 minutes] Have students create a bar graph or pie chart to record the information from the class poll. Students can then poll class members to find out how many people usually dream about each topic. Students can graph this information as well.

Challenge: [+10 minutes] Have students write a paragraph describing the strangest dream they ever had. Then tell them to exchange papers with a partner. Tell the partner to identify key therees in the dream and to try to interpret it.

EXTRAS (optional)

Workbook: Exercises 1–2.
 MySummitLab: Preview

Sound Bites. Read and listen to a conversation about a strange dream.				
conversation about a strange dream.				
이 다섯 글로 만큼 안 하는 것을 알 것을 때 것 ~~~~~~~~~~~~~~~~~~~~~~~~~~~~~~~~				1
CAROLYN: You won't believe the dream I had last night!	100	100 million		1
ANDREW: Oh yeah?				1 -
CAROLYN: I was driving in the car and,	and the second second		ALC: NOT	1000
as usual, it started shaking and ER	0-	and the second s	1	1000
making funny noises.	1. 30	A Statistics	And in case of	
ANDREW: What's so weird about that? CAROLYN: Well, listen to what happened nex	13		1000	
There was this clap of thunder, and sudden		The local data		1000
I was on the back of some giant bird.		and the second second	100	
ANDREW: OK. Then what happened?		and the second second		
CAROLYN: Nothing. The alarm went off, and ANDREW: Hub. Sounds like your unconsciou			1 5	
to tell you something.	s is uying	and the second second		5
CAROLYN: Like what?		and the second second	Au A .	-
ANDREW: Like maybe it's time to buy a new o	tar?	And I all the second		
Think and Explain. With a partner,			to any and	-
answer the questions, using information				- and the second
from Sound Sites and your own ideas.				
 Why do you think Carolyn tells 				
Andrew her dream?				
Why do you think Andrew says				and the second second
Carolyn's unconscious is trying to tell her something?				
ce time in a summaria.				
E Relate to Personal Experience. Ha	ve vou			
ever had a dream that was strange? Tell				
partner about it.				
				-11
STARTING POINT			_	
Pair Work. What kinds of dreams do y	ou usually have? Check	all the items that ap	ply. Compare and	discuss
your answers with a partner.	124		199	
□ I never dream. □ I rarely remember	my dreams. DMy d	reams are very plea	isant. El t'have	scary nightmane
My dreams are usually about				
I family	[] food	🗖 flying		
[] friends	water	🗋 fallin	M	
E strangers	I fire		s chased	
famous people	L] animals	D other		
and minima become	teret (PEA tere a tereter	(m) butter		
Discussion Development				
Discussion. Do you think dreams hav	e meanings? Why do y	ou think people dream	m2	

Present your views on superstitions

A G Grammar Snapshot. Read the responses and notice how non-count nours are made countable.

Are you superstitious?



GOAL

languagedownload.ir

"Me? No way, I don't believe in any of that silly stuff. But my grandparents did. They believed in the evil eye - that people can herm you just by looking at you. When I was a kid, my grandmother made ine wear a lucky charm that looked like an eye-as a kind of protection Pum is I man sinvays afraid of this chann?"



"Generally, no. But I have to admit that them are some things I'll always do just in case. For example, they say it's bad luck if you accidentally spill sell. Well, five misc heard that It's good luck if you throw a few grains of salt over your. shoulder. So I do that, I guoss that makes me kind of superstitious, doesn't #7*



"Only when it contex to ane thing-golf. Whenever Fpipy golf. I write my lucky socies. No matter how many. games of golf I pluy. I never forget to wear them. Hey, you never know. Anything you so for good luck can't hurt. Bigfit?" BILL



"Well, I projection temp shull, which is a way of setting up your environment to attract pood keik. According to hing shui, water hords positive energy that attracts good things, like money and love, into your life. So I strains knop a large bowl of water filled with faits near my front door. Some people might call that superstition, but I don't agree. It's just a traditional way of doing things."

a piece of (hist / paper / wood, / metal / indvice)

a type (or kind) of (energy / behavior / courage)

a symbol of flove / companionship / atomstyl

an act of (kindness / love / hated / mill

a grain of (sand / sait / rice / cogars

a game of (tenns / socuer / chess)

an article of (clothing)

a clap of (thundar)

a foot of (bread)

a bolt (or tlast) of justing

a drop of (rain / coffee / water)

a bowl of pice / soup / contails

STAL Corpus Notes: The phrase you never show occurs quite frequently in micrinal Make Personal Comparisons. Spoken English and is alten Introduced by Interjections like Hey, Ah, and Well Which person are you most like? Why?

SIZE: Corpus Notes: A common learner error is treating bread and activo as could be nouns. For

example. For brankfust I had a brend mak, and exampled eggs. I ested one of my buschers for an advice. Phrases that make non-count nouns countable

Grammar. Non-count nouns made countable 305

A non-count noun is neither singular nor plural. Except in certain circumstances, it is not preceded by an article. A non-count noun can be preceded by certain quantifiers such as much, a lot of, a little, and some.

Some propie believe a little spilled salt in bad luck.

NOT Applied unit in bod luck. OR Spilled sait aim bart luck.

Many non-count nouns can be made countable by using a phrase to limit them or give them a form.

If you want to give someone some truit, it's better to give two places of fruit instead of one. One piece might be unlucky,

- If you spill sait, you might have ball suck. You should throw
- a few grains of sait over your shoolder to make sure you don't.
- A clap of thunder after a funeral brings good lock.

Some nouns can be used in both a countable and an uncountable sense.

According to popular ballef, a lucky charm that looks like an eye can protect people against the evil eye. (Incountable use)

The belief in the svil aye is a supersubon common to a number of different cultures. (Countable mie, singular form)

Superstments are popular beliefs that are percent down from generation to generation. (Countable use, plural form)

GRAMMAN BOOSTER FOUL

Now phrases that make non-course

POUNT IMMEDIA

+ More non-count nouna with both a countable and an unmuntable serve

Nouns used in both a countable and an uncountable sense a truit - a single place of truit Guit - a type of food. a light = a light sources such light = a type of energy as a light built, laino, etc. motal = a type of substance a metal + a specific substance, such as gold or steel ball - all the hair on the head - her - a single hair shampoo = soop for your hillin a shampoo = a brand of shampoo chance = kick a chance - a possibility.

languagedownload.ir

Grammar Snapshot

Toppeated	10	Ynior activial	
carthinig tilles:	eniensten .	traching time:	

- · Have students look at the photographs-but not the text below them-and guess wivether each person is or isn't superstitious. Ask for a show of hands and write the numbers on the board. Leave them on the licard for use later.
- Have students read and listen to the four people. answer whether or not they are superstitious.
- To check comprehension, ask:
 - What is the belief about the cull eye? (People can harm you just by looking at you.)
 - What can people do to protect themselves from the coil eye? (wear a lucky charm that looks like an eye) Is spilling salt considered good luck or bid luck? (bad
 - hick) What surprestition about sall is considered good luck?
 - (throwing a few grains of salt over your shoulder) What is ferg shui? (a way of setting up one's environment to attract good luck)
 - Accurding to fing shut, what kind of energy does unive haud? What does the energy do? (It has politive energy that attracts good things, like money and love, into one's life.)
- Have students read and listen to the responses again.
- . Then call on students to read the hold words in each quotation. Ask What is the non-count nonn in each hold plume? (protection, salt, golf, water) What plume makes each noun counteble? (a kind of protection; a fewgrains of salt, games of golf; a large bowl of water) Have students scan the quotations for a non-count use of the nours salt, call, and noter. (.... it's bad lock if you accidentally spill salt. Whenever I play golf; water holds positive energy)
- Ask Which if the four people do you think is superstitutes? Why? Refer to the numbers on the board. Ask Were your guesses correct? How many people accurately guessed who uses or usesn't superstitions? Then ask Are you imperstitions? Why? Why not?

Culture note: Frug slimi is a Chinese term for the words wind and water and refers to a practice of positioning objects to achieve the greatest balance and harmony. It is based on the belief in the positive and negative energy that is present in all things. Feng shui consultants advise clients how to set up their surroundings-for example, how to organize the furniture or where to place green plants in their homes or offices.

Challenge: [+10 minutes] Have students look up teng shui on the internet and find out other tips for setting up one's environment to bring good tuck. Then have students share their findings.

Make Personal Comparisons

Supposed	31	TUUP OLIVIA
teathing time:	ittitutie-i	teachine three
	and the same	the state in the

- . Have pairs discuss the questions. Then bring the class together and have students share answers.
- Take a poll to find out which person most students thought they were like.

Grammar

Suggestion	10-15	Wour actival
to arthering Cirtue	PROPAGES.	Intaching time

- Call on a student to read the first hold rule and example sentence in the Grammar box. Ask Besides salt, what other non-count nouns can you name? (Possible answers: juice, food, homework, money, time) Write students' examples on the board. Ask the class to create sentences with the non-count nouns, using the quantifiers much, a lot of, a little, and some. For example, We bought a lot of food before the storm. I have only a little homework tonight.
- · Ask a volunteer to read the second bold rule and oxample sontences. After each example sentence is read, ask What pirate makes the non-count noun muntable? (two pieces of a few grains of a dap of)
- Then have students read the list of phrases that make non-count nouns countable. Ask students to create pairs of sentences-one with flic non-count noun and one using a phrase that makes the noun countable. For example, My printer has run out of paper (non-count noum) I got five pieces of paper from the sincrefary; (countable nouri)
- Read the last bold rule to the class. Write the example. sentences on the board. Point out that the first use of tellicf is uncountable because it is used in a general or indefinite sense. Circle the article in front of the singular form of the countable noun and contrast it with the lack of article with the plural form.
- Then have students read the examples of riouns used in both a countable and an uncountable sense. Illustrate the difference by writing a pair of sestences on the board: I usually and a fruit when I'm hungry. Fruit is essential in your dist, bwith students to suggest pairs of settences for the other nouns in the list.
- Finally, cheit additional examples of nouns used in both a countable and an uncountable sense. (Possible answers: soda, cheese, fire, death) Provide example sentences as needed to illustrate the difference between the forms. For example, Their home unit destroyed by fire. We lit a fire in the fireplace.

* Inductive Grammar Charts

Grammar Practice

Suggested	5-10	Your actual
tauching time:	minutes	-teaching time:

- Explain to students that the exercise has three steps. First have them underline the thirteen non-count nouns. Remind students that non-count nouns are neither singular nor plural and are not preceded by a definite or an indefinite article. Then tell students to citcle four non-count nouns that have been made countable. Point out the phrases in which these nours appear, (grains of rice, a symbol of fertility, a symbol of elernity, piece of admice) Make sure students understand that one phrase (a symbol of) appears twice. Review that these phrases limit a noun or give it form. Finally, have students scan the underlined nours and find three nouns that appear in both a countable and an uncountable sense.
- After students work individually, have pairs compare answers. Then bring the class together and go over any difficulties or questions.

Challenge: [+5 minutes] Have students look again at the four phrases that make non-count nouns countable. Have pairs make the four nouns non-count and rewrite the sentences, adjusting the sentences as needed. (<u>Rice</u> symbolizes fertility, and plain gold rings symbolize elemity. Here is more advice.)

Grammar Practice

Suggested	5-10 minutes	Your article teaching time	
Naching Time:	- CONTROLOGIC	- Descripting million	

Call on volunteers to read the superstitions.

- Then have students scan the underlined nouns and think what phrases could limit them or give them form. If students need help, refer them to the list on page 52 of phrases that make non-count nouns countable.
- After students rewrite the superstitions individually, have them check answers with a partner. Then bring the class together and call on students for their answers. Confirm that all phrases students used are logical.

NOW YOU CAN

		1 A
Suggestient	10	Toor actual
truching time	minutes	maching tinter
THE REPORT OF A	1.1111122	March 1997

- Call on a student to read the list of Ideas. Ask Which
 of these things do you do? Why? Then have students
 suggest additional ideas they can list under Other
 specific supersitions.
- Call on a volunteer to read the example of a student's superstition. Ask Has anyone heard this superstition before? What are some other superstitions about mine? (Possible answer: Pouring wine with the left hand brings bad luck.)

Use the Grammar

 As students write down their classmates' superstitions, remind them to try to use phrases to make non-count nouns countable. Circulate while students interview each other and assist as needed.

D Project

- Have students work in groups to create a chart on paper or on the board. Encourage students to add drawings or magazine pictures.
- After groups discuss their superstitions, or lack of them, invite them to share what they learned about each other with the class.

Challenge: [+10 minutes] Have students write a paragraph explaining a superstition they or someone they know believes in strongly. Tell them to try to use phrases that make non-count nours countable. Have them refer to the list of plurases on page 52 as needed. Collect the paragraphs and give students individual feedback.

EXTRAS (optional)

- Grammar Booster
- Workbook: Exercises 3–6
- · MySummitLab: Lesson 1

LESSON PLAN

Grammar Practice. Underline the non-count nouns in the article. Circle the examples of non-count nouns made countable. Find nouns that are used in both a countable and an uncountable sense.

At Western weidings, people perform some rituals that prove their unconscious <u>belief</u> in superstitions. There's a chance that <u>minforming</u> will follow if the rituals are not observed, and no one seems to be willing to take such a tisk. Throwing rice at the bride and groom is a ritual based on a superstition. So is wearing a plain gold wedding ring. Grains of rice are a symbol of femiling and plain gold rings are a symbol of genring. My <u>advice</u> to those getting married and looking forward to a long-lasting relationship is that they leave nothing to <u>chance</u>. However, since there is no guarantee that happiness will follow, here is one more piece of <u>advice</u>—that they nummer their relationship by sharing companionalug and love, which are far more important than good <u>hick</u>!

Grammar Practice. On a separate sheet of paper, rewrite the superstitions, using a phrase to make each underlined non-count noun countable. Only the phrases used to make the underlined non-count nouns countable have been included.

- If you accidentally knock your hand against wood, you're gning to have a love affair, but if you knock your hand against <u>metal</u>, it's a warning of danger. a piece of wood / metal
- 2. Lightning will never strike a house where a fire is burning. a bolt / flash of lightning
- If you hear thunder and the sound comes on your right side, then you can expect good luck for the next twenty-four hours. a clap of thunder
- 4. Letting the first rain in May touch your face brings you luck throughout the year. drop of min
- 5. If you sew or repair clothing while you are wearing it, bad luck will follow. an article of clothing
- 6. Turning bread upside down after a slice has been cut from it will bring bad luck. a loaf of bread
- 7. Never stare at someone while you are eating rice, or you will slowly become ugly. a bowl / grain of rice

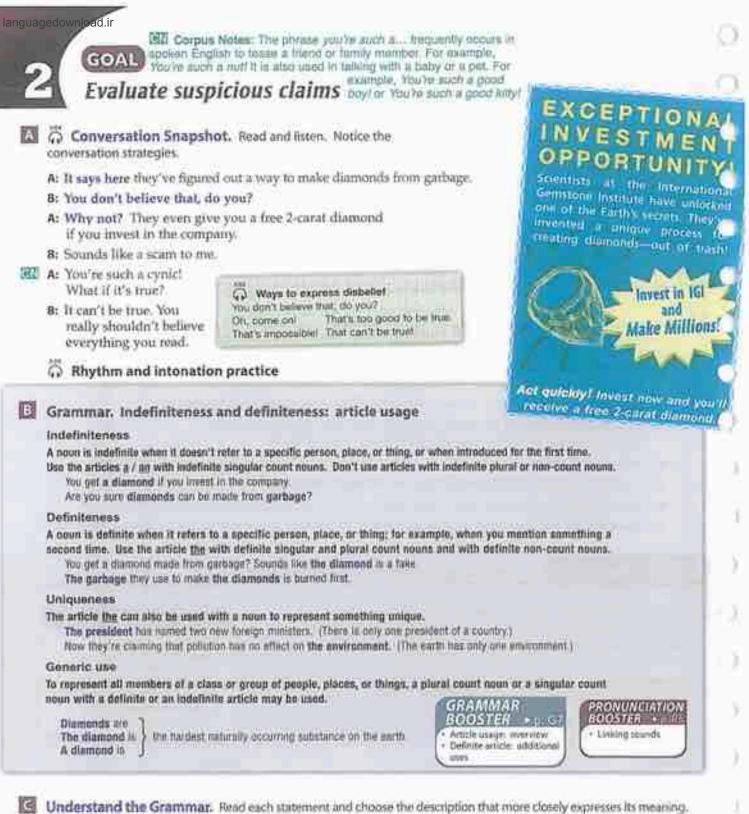
NOW YOU CAN Present your views on superstitions

might be worthwhile and which superstitions are practiced even when people don't

"believe in them." Discuss your reasons.

ising phrases to make non-count r name: Peal heleierez spilling a aray al. hine while preparing a teast hinego good lact	ouns countable when possible.	eracticing astrology practicing leng shul making withins canying lucky charms atvolding certain unlucky actions other specific superstitions.
name:	name:	name:

53



- 1. Morning snow makes highways dangerous. (a) refers to morning snow in general
 - b. refers to the snow that fell this morning
- 2. I think superstitions are ridiculous.
 - (a) refers to all superstitions
 - b. refers to some superstitions
- 3. The diamond they sent me is a fake. a. refers to diamonds as a member of a class (b) refers to a specific diamond we know about
- 4. Some cultures regard the shark as a sign of luck
 - a. refers to a specific shark we know about (b) refers to sharks as a class or group-
- 5. The queen will address Parliament this week.
 - (a.) refers to a specific queen
 - b. refers to queens generically
- 6. A queen can address Parliament.
 - a, refers to a specific queen
 - (b) refers to queens generically

Conversation Snapshot

anguagedownload.ir

Suggesteri	3-10	Your actsial	
beacting time:	REFIT	toaching time:	

Thuse conversation strategies are implicit in the model:

- Use It says here to share information from an article.
 Use expressions such as That's impossible to invite
- someone to reconsider a belief.
- Ask Why not? to detend a position.
- Have students read the ad for the International Genistone Institute. Then ask Would you intest in IGI7. Why or unity nut?
- Ask a volunteer to read the lesson title. Tell students that a *expiritive cleim* is a claim that you think might be false. Tell them that they are going to read and listen to a conversation about just such a claim. Explain that a scou is a way to get money by fooling people. For example, an ad for a diet pill that promises to help you lose twenty pounds in one week is a scam.
- After students read and listen, ask: Who is skeptical about the ad-Student A or B?
 - (Student B) What does Student A call Student B? Why? (a cynic, because Student B doesn't believe that the ad
 - could be true) What are the maintriany claims in the add (Theory
 - What are the mightious claims in the ad? (They make diamonds out of trash. You can make millions by investing in the company. You'll get a free 2-carat diamond for investing in the company.)
- Have students read and listen to Ways to express disbeller. Then have them find two ways to express disbeller in the Conversation Snapshot. (You don't believe that, do you? It can't be true.)
- Have students read and listen again. Then ask Do yaw think the ad is a scam? Why? Why not?
- Call students' attention to the conversation strategies highlighted in the model.

Language note: A cyute is someone who is critical of other people and doesn't think that they have honest reasons for doing things.

Project: Have pairs write their own ad that includes a scam. Encourage students to be creative and to make the ad authentic, using illustrations if possible. Then have pairs present their ads to the class. Tell students to respond to the ads, using different ways to express disbelief. Create a bulletin board display of the ads and label it "Find the suspicious claims."

Rhythm and intonation practice

Supprinter		TOUR ACTOR
truching time:	another a	toraching time

- · Have students repeat chorally. Make sure they:
 - use rising intonation for do you?
 - use emphatic stress for me in Sound: like a scan fo me and <u>can't</u> in II can't be true.

Grammar

Suggested	10	Your actual
teacting time:	entoutes.	Emarchilling clime:

- Have a volunteer read the first bold rule about indefiniteness in the Grammar box. Read the first example sentence and ask is the reference to a specific diamond? (no) Read the second sentence and ask is the reference to specific diamonds? (no) To specific garbage? (no) Explain that there is no indefinite article in the second sentence because diamonds is a plural nouv and garbage is a non-count nour.
- Read the second bold rule about definiteness and the example sentences. Ask Why is the used in the example sentences? (The diamond and the diamonds refer to the diamond that was already mentioned: You get a diamond made from garbage? The garbage refers to specific garbage. the garbage they use to make the diamonds.)
- Call on a student to read the fitted bold rule about uniqueness and the example sentences. Suggest or clicit other examples of noons that represent something unique, such as the moon or the Internet.
- Have a volunteer read the fourth bold rule about generic use and the examples. Point out that each example has the same meaning. On the board, write Tours are dangeroon creatures. Have a student express the same meaning using the figer and a tiger. (The tiger / A tiger is a dangerous creature.)

Note: Additional article usage is covered in the Grammar Booster for this unit.

• Inductive Grammar Charts

Understand the Grammar

Suggested	5-10	Witer actual
teaching tinis:	mimatus	Heathing firms

- · Have students complete the exercise individually.
- Then have students compare answers with a pariner. Bring the class together to discuss any questions.

Grammar Practice

Toggested	10	Your active
leading time:	- minutes	teaching sime:

- Have students underline the noun that follows each blank. Remind students to think carefully about whether the context expresses indefiniteness, definiteness, uniqueness, or generic use. Refer them to the Grammar box on page 54 if they have difficulties.
- Then have students complete the exercise individually and go over the answers with a partner.
- Itring the class together and have students explain why they chose each answer, referring to the rules on page 54. (1, a machine: indefinite singular count noun; X people: indefinite plural noun; the machine: specific thing, mentioned a second time; 2. X carrots: generic; X vitamins: indefinite plural noun; a glass: indefinite singular count noun; X years: indefinite plural noun; 3. X weight: indefinite non-count noun; the diet: specific thing, mentioned a second time; 4. X money: indefinite non-count noun; an organization: indefinite singular count noun; the organization: indefinite singular count noun; the organization: specific thing, mentioned a second time; X hair: indefinite non-count noun; 5. the hat: specific thing, mentioned a second time; the sum unique)
- Point out the guaranteed weight loss in item 3 of 10 kg per week. Tell students that this would be an astonishing weight loss of 22 pounds per week.

Challenge: [+5-10 minutes] Have pairs create a twoline product claim, following the items in the exercise. Then tell pairs to rewrite their sentences, leaving a blank instead of an article before each noun. Have them also include a blank before a noun that doesn't take an article. Circulate and assist as students work. Have pairs exchange sentences with another pair and complete the sentences with articles as necessary. Then have pairs read their product claims to the class.

NOW YOU CAN

Supprised	10-35	Vour actual
Teaching time	minutes	tracting time

Group Work

- Have students look again at the product claims in Exercise O. Ask Which product claims do you think are believable? Unlikely? Ridiculous?
- Then have students recall suspicious claims they have seen on TV or in advertisements. Write these claims on the board. Have students support their opinions about which ones they think are believable, unlikely, or ridiculous.

Use the Conversation Strategies

- Have volunteers read the ads. Clarify vocabulary as needed.
- Refer students to the Convenation Snapshot on page 54 to review evaluating suspicious claims. Tell students to review as well Ways to express disbelief.
- Create a conversation about one of the ads with a more confident student. Play the role of Student A and demonstrate an interest in one of the ads. For example, It says here that you can est anything you want. It is not necessary to have a complete conversation but only to get the activity going.
- Then have pairs discuss the suspicious claims in the three ads. Tell the claim that one student can be cynical and the other can be more guillible, as in the Conversation Snapshot.
- Reinforce the use of the conversation strategies; for example, make sure students look like they mean it when they express diabelief.
- After pairs have discussed the ads, ask volunteers to present their conversations to the class. Then ask Which of the three ads do you think is must believable? Why? Least believable? Why?

Language note: Fussy means hard to please or unhappy. It is often used to refer to bables. Point out that the article the has been dropped in the ad for the audio CD: prefect for car or steeller! This ornission is typical of the language used in ads and headlines but is not acceptable in written or spoken English: perfect for the car or the steeller!

Conversation Prompts

EXTRAS (epillonal)

- Grammar Booster
- Pronunclation Booster
- Workbook: Exercises 7-8
- MySummitLah: Lesson 2

A

8

Grammar Practice. Complete the statements about product claims. Insert a. an, or the before a noun or noun phrase where necessary. Write <u>X</u> if the noun should not have an article. Explain each answer.

Machine is Indefinite and Introduced for The first time

- A British company claims to have invented
 ^a machine that allows × people to talk with their pets. The machine, called the PetCom, will be available this fall.
- It's well known that X carrots are a good source of X vitamins. In fact, research has determined that drinking a glass of NutriPure carrot juice every day can add X years to your life.
- The WeightAway diet plan promises to help you lose X weight fast. The company guarantees
 that people following ______ diet plan can lose up to 10 kg per week.
- Last week, the news reported that thousands of people had sent. X money to an organization advertising a shampoo that the organization claimed would grow X hair overnight.
- Our Intellibut is guaranteed to make you smarter. Special mirrors on _____bu__ hat use the power of _____bu__ sun to increase brain activity.

NOW YOU CAN Evaluate suspicious claims

Group Work. What suspicious claims have you seen on TV or in advertisements? Write the claims on the board and decide which ones you think are "believable." "unlikely," or "ridiculous." Explain your opinions.


Use the Conversation Strategies. With a partner, use the Conversation Snapshot as a guide to evaluate these suspicious claims. Start like this: "It says here..." New Audio CD Keeps Babies Asleep All Night!

New technology creates sounds that calm even the fussiest infant! You'll never have to wake up in the middle of the night again! Call 1-800-SHH-BABY new to order. As a bonus gift, the first 100 callers will receive a free portable CD player, perfect for car or stroller!

Attract your Soulmate!


Put our amazing hucky charm in your pocket and you'll receive a marriage proposal in one week. Guaranteed! If you're not completely satisfied, we'll refund your money.

Guarantees Weight Loss! Eat anything you want. Just drink Miracia Juice <u>before</u> you est and watch the weight melt away! We promise you'll see big results in just 24 hours! Buy now and get two bottles of Miracle Juice for the price of one!



Discuss fears and phobias

- Reading Warm-up. What are you most alraid of? Do your fears ever interfere with your life?
- Reading. Read the article. Which phobias do you think would be the most difficult to live with? Explain.



- 1 Are you so terrified of getting on a plane that you avoid traveling? Does seeing a spider in the sink make your blood run cold? When you go to the doctor for a thot, does the sight of the needle make you want to run the other way? If these situations—or the sight of blood, standing at great heights, going to the dentist, or being in open spaces—fill you with dread, then you may have a phobia.
- 2 Phoblas are often laughed off as being totally irrational. People who don't have these fears find them difficult to

understand. 'It's all in your mind' is a common response. But it's believed that 10% of the population has some kind of phobia or overwhelming anxiety—and for them. it's no joke:

3 We all have a built-in defense system to protect ourselves from danger. Our heartbeat gets faster, our throat goes dry, sweating increases, and we do anything we can to remove ourselves from danger. This is normal. But phobias are exaggerated fears, usually unrelated to real dangers, and trying to avoid the cause only makes the phobias worse.

4 The list of recognized phobias is enormous, ranging from fear of spiders (arachnophobia) to fear of technology (technophobia). People can develop fears of almost anything. For some being in social situations fills them with dread that others are looking at them critically or taking about them behind their backs. People with phobias often feel embarraised or silly for having their fear. Although they know there is no actual danger, they're unable to make the fear go away.

5 If a phobia or an anxiety takes over your life, you may want to do something to try and help you deal with it—or

On your ActiveEpok disc: Reading Glassery and Extra Reading Comprehension Questions even eventually overcome it. Let's say you're afraid of the dark. Try skeeping with a night light so that it's not so dark. The phobia won't necessarily go away, but you may be able to get a good night's skeep. There are a number of relaxation techniques you can try, such as medication or deep breathing, which can help you control your anxiety.

6 And by all means, if you find the phobla getting in your way, interfering with doing what you want to do and being who you want to be, talk to your doctor. Chances are your phobla is not as went as you may think it is. Seep in mind that you're not alone, and your doctor can probably help you

There are hundreds of phoblas, and they each have a name -- some you may have never beard off arrest that height ageraphobia: open spaces anthrocobobia: numbers avioutional through Immtophilia: thunder and lightning elastrophubia: endoted spaces dentuphoble: dentists hydrophobia: water mechanophilian machines ancrophobia: death nyctophabin: the dack explorated at dreams. technophobic technology second hubia: Sociego ets er strattgers

Information sources: www.bbc.comand.www.phobladist.com

Scan for Information. Scan the article and write the number of the paragraph that attempts to address each of these questions. (Do not use a number more than once.)

3	How are phobias different from normal fears?
5	What can you do to deal with a phobia?
-4	What different types of phobias are there?
б	What should you do if your phobia gets out of control?
2	How are phobias generally perceived?
t,	How do you know if you have a phobia?

C

Reading Warm-up

anguagedownload.ir

Suggested teaching time	. B	Your actual beaching time:	
----------------------------	-----	-------------------------------	--

- · Read the lesson title and then ask What's the difference between a fear and a phobia? (A fear is a feeling that something bad will happen. A phobia is a strong, usually unreasonable fear.) What's anxiety? (a strong feeling of worry)
- · Have pairs discuss the questions and then bring the class together. Have students share their fears-
- Then ask What do you think people can do to help manage. their fears? Write students' answers on the board and leave them as a reference for use with Exercise 0. (Possible answers: face their fear to try to overcome it; think pleasant thoughts to distract themselves; see a psychologist or take medication in more serious cuses)

Q Reading - 8

	Suggested teleching time:	10-15 minutes	Your actual traching time:	
--	------------------------------	------------------	-------------------------------	--

- · Before students read, have them look at the picture. Tell them to imagine themselves in an airplane during a storm. Ask How would you feel in this situation?
- Have a student read the first paragraph. Ask: Does anyone answer suffer from one of these phobias? How do you don't with it?
- Then have students read the rest of the article. As a class, answer the question in the directions. Have students give reasons for their opinions.
- Have students read the list of phoblas. Ask: Which phobias might describe someone's valction to the picture? (aviophobia, brontophobia, nyctophobia, claustrophobia)
 - Are there any phobias that you've never hourd of? Do you or do people you know have any of these phobias?
 - Which phobias do you think are the most common? Least commun?
- To check comprehension of the article, ask: What percentage of the population has a phobia? (10 percent)
 - How do we react physically when we experience fear? (Our heartbeat gets faster, our throat goes dry, sweating increases, and we do anything we can to remove ourselves from danger.)
 - What are some mays to manage a phobia? (trying to change the situation that causes the phobia--such as sleeping with a night light If you're afraid of the dark; practicing relaxation techniques; seeing a doctor)

- · Refer to the list on the board of students' suggestions elicited during Exercise A. Ask Are any of the usua to manage fears and phobias the same?
- Have students read and listen to the article.

Language note: Something that makes your blood run. cold makes you very frightened.

Option: [+5-10 minutes] Have students choose a phobia from the list in the article. Then have them write a statement about the phobia, but without mentioning its name. Ask volunteers to read their statements to the class. Have the class guess which phobia is being described. For example, I use riding in an elevator to the 18th floor when suddenly it stopped between floors for alumit three minutes. The elevator was small and very crowded. I was so sound? (claustrophobia)

Project: Have pairs interview each other about their phobias. If students don't have any phobias, or if they don't want to talk about them, instruct them to talk about one of the phobias in the article. Write these interview questions on the board:

What phobia da you have? How does it affect your life? What do you do to deal with it? What advice would you give another person with this phobia?

Then tell pairs to interview five people outside of class. They can use these interview questions or make up their own. Have pairs summarize their findings. Take a poll to determine which phobias are most common and how people generally deal with them.

Scan for Information

Suggesterd		Your actual
isoching time:	minutes	traching time

- Review that scan means read through something quickly to find a specific piece of information.
- Have students complete the exercise individually. Then have them compare answers with a partner.

Reading Strategles A-High Trinking

- + Reading Speed Calculator
 - Extra Reading Comprehension Questions
 - Reading Glossaries

D	Ģ	Vocabular	У	
	Ī	Suggested	5-10. menutes	Your act

- Have students listen and practice.
- To further illustrate meaning, write the following example sentences on the board or photocopy and question distribute them:
 - I <u>made up my mind</u> not to live in fear of flying because I didn't want restrictions on my ability to travel.

- She's afraid of being bitten by a shark each time she swims in the ocean, but the fear is all in her mind.
- He was about to get on the bus, but he suddenly got scared and changed his mind.
- Keep in mind that phobias don't just go away on their own.
- Put the fear of needles out of your mind—you just have to get that vaccination before you go to Botswana!
- My friends thought I was out of my mind when I refused to take the elevator with them, but the irrafh is I'm a little claustrophobic.
- Have students read the sentences. Discuss meanings. Then ask students to paraphrase the expressions with mind. (Possible answers: 1. decided; 2. ten't real OR is imaginary; 3. decided not to get on the bus; 4. Pay attention to the fact; 5. Don't worry about; 6. was crazy)
- If students are still unsure of the meaning of any expressions, elicit additional sentences.
- Then have students listen and practice again.

Vocabulary Practice

Suggested	10	Your actual	
traching time:	minutine	teaching time:	

- Tell students to think carefully about the context of each sentence. Remind students to make all necessary changes, including changing the verb forms.
- After students complete the paragraph, have them compare answers with a partner. Then bring the class together and review the meaning of any expressions students had difficulties with.

• Vocabulary-Building Strategies

NOW YOU CAN

Supportent	10-15	Your actual
eaching time:	minutes	Maching Simu:

· Discourse Strategies

Frame Your Ideas

- Have a student road (he title of the questionnaine. Ask: What do you think the expression be chicken mome? (be afraid of something)
 - What do you think might be the origin of this expression? (the fact that chickens are easily frightened)
- Call on volunteers to read the situations in the questionnaire and the rating chart. Then read the box on interpreting your score. Ask:
 - What do you think lionhearted monte? (brave—a lion is considered a symbol of courage)
 What do you think nail-biter means? (nervous or scared—a person who bites his or her nails a lot)
 What do you think total chicken manue? (The person is afraid of almost everything.)

Then ask individual students to predict the category they will be in. Ask Which description do you think fits you best? Why?

- Have students fill out the survey for themselves and then compare responses with a partner.
- Bring the class together and ask students to share which category they're in, based on their scores. Ask Whe predicted their description correctly? If you didn's, were you close?

B Discussion

- Poll the class to see which situations elicited the most fear. Write the situations on the board. Ask Has anyone experienced these situations? If yes, give details.
- Then have groups discuss why they think these situations elicit the most fear. Tell them to suggest ways to overcome the fear of these situations.

Language note: Sct someone off means upset someone.

Option: [+10 minutes] Have students refer to the list of phobias on page 56 to see how many of the fears in the questionnaire have an official name. For example, fear of heights is called acroptobir. Then have students create additional situations for a survey on fear, using the list of phobias for ideas. For example, You have to learn how to use a new computer program. Have students name the phobia (technophobia) and rate how afraid they are of the situation.

EXTRAS (optional)

- Workbook: Exercises 9-11
- MySummitLab: Lesson 3

T57

languagedownload.ir

E

SE Corpus Notes: The phrase change one's mind is frequently followed by the preposition about. For example, She had changed her mind about running away or This book would change people's minde about him.

Vocabulary. Expressions with Mind. Listen and practice.

make up one's mind If you make up your mind to do something, you decide to do it no matter what happens.

change one's mind If you change your mind, you change your opinion or decision about something.

keep (something) in mind. If you keep something in mind, you pay attention to a piece of information because it may be important or helpful. put (something) out of one's mind If you put something out of your mind, you try not to let it worry or bother you.

be all in one's mind. If something is not real and a person is imagining it, you can tell the person, "it's all in your mind."

be out of one's mind If people believe you are out of your mind, they think you're behaving in a way that is crazy or foolish.

Vocabulary Practice. Complete the paragraph with expressions with mind. Make any necessary changes.

Although Samantha hail always had a fear of flying, she finally made up her mind to travel

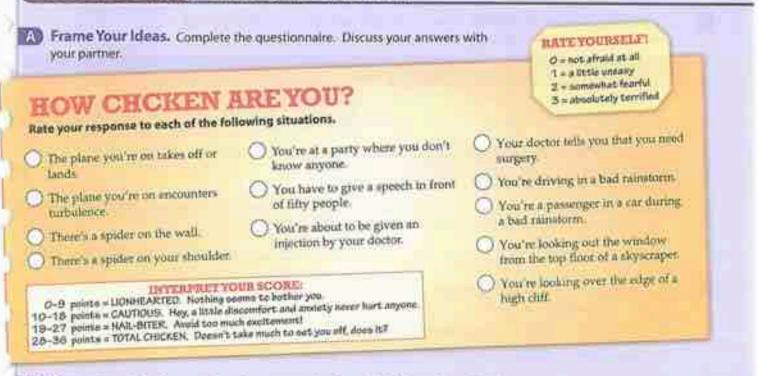
by plane. Her friends had told her she could overcome her fear if she kept in mind

that there are very few plane accidents. However, just before boarding the plane, she

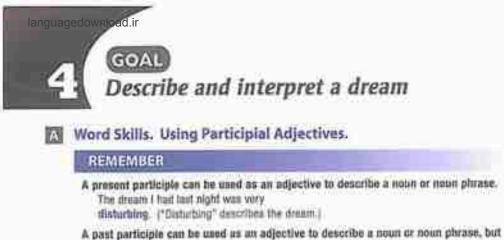
changed her minded decided not to take the flight. When she suddenly turned around and ⁽²⁾ said, "I just can't get on this plane," the other passengers thought she cut of her mind She was afraid the plane would crash, and she couldn' Put it out of her mind there was no

real problem. It was all in her mind but she couldn't control her phobia.

NOW YOU GAN Discuss fears and phobias



Discussion. Use the questionnaire to survey the class. Which situations elicit the most fear? Why do you think so many people in the class found those situations frightening? How rational are those fears? What are some ways to overcome these fears?



it has a passive meaning.

confusing	conturnet
depressing	depressed
disappointing	disapponted
gisturbing	distantion
enhbarrussing	embarrassed
aningMening	mighted
exciting	excited
taxinating	tascended
frightening	Inghiered
shocking	abooked
starting	otortied :
pulprising	Desinguised

After I woke up from the dream, I felt very disturbed by it. ("Disturbed" describes how the dream made me feet.)

Word Skills Practice. Circle the correct participlal adjective. Make a check mark next to those with a passive meaning.

- The violent images that appear in dreams can be very (shocking)/ shocked). But psychologists say we shouldn't be (shocking //shocked) by anything that appears in our dreams.
- 2. Mark found his frequent nightmares extremely (depressed / depressing).
- I was (surprising / surprised) to learn that everyone has dreams, even if they don't remember them.
- Researchers were (fascinating / fascinated) by the discovery that young children do not dream about themselves until the age of three or four.
- Sometimes nightmares are so (startling / startled) that the brain reacts, causing some people to jerk their arms and logs suddenly while they sleep.

Listening. Listen for Details. Listen to the radio call-in program. After each call, answer the questions about each dream. Answer: will vary, but may include:

Margo's dream	Simon's dream
 How often has she had the dream?	1. How often has he had the dream?
Every night for about two wooks.	Only
2. How does she feel during the dream?	 How does he feel during the dream?
Helplons, torribod	The dream put him in a great mood.
 What effect does the dmain have on her afterward?	 What effect does the dmarn have on him afterward?
She leets nervous and worried for the rest of the day.	He felt really optimistic.

Listening. Compare and Contrast. Listen to the two calls again. Then after each call, summarize and compare and contrast:

- 1. Margo's and Dr. Walker's interpretations of Margo's dream
- 2. Smon's and Dr. Walker's interpretations of Simon's dream

Discussion. Do you agree with what Dr. Walker says about dreams? If not, what purpose do you think dreams serve? Do you believe they predict the future? Listen again if necessary.

🗉 😡 Listening

Suggested	10	Thur actual
teaching time:	minutes	Teaching lime

Word Skills

anguagedownload.ir

Suggested	5-18	Your actual
leaching time	minutes	Reaching Grue

- As a review, write on the board present perficiple. Remind students that a present participle is the base form of a verb + -ing. Write on the board satially, among smetra Elicit the present participles of these verbs. (satisfying, annoying, exciting) Then write on the board post perficiple. Remind students that a past participle of a regular verb is the base form of a verb +-ed. Elicit the past participles of these verbs. (satisfied, annoyed, excited)
- Call on a student to read the first bold rule and example sentence. Flave students look at the list of pretent participles in the left column of the chart. Ask students to repeat the example sentence using one of the present participles; for example, The dream Thad last night was very confusing / exciting / wriprising.
- Then have a volunteer read the second bold rule and example sentence. Have students look at the list of past participles in the right column of the chart. Ask students to repeat the example sentence using one of the past participles; for example, After 1 woke up from the draim, 1 felt very confused / excited / surprised by it.
- Make sure students understand the difference between the first and second example sentences. In the first sentence, disturbing describes the dream. In the second sentence, disturbul describes the speaker, how the dream made him or her feel.
- Point out that past participles used as adjectives are sometimes followed by by + the agent that causes the action. In the second example sentence, the agent is it, referring to the dream.
- On the board, write I. The class was vary baring Z. Jill was vary baried in class. Ask Do these sentences have a similar meaning? (yes) Then write 3. Jill was vary having in class. Ask Does this sentence mean the same thing in the other two? (no) What does it mean? (Jill is a horing person. Baring describes Jill.)

Some participial adjectives

 Have students read and listen to the participial adjectives in the chart. Then invite students to suggest pairs of sentences using pairs of words from the chart; for example, I use disappointed by the monip. It uses very disappointing.

Word Skills Practice

Seminsteel	3-10	Your actual
ewities time	HTINAIDER.	beiger Philling Satthant

 To provide more practice, have students rewrite each sentence, using the other type of participial adjective

(Suppression) - Vocabulary-Building Strategies

- To introduce the topic, ask a couple of volunteers to describe a good or bad dream they've had. If no one wants to share, give an example of your own; for example, I often dream that I'm climbing up a hill, but I can never get to the top. Then ask What do you think this dream manus? Tell students that they will learn something about interpreting dreams in the listening.
- Have students listen to the entire radio call-in program with their books closed.
- Then have students listen to the first call and Dr. Walker's interpretation. Ask What's Margo's drawn? (She's falling into a dark, endless tonnel.)
- Have students laters to the second call and Dr. Walker's interpretation. Ask What's Simon's dream? (He's flying like a bird.)
- Have students listen again. Tell them to complete the left side of the chart after the first call and the right side of the chart after the second call.
- Have students check answers with a partner. Review the chart with the class.

Language note: My hairt is pounding means my heart is beating very fast. Shake someone up means upset someone or make the person nervous.

For audioscript, see page AS6.

Listening Strategies

D G Listening

Riggestell	5-10	Thor actual
Headhing time:	PHYMDEL	Marning-time:

+ Listening Strategies

- Tell students to take notes as they listen in order to support their opinions during the Discussion.
- After pairs discuss the questions, bring the class together, Ask Do you agree more with Margo's and Simon's interpretations or Dr. Walker's? Why?

Discussion

Soggeneel	. 6	Your writeel
Deschirulg Wrive:	: minutes.	brathning time:

- Discuss the questions as a class. Ask Does anyone helieve that dreams have no purpose at all? Why do you think so?
- As students answer the third question, have them explain the reasons for their belief. Ask Has anyone coor had a dream about the future? Did it come true?

1

W YOU C	AN	
- Suggested	35	Your ectual
Seaching term	minutes	traching time

A Pair Work

- Tell students to look at the picture at the bottom of the page. Ask:
 - Do you think this is a picture of a good dream or a hid dream? Why?
 - Have you over had a dream about walking up a dark statecase? Was it a good dream or a last dream?
- Have students use a piece of paper to cover up the Possible meanings box on the right. Then have students read the items in the Common dreams box. Ask Have you had any of these dreams? Describe one of them. What do you think the dream meant?
- Then have students read the items in the Possible meanings box on the right and match the interpretations to the dreams. Students can also suggest other interpretations.
- Bring the class together and have pairs share the interpretations they wrote.

Notepadding

- To introduce the topic, take a poll by asking Who has had a recurring or monorable draim? Then ask Was it a good draam or a bad draam?
- Tell students to complete their notepad individually. If students don't remember a recurring or a memorable droam, tell them to make one up.

Pair Work

- After pairs discuss, have several volunteen share their dream with the class.
- After each presentation, ask the class: What interpretation of this dream could you suggest? Who has had a similar dream?
- Read the list of Common dreams in Exercise A and take a class poll to find out which are the must common among students. Ask Why do you think these dreams are the most common?

Option: [+10 minutes] Have students write a paragraph about their dream and a possible interpretation. Collect the paragraphs and give individual feedback.

Challenge: [+5-10 minutes] Write these four dream subjects on the heard. J. You are back in grade school. 2. You are walking alors in a large field 3. You are in a torsodo. 9. You are jumping out of an airpiana, Have students role-play conversations about the dreams, using participial adjectives. Refer students to the list of participial adjectives in Exercise A on page 58. For example, A: For been buring a disturbing dream lately. B; Tell me about it. I'm fiscinated by dreams. Maybe I can interpret it. A: Well, I'm malking alone in a large field and I'm <u>disturbed</u> about committing. It's actually kind of <u>depressing</u>, because I really hate being alone. B: Maybe that's what the dream is reflecting—how much you dislike being alow. Ask volunteers to role-play their conversations for the class.

EXTRAS contional

Workbook: Exercises 12-13
 MySummitLab: Lesson 4

NOW YOU GAN Describe and interpret a dream

Pair Work. If it is true that a dream can indicate the fears and wishes of the dreamer, how would you match the common dreams below with some possible meanings? If you don't find a meaning you agree with, write your own interpretation.

Commun dreams

falling from a steep cliff

flying in a hot-air balloon

being chased by a terrible monster.

climbing an endless flight of stairs

failing an important exam

winning a sports event or contest.

Possible meanings

desire to escape a responsibility or task fear of failure high self-esteem pride in one's achievements desire for success lack of self-confidence

NotePadding. Write some notes on your notepad about a recurring dream—a dream you've had more than once—or a particularly memorable dream.

Who was in the dream?

How often have you had this dream?

What was it about?

What do you think it means?

Pair Work, Tell your partner your dream, using the notes on your notepad. Discuss alternative interpretations.

Writing: Describe a superstition

Subject-Verb Agreement

In English, verbs and subjects must always agree in number.

A belief in superstitions is very common in different parts of the world.

Remember these rules:

- When the subject and verb are separated by other words, the subject and verb must still agree.
 - The stories that my grandmother tells me are lascinating.
- When two subjects are connected with and in a sentence, the verb is plural.

A black cat and a broken mirror are symbols of bad luck.

When verbs occur in a sequence, all the verbs must agree with the subject.

My sister believes in ghosts, avoids the number 13, and carries a rabbit's foot in her pocket.

- When the subject is an indefinite pronoun like <u>each</u>. <u>excryone</u>. <u>anyone</u>, <u>somebody</u>, or <u>no one</u>, use a singular verb. Everyone worries about the cvil eye.
- When the subject is <u>all, some</u>, or <u>none</u> and refers to a singular count noun or a non-count noun, use a singular verb. Otherwise, use a plural verb.
 - If salt is spilled by accident, some is immediately thrown over the shoulder.
 - Some superstitions are outdated, but some are not.

Prewriting. "Freewriting" for Ideas.

- Choose a superstition you're familiar with. On a separate sheet of paper, write, for five to ten minutes, any words, phrases, statements, or questions about the topic that come to mind. Write quickly. Do not take time to correct spelling, punctuation, organization, etc.
- Read what you wrote. Circle ideas that go together and add more details.

Writing. On a separate sheet of paper, describe a superstition. Use your freewriting notes for ideas.

Self-Check.

- Does every sentence have a subject and a verb? Underline all the subjects and circle all the verbs.
- Do all the subjects and verbs agree? Correct errors in agreement.

ERROR CORRECTION:

Identify and correct the errors in subjectverb agreement in the paragraph below.

One common superstition in Western countries concern the 1 number thirteen. Because they are considered unlucky, many situations involving the number thirteen is 2 frequently avoided. For example. in the past, the thirteenth floor of tall opartment buildings were 3 often labeled "fourteen." While that is many today, there are still many people who are uncomfortable renting an spartment on the thirteenth floor. In addition, there is a general belief that Friday the thirtcenth brings bad luck. Increases the chance of mishaps, and make it more difficult 4 to get things done effectively.

- 1. concerna 2. ano 3. was
- 4. makes

Freewriting

the number 13 Fall Buildings

- NO ISTA FRONT
- Why won't people event.
- Frinay the 1sth
 - uniusky day
 - difficult to got
 - things above
 - people don't take trips.

nake appointments

Writing

Suggested .	26-25 minutes	Your actual leaching lime:	
-------------	------------------	-------------------------------	--

Subject-Verb Agreement

- On the board, write Horseshoes are a symbol of good lock Ask;
 - What is the subject? (horseshoes)
 - What is the perb? (are)
 - Do the subject and verb agree? (yes)
 - Then write the following incorrect sentence: Superstitions about the horseshoe has been passed down for many convertions. Ask:
- down for many generations. Ask: What is the subject? (superstitions)
 - What is the verb? (has been passed)
 - Do the subject and verb agree? (no) Correct the mistake. (have been passed)
- Call on a student to read the introduction and example sentence. Tell students that even though the verb (is) and the subject (a belief) are separated, the verb and subject must still agree in number. In this case, they are both singular.
- Have volunteers read the five rules and example sentences. Stop after each example sentence and ask these questions:
 - What are the subject and verb? (S = stories; V = ane) What words separate them? (that my grandmother tells me)
 - What is the subject in this sentence? (There are two subjects: a black cat, a broken mirror.)
 - What is the subject in this sentence? (my sister) What are the verbs? (believes, avoids, carries)
 - What is the subject in this sentence? (everyone)
 - In the first example sentence, what noun does some refer to? (salt) In the second example sentence, what noun does some refer to? (superstitions)

Error Correction

- Ask students to complete the Error Correction activity individually. Tell students to refer to the rules for help.
- Have students compare errors and corrections with a partner. Ask them to explain their corrections. Then bring the class together and go over any difficulties.

(no American) + Extra Writing Skills Practice

A Prewriting

- Have students study the Freewriting example independently.
- Bring the class together and have students share the superstitions they have chosen to write about.
- Remind students that freewriting doesn't have to be perfectly written. It is not a final plece of writing but a tool to help generate ideas.
- · Circulate as students freewrite, and assist as needed.

B Writing

- As students prepare to write, refer them to the description of a superstition in the Error Correction exercise.
- Tell students that they can provide any additional information even if it isn't in their freewriting notes. Remind the class to make sure that all subjects and verbs agree in number.

Self-Check

- After students complete the Self-Check, have them correct any errors in subject-verb agreement.
- . Then have students read their papers to the class.

Option: [+10 minutes] Peer review. Elave students exchange papers with a partner and read them. Tell students to check subject-verb agreement and suggest corrections if necessary.

Option: [+10 minutes] Have students write a paragraph about a phobia they have or that someone they know has. Have them explain the effect the phobia has on their lives. Remind atudents to check subject-verb agreement. Collect the paragraphs and give feedback.

Review

A G Listening

Suggested	10-15	Your actual
teaching time:	minutes	leacting time:

- To review the terms believable, unlikely, and ridiculous, have students give examples of each type of claim. (Possible answers: Believable: A rigorous exercise and diet routine that can help you lose ten pounds in one month. Unlikely: A course that can teach you to draw in seven days, Ridiculous: A business plan that guarantees a yearly salary of one million dollars.)
- Have students listen to the conversations and decide if the claims are believable, unlikely, or ridiculous. Instruct them to check the appropriate boxes in the chart.
- Have students listen again. Stop after each conversation and have students complete the chart.
- Bring the class together and go over the chart. If students have questions, replay the conversations as needed.

Language note: Fall for comething means be tricked or deceived by something.

Option: [+10 minutes] Tell students to listen again and identify the lines that helped them decide the type of claim. (Conversation 1: Ridiculous. That sounds too good to be true. That's such an obvious get-rich-quick scam. Conversation 2: Believable. Actually, it's very possible. A group of students learned the basics of Russian in just one week, in a sleep-learning lab. Conversation 3: Unlikely. I don't know. I find that kind of hard to believe..... it just doesn't seem likely that anyone could do that.) Go over the lines as a class.

AUDIOSCRIPT

For audioscript, see page AS6.

Correct the errors in article usage.

Suggested	510	Your actual	
tooching time:	minutes	teaching time:	

- After students correct the errors individually, have them compare answers with a partner.
- Then bring the class together and have students explain each correction. (an object—indefinite singular count noun; a gift—indefinite singular count noun; good lack—indefinite non-count noun; rabbit's fert generic use; good fortune—indefinite non-count noun; a / the rabbit / rabbits and a / the hare / hans—generic use; prople—generic use)

Option: [+10 minutes] Have students write a paragraph describing a lucky charm that they have or that someone they know has. Tell them to be careful of article usage. Then collect students' work and give individual feedback.

Choose the correct expression ...

Suggasted	S.	Your actual	
teaching.tonet	mietuties	teaching time.	

- Encourage students to look at the context of the sentences when completing them. If students have difficulty, refer them to page 57 to review expressions with mind.
- Have students compare answers with a partner. Go over any questions.
- To check comprehension, have students paraphrase the expressions with *mind*. (1. remember; 2. decided; 3. decided not to [get married]; 4. forget about it / not worry about it)

Challenge: [+5-10 minutes] Have students use expressions with mind to make comments about the claims in the Listening Comprehension in Exercise A. For example, You are out of your mind if you send money somewhere and just hope to get rich quick.

Circle the correct participial adjective.

Suggested	5	Your actual
teaching time:	minutes	seaching-time:

- Have students do the exercise individually. Then go over the answers as a class.
- To check comprehension, have students restate each sentence, using the other type of participial adjective. (Possible answers: 1. I've found lightning frightening ever since. 2. I was <u>aurprised</u> to learn...; 3. John found Dr. Howe's seminar ... enlightening. 4. It was disturbing to Mary that her exam ...; 5. I am <u>fascinated</u> by the author's comparison ...)

EXTRAS (optional)

- Workbook: Page 60
- Complete Assessment Package

- ActiveTeach:

Summit TV Video Program and Activity Worksheets Printable Audioscripts "Can-Do" Self-Assessment Charts Workbook Answer Key

MySummitLab:

Writing Summit TV Video Program and Activity Worksheets Achievement Test 5 Review Test 1 A

Preview

ActiveBook: Morr Preme

grammar - vocabulary - listening reading - speaking - pronunciation

G Listening, Listen to the conversations, After each conversation, summarize the claim that the people are talking about. Then listen again. After each conversation, decide whether the people find the claim believable, unlikely, or ridiculous.

	What is the claim?	believabl	unlikely	ridiculous
1.	Make a lot of money m just two weeks.			ei
2,	Loarn a language while you sleep	Ø		
3.	Basid a 200-page book in an hour.		2	

Correct the errors in article usage. 8

> A lucky charm is the object that some people carry because they think it will bring good luck. My lucky charm is a rabbit's foot that I received as gift on my birthday. I don't really know if it has ever brought me a good luck, but I always carry it in my pocket. Since medieval times, the rabbit's feet have been said to bring a good fortune because people believed that witches were capable of turning themselves into rabbits or hares when they were being chased. Both rabbit and hare are very fast animals, so witches stood a good chance of escaping. if they turned into one of them. Since then, the people have believed that carrying a rabbit's foot will protect them.

Choose the correct expression to complete each sentence.

1. If you have a fear of spiders, you should . that spiders are very easy to kill. a. make up your mind (b) keep in mind

2. Though he was hesitant at first, in the end he to seek help for his problem. a. was out of his mind (b) made up his mind

3. She made the decision to get married, but a month before the wedding, she a, charged her mind b. kept it in mind

4. People who have a phobla find it very difficult to a, make up their mind (b) put it out of their mind

- Circle the correct participial adjective.
 - 1. When I was a child, a sudden bolt of lightning struck our house. I've been (frightened)/ frightening) by lightning ever since.
 - 2. Some may find it (surprised / surprising) to learn that British statesman Winston Churchill liked to pet black cats for good luck.
 - 3. John felt (enlightened)/ enlightening) by Dr. Howe's informative seminar on identifying and overcoming phobias.
 - 4. Mary was (disturbed)/ disturbing) that her exam was scheduled for the 13th-a sure sign of bad luck.
 - 5. The author's comparison of superstitions from around the world is absolutely (fascinated //fascinating).



UNIT

Travel hassles and experiences

A **Topic Preview**

Suppristed	10-15	Your actual
tuaching time	minutes	beathing time:

- . Call on a student to read the title of the unit. On the board, write hausle. Ask What does hassle mean? (an annoying situation that causes problems) To clarify, explain that we can experience hastles in various aspects of life, not just when traveling. For example, Driving an hour to work is a hassle. Preparing your lax return can be a hassle. Changing jobs can be a hassle. Then ask What travel hassles have you experienced? (Possible answer: losing luggage)
- Call on students to road about the different travel supplies in the catalogue. Then call on volunteers to read the two customer comments. Clarify vocabulary as needed. Then have students circle products they might find useful.
- To check comprehension, ask:
 - Which item could help you keep your passport safe? (thu: Docu-Pouch)
 - Which item would be good if you never know which bags
 - are yours? (Luggage Spotters) Which item would allow you to take your passport with you while you're swimming? (the Dry Pack)
 - Which item would provide a hiding place for your
 - money? (the Cash Stash Key Ring) Which item would be useful if you have difficulty converting currency? (the Conversion Wizard) Which item would help you communicate with people
 - when you don't know their language? (the Point-O-Gram)

Language note: A concept is an idea. Bother to do something means take the time to do something. When a trip goes amouthly, it goes well, without any problems or hatsles. The peso is the currency in Argentina, Chile, Colombia, Cuba, the Dominican Republic, Guinea-Biasau, Mexico, the Philippines, and Uruguay. The yes is the currency in Japan. The dollar is the currency in the following countries, among others: Australia, Canada, New Zealand, and the United States. The non is the currency in North and South Korea. The mai is the currency in Brazil. The euro is the basic unit of currency used in participating Buropean Union countries. When something is hundy, it is useful or practical. Fumble around means look for something awkwardly. Let's face it is an expression that means let's be bonest or let's face the truth. A fluorescent color is bright and shiny. A grip is a handle. A stash is a secret place to hide something; stash can also mean the item, such as money, that has been hidden.

Challenge: [+5-10 minutes] Have students protend they have purchased one of the products in the catalogue. Tell them to write a comment about the product to the company, using the customer comments as models. The comments can be positive or negative. Then have students share their comments with the class.

Option: [+10 minutes] Have pairs talk about other useful travel products they've used or seen. Then have pairs describe the items to the class. Write the product names on the board. Have the class comment on the most innovative and handlest items.

Express Your Ideas



- Have pairs answer the questions and discuss their reasons. Then bring the class together and have students compare answers.
- Ask Which item is the most practical? The least practical? Have students explain their choices.

Sound Bites

Suggested	10	Your schule
trixchielig time:	minutes	teaching time

- Before students read and listen, have them look at the photo. Ask:
 - How do you know these people are at an airport? (The signs give directions to different gates)
 - What kinds of hassles do people experience at an airport? (Possible answers: delayed or canceled flights; missed flight connections; very long waits) How do you deal with hassles at the airport?
- Have students read and listen to the conversation. Then ask:
 - How do you think the two colleagues are feeling? (probably stressed or anxious because of the very long lines)
 - How do you usually feel at the airport-Anxious? Calm? Stressed?
- Have students read and listen to the conversation again.

Option: [+5-10 minutes] Have students write a paragraph describing their most horrendous airport experience. If they are more familiar with other kinds of transportation, have them describe any unpleasant travel experience, such as travel by train or car. Invite students to read their paragraphs to the class.

Summarize

Toggitted	ammutas.	Your actual teaching tinue	
-----------	----------	-------------------------------	--

- Have pairs discuss the questions. Call on students to share flucir answers.

Paraphrase

Taggelled	5-10	Your actual	
traction time:	minutes	teaching times	

- Have pairs think of different ways to say each statement.
- Then bring the class together and have students share their answers. Write the different ways of saying the statements on the board.
- Have two volunteers read the conversation again, replacing the selected statements with one of the statements on the board.

Option: [45 minutes] Have pairs create short conversations using the idioms and expressions from the exercise. For example, A: I'd like to buy a magazine for the flight. Do you think you could watch my hags a sec? B: Sure, no problem.

STARTING POINT

Suggested	10-15	Your actual
activing time	minutes	teaching time:

 Review the travel hassles students spoke about in the Topic Preview on page 62. Then call on a student to read the locations and topics in the chart. Have students refer to the travel supplies catalogue on page 62 and match the products with the locations and topics. (Possible answers: at airports: Luggage Spotters; on planes, trains, or buset the Docu-Pouch; with language: the Point-O-Gram; with money: the Conversion Wizard and the Cash Stash Key Ring) Encourage students to think of other products or ideau.

Brainstorm Ideas

- Then have pairs discuss and list hassles and useful products or ideas on the chart. Circulate and brainstorm with students if they need ideas.
- Call on students to share hasales and products or ideas. For each product suggested, ask Have you seen such a product for sale? If not, do you think people would buy it if it were available? Why? Why not?

Project: Have pairs prepare a plan for selling one of the products they thought of in the Starting Point exercise. Tell them to search caline to find out if a similar product already exists. If yes, have them docide how their product could be different or better, and then create the plan. To help students write their plans, write these questions on the board or photocopy and distribute them:

What is the product?

What is it called?

Does a similar product exist on the market?

Who is the target audience?

Why would people buy this product?

How much would this product cost?

How much would it cost to make this product?

Where would you advertise and sell this product?

Suggest that students illustrate the new product as well. Then invite pairs to present their plans to the class.

EXTRAS (optional)

- Workbook: Exercises 1-3

· MySummitLab: Preview

STATISTICS.

Clinite

- Sound Bites. Read and listen to a conversation between two C business colleagues at the airport. SUSAN: Hi Pete What a horrendous line! PETER: It's always like this lately. You'd think they'd get the message. and hire some more people to deal with these crowds. SUSAN: Yeah. This isn't moving at all. Hmm. Do you think you could watch my bags a soc? I need to make a guick phone call and I don't have my cell. PETER: Ga for it. Or on second thought, why don't you just use mine? SUSAN: Thanks. But it's an international call. I'd better use the public phone. I can charge it to the office. Summarize, Answer the questions. Ð 1. What's the problem? What favor does Susan ask of Peter? anip at the ar 3. Why does Susan decline Peter's offer? Because she has to make an international call and it is apportate. E Paraphrase. Read the convenation again. Then say each of these statements another way.
 - Anowers will very, but may include
 - "What a horrendous line!" Ъ.
 - 2. You'd think they d get the message."
 - "Do you think you could watch my з.
 - bags a sec?" Could you look after my tags for "Go for it."
 - 4.
 - "On second thought." 5. Instead

2028 Corpus Notes: Phane call occurs much more traquently than telephone cell particularly in spoken English.

STARTING POINT

Brainstorm Ideas. With a partner discuss and list some of the kinds of hassles that occur when people travel. Write the name of a product or idea that might help in dealing with each problem.

	Hassle	Useful product or idea
at airports		
ne negatis		
on planes		
on trains		
on buses		
with tengonger		
with money		
with lood		



Grammar Snapshot. Read the interviews and notice the conditional sentences.



This is Travel TV-and Fin Carolyn Sovoy

Savoy The boro with Pietro Nauta, who pust intered in New York on a flight from Rope. He mildo the mistaxo of putting his film in his checked luggage, and it out damaged during screening factomarkight. Mr. Nauta?



Nasta: Unfortunately, yes. If I'd put the film in my carry-on, it wouldn't have gotten damaged. Good thing I brought along my digital, too!

Savoy We're at this dos; Laggage counter with Sonia Grangtir, whe's Pling out a claim form for two bars that disapteared on her (Light rum Ebenies Areas Ms Granger, what happened?



Ginecters, I could just kick myselfi If only I'd put some of my essentials in my pursel Everything I needed was in those targs. If I'd taken a few simple precautions, I wouldn't be in this predicament now!

Speay I'm standing here with Kazu Kamanjura Alt Kamansara, you just arried from Yokyo. Old you have any problems with contoms or immigration?



Kawwark: Actually, no. 1 was very easy. I only needed my passport. I'm lucky. M I weren't Japanese, I probably would have needed a visa, too.

 Relate to Personal Experience. Have you ever lost your luggage, forgotten your ID or passport, or taken something through security by mistake? What happened?

		BOCSTER I PB
C	Grammar, Conditional sentences with	mixed time frames
	Review: present and past conditional cent	
	Look at the sequence of terms in the if clause and	d the result clause.
	The present factual conditional: if you check the la	agage limits, you { 'II avoid 'the going to avoid } extra charges.
	The present unreal conditional: if they traveled mo	ne often, they { wouldn't be might not be } opset about all the dotays.
	The past unreal conditional: If I'd looked at the exp	enstion date, I { would have renewed could / might have renewed } #ry paraport.
	Mixed time frames	The constituent permit
	In some cases, the sequence of tenses in past con Look at the following examples.	ditional sentences changes to support specific meaning.
	A past inreal condition with a present result:	If I'd made a notel reservation, I wouldn't be staying with my relatives. It litids't make a hotel reservation, or I'm staying with my relatives.)
	A permanent unreal condition with a past result:	If I waren't Japanese, I might have needed a visa to enter the country. (Fin Japanese, so I didn't need a visa to enter the country.)

Relate to Personal Experience

Suggetted 3 Your attail Wathing Dine: metals tuaching simile

🚺 🖓 Grammar Snapshot

languagedownload.ir

Noografied	10-15	Your actual	
Head Hing Almon	animalizes .	Anaphing time:	

- Tell students to look at the photos without mading the text. Ask:
 - Where is the interviewer fulking to these people? (at an airport)
 - What problem do you think the min ou the left has? (Maybe his film got mined when he went through security.)
 - How does the woman look? (annoyed or upset)
- What is the man on the right holding? (his passport) + Have students read and listen to the interviews,
- noticing the conditional sentences. Clarify vocabulary as needed.
- To check comprehension, ask:
 - Where are the interviews taking place? (at an airport in New York)
 - Where has Pietra Nasta just come from? (Rome) What is Sonia Granger's problem? (Two of her bags were lost.)
 - What does she regret? (not putting some essentials in her purse)
 - Dees Kazu Kommunia hanr a problem? (No, he seent through customs and immigration with no trouble.)
- If your students would benefit from a review of the conditional, ask What are the conditional sentences in these interviews? (If I'd put the film in my carry-on, it wouldn't have gotten damaged. If I'd taken a few simple precautions, I wouldn't be in this predicament now. If I weren't Japanese, I probably would have needed a visa, too.) Which are the g clauses? (If I'd put the film in my carry-on; If I'd taken a few simple precautions; If I weren't Japanese) Which are the result clauses? (it wouldn't have gotten damaged; I wouldn't be in this predicament now; I probably would have meeded a visa, too)
- Tell students to find an if clause that is not followed by a result clause. (If only I'd put some of my essentials in my purse!) Ask students to create a logical result clause. (Possible answers: I wouldn't be so upset now. I wouldn't worry so much about my missing bags.)
- Have students read and listen to the interviews again.

Language note: A preclution is something you do in advance to avoid a problem. The collocation is take (a) production. For example, I much my hands frequently and cough into my slerce. I try to take presentions so I don't get sick. A predicament is an unploasant or difficult situation.

- Discuss the questions as a class. Then ask: Do you think Ms. Granger is more annoyal with herself or with the writine? (with herself, for not packing some essentials in her purse)
 - Would you react in a similar usay, or would you be more upset with the airline?

Grammar

10 Yose actual minuturi tesching time	STREET	Suggested Gustring Since:
--	--------	------------------------------

- On the board, write these headings in a vertical list: present factual conditional present unreal conditional post unreal conditional.
- To review the sequence of tensis in conditional sentences, call on volunteers to read the three present factual conditional sentences in the Grammar box. Ask What tense is the cerb in the fickness? (simple present tense) What are the possible cerb forms in the result clause? (will / he going to + base form, may / might / cm + base form)
- Make sure students can identify the verb forms used in the present unreal conditional examples (if clause simple past; result clause; would / might + base form) and the past unreal conditional examples (if clause; past perfect; result clause; would / could / might have + past participle).
- Elicit an additional example of the present factual conditional, present unreal conditional, and past unreal conditional and write them on the board next to the correct heading. (Possible answers: present factual conditional: If you lose your luggage, you'll have to fill out a claim form, present unreal conditional: If Kazu were from China, he would need a visa to travel to the U.S. past unreal conditional: If I hadn't forgotton my passport, I wouldn't have missed my Right.)
- On the board, write this phrase from Ms. Granger's interview: If only I'd put some of my assantials in my purse! Ask Which type of conditional is this? (past unreal) Point out that you can make exclamations of regret with conditional if clauses using If only OR by using the inverted unreal conditional form:

If only I'd looked at the expiration date! Had I only been able to speak German!

- Call on a volunteer to read the information about mixed time frames and the examples. Point out the continuous form of the conditional (*wouldn't* le staging) in the first example.
- Finally, have students reread the conditional sentences in the interviews in Exercise A. Ask What types of conditionals are these sentences? (past unreal conditional: If I'd put the film ..., post unreal condition with a present result: If I'd taken ..., 2 permanent unreal condition with a past result: If I weren't Japanese)

• Inductive Grammar Charts

D Understand the Grammar

Supported 5-10 teaching time: evenues

 Have students read the sentences in quotation marks and identify the types of conditional. (1. past unreal conditional, 2. past unreal condition with a present result; 3. past unreal condition with a present result; 4. past unreal conditional; 5. permanent unreal condition with a past result)

Ymar attuat

teaching time:

- Then have students do the exercise independently. Tell them to think carefully about the meaning of each choice.
- Have pairs compare answers. Then bring the class together and go over any difficulties.

Challenge: [+10–15 minutes] For further practice understanding the meaning of conditional sentences, have pairs make up three unreal conditional sentences: past unreal conditional, past unreal condition with a present result, or permanent unreal condition with a past result. Then have pairs exchange papers with another pair and rewrite the sentences, without using the conditional, to demonstrate their understanding of the sentence. (Possible answer: If 1 had asked for an aisle seat, 1 would have had enough room for my legs. Interpretation: I didn't ask for an aisle seat, so I didn't have enough room for my legs.) Have pairs swap papers again to check that everyoue has understood the sentences.

Grammar Practice

Supported.	510	Your actual teaching teaching
teaching time:	minusia	traching tame:

- Have students scan the sentences in Situations 1 and 2 and circle the verbs that they will use to complete the sentences. Tell students to think about the context as they decide which verb forms to use. Refer students to the Grammar box on page 64 if they need help.
- After students complete the exercise, have them compare answers with a partner. Then have them identify each type of conditional sentence. (Situation 1: 1. past unreal condition with a present result; 2. past unreal condition with a present result; 3. present unreal conditional; Situation 2: 1. past unreal conditional; 2. past unreal conditional; 3. present unreal conditional)
- Bring the class together and go over any outstanding questions.

Option: [+5 minutes] To further test comprehension of the sentences in the exercise, call on volunteers to restate the sentences without using the conditional. (Situation 1: 1. You didn't check the size of your suitcase, so you have this problem now. 2. You didn't get a bigger suitcase, so you're worrying about this now. 3. You do have to leave today, so you can't get a new suitcase. Situation 2: 1. We got up so late that we haven't seen half of Albens yet 2. We didn't bring a guidebook, so we didn't find the Parthenon earlier. 3. We don't know how to speak Greek, so we don't get good directions.)

NOW YOU CAN

Tripginest.	10	Your actual
teaching time	monutes	tracting time.

Notepadding

- Call on a student to read the list of problems in the Ideas box. Then have students suggest specific examples of these problems or list their own problems. Write students' suggestions on the board and leave them there for use in the role play.
- Then ask a student to read the sentences in the speech balloon. Ask is the passenger expressing relief or regrat? (regret) Ask students to change the sentences so that they express relief. For example, If Ud forgatten to pack my aspirin, 1 would have a horrible headache nom Um so glad 1 didu T forget!

💷 Use the Grammar

- Have pairs role-play a conversation between an interviewer and a passengen. Have them use the conditional to talk about the problems on the board or in their lists. Instruct pairs to have the interviewer set the scene and include a question and to have the traveler make a comment expressing regret or relief.
- Invite students to present their role plays to the class. After each presentation, ask Did the passenger express relief or regret? About what? As pairs present, listen for the correct use of conditionals. Make corrections as needed.

EXTRAS (optional)

- · Grammar Booster
- Pronunciation Booster
- Workbook: Exercises 4-6
- · MySummitLah: Lesson 1

Understand the Grammar. Choose the sentence that best explains the meaning of each quotation.

- "If my sister had watched her bags more carefully, her jeweiry might not have gotten stolen."
 My sister doesn't watch her bags carefully, so her jeweiry might get stolen.
 - (b) My sister didn't watch her bags carefully, so her jewelry got stolen.
 - c. My sister watched her bags carefully, so her jewelry didn't get stolen.

"If the agent had printed the tickets correctly, I wouldn't be waiting around for new ones to arrive."
 a. The agent printed the tickets correctly, so I don't have to wait around for new ones to arrive.
 (b) The agent didn't print the tickets correctly, so I have to wait around for new ones to arrive.

- c. The agent didn't print the tickets correctly, so I had to wait around for new ones to arrive.
- 3. "If my friend's luggage hadn't been stolen, he would go on the sightseeing tour."
 - (a) My friend's luggage was stolen, so he isn't going on the sightseeing tour.
 - b. My friend's loggage wasn't stolen, so he's going on the sightseeing tour.
 - c. My friend's luggage was stolen, so he didn't go on the sightseeing tour.
- 4. "If we hadn't remembered to bring our passports, we could have gotten into big trouble."
 - We remembered to bring our passports, so we didn't get into big trouble.
 - b. We didn't remember to bring our passports, so we got into big trouble.
 - c. We didn't remember to bring our passports, but we didn't get into big trouble.
- 5. "It I were the kind of person who comes on time, I wouldn't have missed the plane."
 - (a) I'm not the kind of person who comes on time, so I missed the plane.
 - b. I'm the kind of person who comes on time, but I missed the plane.
 - c. I'm not the kind of person who comes on time, but I didn't miss the plane.

Grammar Practice. Complete the statements. Use a negative if appropriate.

Situation 1: Your friend is having trouble fitting some gifts in her luggage.

- 1. If you __had checked __ (check) the size of your suitcase, you wouldn't have this problem now.
- Truth is, you _____wouldn1 be _____(be) worrying about this now if you had gotten a bigger mitcase to begin with.
- 3. If you _______fight_have to) leave today, you could get a new suitcase.

Situation 2: You and a friend are spending your first day visiting Athens.

- 1. If we hadn't gotten up so late, we (see) half of Athens already!
- would / could ? might have found.
 I'm sure we
 I'm sure we
 (find) the Parthenion earlier if we'd brought a guidebook.
- 3. Do you think we might get better directions if we know (know) how to speak Greek?

NOW YOU CAN) Express regret or relief

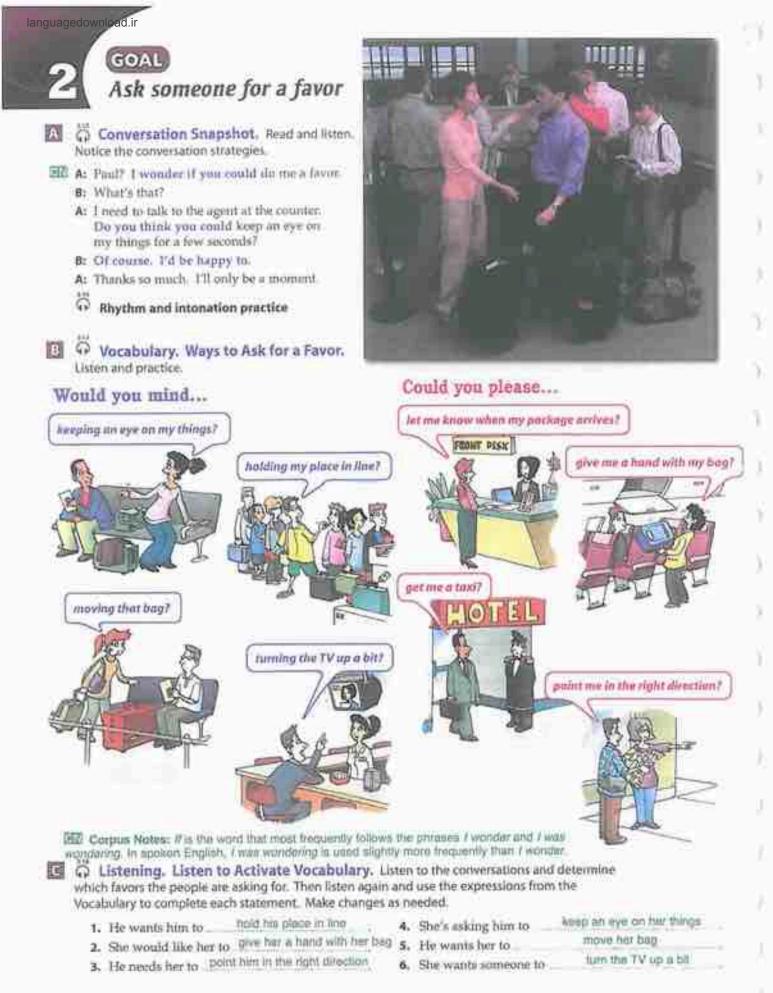
Notepadding. On a separate sheet of paper, make a list of the kinds of things that can cause problems when you travel.

Use the Grammar. Role-play a TV interview at an airport in another country. Use the conditional to express regret or relief. Use the Grammar Snapshot as a guide and your list for ideas.

IDEAS

Problems with

"It i hadn't forgotten to pock my aspinn, i might not have this headacter nume. Can you tell me if there's a daugstore at the airport?"



B 😡 Vocabulary

Twopevied	3+10	Your actual
inaching kinses	minutes	reaching time

🔯 🖓 Conversation Snapshot

anguagedownload.ir

Soggested	5+10	Wear actual
Inaching lines:	munules	teaching time

- These conversation strategies are implicit in the model: • Use expressions such as I unider if you could and Do
- you think you could? to soften a request for a favor. • Respond with Of course and 1'd in happy to to
- indicate willingness to help.
- Ask a volunteer to read the title. Ask What is a facer? (something you do for someone else to be kind or helpful)
- Have students look at the photo and then read and listen to the conversation. Ask What do you think keep an oye on mans? (watch)
- * To check comprehension, ask:
 - When does this conversation take place? (in an airport / at an airport check-in counter)
 - What fatur does Student A nik Paul? (to watch her Utings)
 - Why does she ask how to do this favor? (She needs to talk to the agent at the counter.)
 - What is Paul's response? (Of course: I'd be happy to.)
- · Have students read and listen again.
- Call students' attention to the convensition strategies highlighted in the model.

Option: [+5-10 minutes] Have pairs create short conversations, using the expression I nonder if you could do me a famor to ask each other for favors. For example, A: Maria, I wonder if you could do me a famir. B: Sure, solut do you next? A: Do you think you would / Could you loud me some maney for a cup of coffee? B: No problem. Ask students to read their conversations to the class.

Rhythm and intonation practice

Suggetted	S.	Your actual
taaching time:	minutes	teaching limes

- * Have students repeat chonally. Make sure they:
 - use rising intonation for Do you think for a few seconds?
 - use falling intonation for What's that?
 - pause briefly after Of course.
 - use emphatic stress for 50 in Thords to much.

- Have students listen and practice ways to ask for a favor. Tell students to look at the pictures for help in understanding expressions they are less familiar with. Clarify meanings as needed.
- Point out that Would you mind...? and Could you please...? and oqually polite expressions. Then ask What form of the perb follows Would you mind...? In gerund) What form of the perb follows Could you please...? (a base form)
- Instruct students to practice saying the expressions listed under Would you mind ... with Could you plane ..., making necessary grammatical changes (Could you please keep an eye ...; Could you please hold my place ...; Could you please move ...; Could you please turn the TV up ...) Then have students practice the expressions listed under Could you please ... with Would you mind ..., making necessary grammatical changes. (Would you mind letting me know ...; Would you mind giving me a hand ...; Would you mind getting; Would you mind pointing me ...)
- Have students listen and practice again.

Language note: An affirmative answer to "Would you mind" is "No problem," "Of course not," or "Not at all."

G 😡 Listening

Soggested 10–15 Your actual tracking time: minutes teaching time

- Tell students they are going to listen to six short conversations in which people ask each other for favors.
- Have students listen and then point out that the people in the conversations are asking for the favors listed in the Vocabulary, but without actually mentioning them. Explain to students that they will have to inter from the context which favors are referred to. Have students inview the ways to ask for a favor in the Vocabulary and then read the incomplete statements in this exercise.
- Have students listen again and complete the statements. Allow students to listen again to check their answers or complete any statements they weren't sure about. Remind students to make any necessary grammatical changes in the ways to ask for a favor, such as changing a gerund to a base form.
- · Bring the class together and go over the answers.

+ Vocabulary-Building Strategies

AUDIOSCRIPT

For audioscript, see page AS7.

NOW YOU C	AN		
Suggested	15	Your actual	
Heaching time	minutes	beaching time:	

Use the Conversation Strategies

- Have students look at the picture and describe to a partner what they see. (Possible answers: a busy bus station; a restaurant upstains and a ticket counter downstains; an ice cream stand; many people waiting, a bus outside)
- Then have pairs focus on the six situations where someone is asking for a favor.
- Refer students to the Conversation Snapshot and the Vocabulary on page 66 to review asking for a favor.
- Role-play a conversation with a more confident student. Play the role of Student A and ask Student B for a favor. It is not necessary to have a complete conversation but only to get the activity started.
- Then have pairs role-play the various situations, changing roles so that each student plays Student A several fitnes. Encourage students to be creative; for example, when role-playing the child. Tell them that Student B does not have to respond just to every request.
- Reinforce the use of the conversation strategies; for example, make sure students are appropriately polite when asking for and agreeing to do favors.
- Call on pairs to present a role play to the class. Continue until all possible conversations in the picture have been presented.

E) Discussion

Suggested	*	Your actual
teaching time:	mesutes	Maching films:

- Have students first discuss in pairs.
- Then divide the class in half according to their views. Encourage students to support their views with an many personal examples as possible.

Conversation Prompts

Option: [+5–10 minutes] Have students use the answers to the following questions as the basis for a class discussion: What types of favors have you asked strangers for at an airport or bus station? Are strangers usually helpful or rude when you ask them for a favor? Give examples. How do you usually act when a stranger asks you for a favor? What types of favors do you think are imappropriate to ask strangers for?

EXTRAS (optional)

- · Workbook: Exercises 7-10
- MySummitLab: Lesson 2

5

3

0

3

3

0

5

3


)

3

)

NOW YOU GAN) Ask someone for a favor

Use the Conversation Strategies. Role-play all the possible opportunities in the illustration to ask for a favor. Use the Conversation Snapshot and the Vocabulary as a guide. Start like this: "Excuse me"



B Discussion. Do you think people are generally helpful and polite? Support your ideas with personal examples.

GOAL Describe a "travel nightmare"

- Reading Warm-up. Have you ever had any serious problems while traveling? What happened?
- Reading. Read the magazine article. Do you think the travel tips are useful?

A Valuable Lesson

Dear Maxwell:

My wife and I recently traveled to Portland with our children and stayed at the Fairview Hotel. While we were out, our rooms were burglarized. Two laptops, a digital video camera, and a smart phone were stolen, among other items.

The loss was particularly devastating because one laptop contained data that enable me to operate my business. Hotel records indicated that a housekeeping key was used to enter the room. More than a day went by before any employees were questioned, and then only after we insisted that the hotel investigate. In our opinion, the staff failed to provide my family with secure lodging. What's more, they made no attempt to recover or replace over \$12,000 worth of stolen property. Can you help us?

-M. Smith, New York, NY

On your ActiveBook disc. Residing Glossary and Extra Reading Comprehension Questions

The only thing you and the

Failwiew can agree on in that your room was hungtinized. Mark Regers, the totel's general manager, insists your complaint was lightled property.

As a "gesture of goodwil," the Fairview refunded your \$645.12 room charge. The insurance company added \$1,220, is that enough? I don't thirk so. After we intervened, the

Furview agreed to a settlement that covered your notiri loss.

Lessons learned:

Brown's repponse:

- Leaving \$12,000 worth of property in a holal room is always a bad idea. All holets have safes for valuables. Ask at the front desk. Some in room safes are now big enough for a laptop.
- If you back up important data before you leave home, your loss will be limited to hardware. Another bp: Take out travel insurance, which would cover a burgfury. And check your homeowner's insurance: If might cover your loases.
- Maybe it's not always necessary to take all that equipment with you when you travel. Consider leaving your liptop at home. Several online tilties offer a service that allows you to connect with your home or work computer remotily from any intermet-connected computer.
- If I were you, on my next trip i wouldn't let my taptop—or any other voluables—out of my sight. That's the only way to make sum they aren't stolon.

- Maxwell Brown

IN OUR NEXT ISSUE

- Avoiding pickpockets
- Topping:
- Cer rental information
- Exchanging currency for local cash
- Avoiding jet (ag

Information source: National Geographic Traveler

Apply Ideas. With a partner, summarize what Maxwell Brown would have done in the same situation. Use the past unreal conditional.

"If Maxwell Brown had stayed at the Fairway Hotel, he would have..."

Express and Support an Opinion. Discuss your ideas and explain your reasons.

- 1. Do you agree with Mr. Smith that the hotel was responsible?
- 2. Do you think Mr. Smith had the right to claim \$12,000 from the hotel?
- 3. Do you think the problem was resolved cornectly?

anguagedownload.ir

A CONTRACTOR OF	THE CASE		
Suggested teaching time:	-S minites	Your actual teaching filme:	

- Call on a student to read the title of the lesson. Ask What do you consider a "travel nightmare"? (Possible answers: losing a lot of money while traveling; missing train or plane connections; getting sick while traveling)
- Answer the Warm-up questions as a class. Call on several students to share their experiences.

Reading

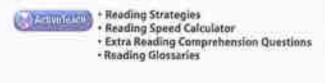
Suggesteel	10-15	Your ectual	
maching time:	minukes	Reaching Nimp	

- Before students read and listen, have them look at the format of the article. Point out that the article has two parts—on the left, a letter from a reader with a problem; on the right, a response with advice from the magazine writer. Ask:
 - In what types of magazines can you find such lefters and responses? (all kinds: fashion, travel, sports, parenting, bousekeeping, and so ott) Has anyone ever toritten a lefter like this to a magazine? What was it about? Was the advice helpful?
- Read the title on the left. Ask What do you think Tripfix mams? (Pessible answer: ways to fix or improve a trip)
- Have students read and listen to the letter from a reader. Ask What attrice roould you gray Mr. Smith? (Possible answers: Him a lawyer to help get \$12,000 from the hotel. In the future, don't leave expensive items in hotel rooms. Don't bring important business data on vacation.)
- Then have students read and listen to the response from Maxwell Brown. Tell students to give the tips provided, and write them on the board. (Leave valuables in the hotel or in-room safe. Back up important data at home. Take out travel insurance. Check your homeowner's insurance to see if the lose is covered. Travel with less hardware or leave your laptop at home. Don't let your valuables out of your sight.)
- Ask Do you think the travel tips are useful? Which tips do you follow? Do you disregard any tips?
- Focus on the topics at the bottom of the page under the heading in Our Next Issue. Ask:
 - What do all these article topics have in common? (They're related to travel.)
 - Which topic would interest you must? Why? Which topic could you give advice on? What advice would you give?

 Have students read and listen to the magazine article again.

Language note: To burglarize is to enter a place and steal things from it. A gesture of goodwill is a kind action. Interseur means get intelled.

Project: Have pairs choose one of the topics from the travel magazine's next issue or another topic related to travel. Have them create a list of five tips they would offer readers. Encourage students to offer advice from their own experience and to research additional tips on the Internet. Put together a class brochure of travel tips.



Apply Ideas

Suggested	5	Yoor actual
SHACTSHID SHIPPET	ernen ders	totaching torner:

- Have pairs scan and underline the text in Maxwell Brown's response that they will use to complete the exercise.
- · Have pairs compare answers and review as a class.

Express and Support an Opinion

Testaggest	8:	Voor actual
eaching time:	menuites	teaching tones

- Have students discuss the questions in groups. Then bring the class together and have students share answers.
- Ask. Why do you think the Entroieu agreed to a settlement that covered the entire loss after Maxwell Brown intervened? (Possible answer: Yes. Bad publicity in the National Geographic Traveler would hurt business for the Entroiew.)

G Word Skills

Suggested lauching time:

iggested 5 hg time: minutes

 Ask a volunteer to read the bold statement. Review that a transitive verb is a verb that needs a direct object to complete its meaning; for example, The bas crushed my laptop. The hatel laundry tag her blouse.

Your actual

leaching limit

- After students listen and practice, have them focus on the list of past participles. Elicit the base form of the verbs. (burglarize, break, soil, crush, stain, tear, damage) Make sure students understand the meanings.
- Call on students to read the pairs of sentences. Explain that in the first sentence of each set, the past participle is part of a verb used in the passive voice. In the second sentence, the past participle modifies the noun. Point out that when the past participle functions as a noun modifier, it occurs before the noun.
- Ask students to suggest additional sentences where the past participle functions as a noun modifier. (Possible answer: The borglatized house was off limits to the public.)

Language note: Both soil and stain mean make something dirty. Stain means make something dirty with a mark that is hard to remove. Crush means press something down so hard that you damage it. Tear means put a hole in something by pulling it hard or damaging it with a sharp object.

• Vocabulary-Building Strategies

Option: [+10 minutes] Write these statements on the board or photocopy and distribute them. Then have students write new semences using the underlined past participle as a noun modifier. Have students share their sentences with a group.

- 1. The jewelry store was burglarized last night-
- 2. The boxer's nose has been broken many times
- 3. My pants were soiled in the rain.
- 4. The box got crushed when I dropped it.
- 5. Her blouse got stained during dinner.
- The flag was tom to pieces during the hurricane.
- 7. The car was damaged in the accident.

(Possible answers, 1. No one could enter the <u>harglarized</u> jeweiry store, 2. The boxer often has a <u>broken</u> nose, 3.1 have to wash these <u>aoiled</u> pants, 4.1 took the invester out of the <u>crushed</u> box, 5. She changed her stained blouse after the meal, 6. We tried to mend the <u>tom</u> flag, 7. The insurance wouldn't pay for our <u>damaged</u> car.)

Challenge: [+5-10 minutes] Have pairs think of three other transitive verbs whose past participles can function as noun modifiers. (Possible answer: fry) Then instruct students to write pairs of sentences following the models in Exercise E. (Possible answer: The chicken was fried in vegetable oil. Everyone in my family loves fried chicken.) Collect the sentences and give students feedback.

Word Skills Practice

CHARLES IN CONTRACT IN	CONTRACT.	CONTRACTOR AND A DECIMAL AND A
Toggesteit	5=10	Your actual
Roggesteit teaching time	enviruates.	Deaching Vinter

- Have students read the pairs of sentences. Then tell students to identify the noun that each underlined object pronoun refers to. (1. raincoat, 2. cur, 3. shirts, 4. surglasses, 5. sleeve, 6. mirror, 7. tablecloth, 8. steak, 9. heel)
- Then have students find either the past participle that will function as the participial adjective or the simple past tense verb that they will use to create a participial adjective. (Past participle: 1. stained, 6. cracked, 7. soiled, 9. broken; Simple past tense verb: 2. stole-stolen, 3. ruined, 4. lost, 5. tore-storn, 8. burned-sburned OR burnt)
- Have students complete the exercise. Go over the answers as a class and clarify any difficulties.

NOW YOU CAN

Suggested	10-13	Your actual
tupehing time	minutes	teaching Enter

· Discourse Strategies

A Notepadding

- Tell students that they can also make up a slory rather than use their own or someone else's travel nightmam.
- Call on a volunteer to read the Ideas for a story about a travel nightmare.
- Then have students write answers to the questions on their notepad individually.

B Role Play

- Have groups of four role-play a radio call-in show.
 Have one student role-play the caller and share his or her nightmare travel story. Have the other three students role-play the panel of editors who give advice.
- Bring the class together and have groups present their radio call-in show to the class. After each role play, ask Do you think the advice was helpful? Why ar why mo?

C Project

- Flave students refer to their notepads before writing a letter asking for advice about a travel problem. Tell them to give details of the problems that occurred.
- As students write advice letters to their partners, encourage them to include advice about how to avoid a similar problem in the future.

EXTRAS (octional)

- · Workbook: Exercises 11-15
- MySummitLab: Lesson 3

r X X

🖪 🙃 Word Skills. Using Participial Adjectives as Noun Modifiers.

The past participle of a transitive verb can function as a noun modifier.

 burglarized
 The room was burglarized by two men. The burglarized room was searched by the police.

 broken
 Jim's new camera got broken. The broken camera wasn't under warranty.

 solled
 When my suitcase opened, all of my jackets got wolld. I took the soiled jackets to a dry cleaner.

 crushed
 My laptop was crushed by the bus. The bus company compressed me for the crushed laptop.

 stained
 My soll tie got stained. The stained tie couldn't be cleaned.

 tarm
 Her blows was torn by the hotel lawarry. The hotel offered to repair or replace the torn blowse

 damaged
 The loggage.

Word Skills Practice. On a separate sheet of paper, rewrite each sentence containing an underlined object pronoun, using a participial adjective as a noun modifier. (See below.)

Example: They canceled the tour of the museum. When we complained, they offered to reschedule it.

When we complained, the four operator offered to reschedule the sanceled four

- 1. Julie's raincoat was stained. She took it to the cleaners.
- 2. Someone stole the car we rented. The police found 11 the next day.
- 3. The tailor ruined my shirts. The owner of the store refused to compensate me for them.
- 4. While we were at the beach, I lost my simglasses. Fortunately, the lifeguard found them.
- 5. I tore my sleeve on the door of the taxi. I'm sure it can be mended.
- 6. The mirror in our hotel room was cracked. The hotel promised to replace it but never did.
- 7. The tablecloth got soiled when the customer spilled the coffee. The manager said not to worry about it.
- 8. The chef burned my steak. When I returned it to the kitchen, the chef became angry.
- After walking up all those stairs, I noticed that the heel of my shoe was broken. The guy in the shoe repair stand fixed it in less than ten minutes.
- 1. Julia took her / the stained mincost to the cleaners.
- 2. The police found our / the stolen rental car the next day.
- The owner of the store mlused to compensate me for my / the runed shirts.

NOVV YOU CAN Describe a travel nightmare

Notepadding. Choose a travel nightmare you or someone you know has had. On your notepad, write the facts to help structure a story.

- Role Play. With your classmate, role-play a radio call-in show in which a panel of editors like Maxwell Brown give advice in response to travel nightmares.
- Project, Write a letter asking for advice about one of the travel problems from the Role Play. Exchange letters and write advice in response.
 - 4. Fortunately, the kinguard found my / the lost sunglasses.
 - 5. I'm suns my / the torn sleave can be mended.
 - The hotul promised to replace the pracked mirror in out noom but never did.
 - 7. The manager said not to worry about the solled tablecloth
 - When I returned my / the burned steak to the stohen, the ober became angry.
 - The guy in the shoe repair stand fixed my / the broken heel in lass than len minutes.

Who took the trip?

When was the trip taken?

Where did the traveler(s) go?

What problems occurred?

What did the traveler want done about the problem?

DLAS

Other:

You got burnped from a flight.

Your minful car broke down.

Your reservation e-mail wears't received.

Your passport and wallet were stolers.

Your flight had is twelve-hour delay.

GOAL Explain a life-changing event

Q Listening, Listen for Main Ideas. Listen to the conversation about what happened to two A families on separate vacations during the taunami of 2004. Then complete the chart with a partner.

	Tilly's family	Shira's family
Where some they?	Photo: Trailerd	India
What were they doing before the touriant RP?	They were on the beach. Titly was playing in the sand	They were having breakfast at their hotal.
What was the subcome?	Sine saved averyone on the beach by something at them to get off the beach.	They escaped to the hills in mer van, oldring to old seaple on their way.



Listening. Confirm Facts. With a partner, read the following false statements. Then listen again and discuss what's wrong with each statement.

1. The two function were in Thailand. The other family was in India.

- 2. Tilly and her family are from the United States: England
- 3. Tilly is a married woman with a ten-year-old daughter:
- 4. Tilly was having meakfast when the tsonami hit, playing on the beach
- 5. fifty'r family drove away in a van, Sura's
- 6. Shira was playing on the heads when the tsurami hit, having breaktast at his hotel
- 7. Shira's family was safe at the hotel. In danger
- 8. Shire's van was filled with welee old people
- 9. Shira's family escaped by driving to a hotel several blocks away: the fulle

Summarize. In small groups, choose Tilly's family's experience or Shira's family's experience. Recreate the events of the story in order. Listen again if necessary.

Critical Thinking. Discuss the questions.

- 1. Hundreds of thousands of people died in the tsunami of 2004. But the stories of Tilly's family and Shira's family were reported in many newspapers and on television. Why do you think these stories received so much attention?
- 2. Shira says that her experience was a "life-changing event." What do you think she means? How can events change our lives?

Characteristic op a flooded batter loaby on Pho-Island, The land, after the Garcenni of 2004

G Listening

false statements.

Suggested 3 -10	Your octual
teaching time: minutes	teaching sizes:

· Ask two volunteers to take turns reading aloud the

 Before students listen to the conversation again, have them try to correct as many statements as they can. Then have them listen again and make notes.
 Correct each statement with the entire class.

Listening

anguagedownload.ir

Tuppested	10	Your actual
listhing time:	minuters	twarfilling Entry:

- To introduce the topic, tell students to look at the photo at the bottom of the page and read the caption. Ask, What do you recall about the transmi of 2004?
- Have students listen to the conversation with their books closed. Then have them read the questions in the chart and listen again.
- Tell students to work with a partner to fill in the chart. If students have difficulty, allow them to listen again.
- . To check comprehension, ask:
 - What prompted the conversation about the taunami? (The man had seen a TV show about things that happen to people on vacation.)
 - What did Tilly Smith do? (She saved her parents and dozens of other people on the beach from the tsunami.)
 - How did she do this? [She kept screaming that it was a tsunami and telling people to run.]
 - Why were Shird and Dan in India? (They were visiting their daughter, who was doing community service there.)
 - What was their escape like? (They drove away in their van and then returned to the hotel when they thought everything was OK. Then they drove away again.)

Language note: A close cill means you just managed to avoid something bad, such as being killed in the numarni. Take something for granted means not fully appreciate the value of something. Point out that the man says toward, while the woman says towards, the preferred British form.

AUDIOSCRIPT

For audioscript, see page A57.



Summarize

Suganted	:5	Your actual
eactions time: -	emphattee:	Your actual teaching time:

- As groups choose between the two experiences, make sure that at least one group chooses each story.
- With the class, brainstorm sequence words that students can use to tell the stories in order. Write the words on the board. Refer students to page 29 to review sequence words and to page 36 to review adverbial clauses.
- As groups retell the stories, encourage them to include as many details as possible. Allow students to listen to the conversation again if necessary.

Critical Thinking

Suggested	5-10	Your actual	
heathing sime:	minutes	seaching time:	

- Discuss the questions as a class. Encourage all students to share their opinions.
- There ask Do you think people tend to take life for granted? Explain.

Challenge: [+10-15 minutes] Have pairs create a slory about a survivor of a natural disaster. Tell pairs they can choose any natural disaster and its location, or they can build a story around the photo at the bottom of the page. Then have pairs share their stories.

NOW YOU CAN

Suggested	20.25	Your actual
eaching time	minutes	teaching time:

A Notepadding

- Have students look at the photos while a volunteer reads the captions. Ask:
 - Which vacation would be the ideal vacation for you? Why?
 - Which pacation do you think could result in a life-changing experience? Why?
- Ask a volunteer to read the beginning of the story about camping in the woods.
- Then create groups and have them choose one of the vacation types and decide on a location. Have them also decide on the mood of the story and how it should end. Tell students to name the person the story is about and to include an explanation of why the event changed the person's life.
- Tell atudents to write the sentences on their notepads as group members take turns making them up. They will need these notes to write the story in Exercise C.

Presentation

- Have groups choose one or two representatives to retell their story to the rest of the class.
- Then invite volunteers to share their own real lifechanging experiences. Students can tell about events that happened during a vacation or at any other time.

Write the Story

- Have students write the story their group made up. Tell them to refer to their notepads in Exercise A Notepadding and to add sequence words to help make the story clear and interesting to read. If necessary, brainstorm sequence words with the class or refer students to page 29 to review sequence words. Students can also review adverbial clauses on page 36.
- When students have completed their stories, put students into their original groups. Have them swap and compare stories. Have each group choose one or two favorite stories and read them to the class.

EXTRAS (enhoral)

- Workbook: Exercise 16
- MySummitLab: Lesson 4

)

NOW YOU CAN) Explain a life-changing event

A) Notepadding. In small groups, create a "chain story" about a fictional lifechanging vacation experience, with each student adding a sentence until the story is complete. Write the sentences on your notepads. The story can be serious or carefree and end well or badly. Include an explanation of why this experience changed someone's perspective on life in some way. Look at the pictures for ideas.



Vacation type and place:

Events (in order)

1. 2. 3. 4. 5. 5. 7. 8.



I beach vacalion



Vacation type and place: *stampting in the woods* Events (in order) 1. A drivent got sizk. 2. We have to get black to town quickly, so





Continue on a separate sheet of paper if necessary.

Presentation. Tell your stories to the class. Explain how the experience changed someone's life or taught someone something important. (Or if you have a story about a real life-changing experience, tell it to your class.) Last year, I went camping in the woods with same friends. One night one of my friends got very sick. We had to get back to town quickly, so we carried him all the way down the

Write the Story. On a separate sheet of paper, use the events on your notepad and add sequence words (first, then, next, suddenly, finally, etc.) to clarify the order of events. Add adjectives and adverbs to develop your story more fully.

Writing: Compare two cities

Organizing a Comparison and Contrast Essay

Writers choose ways to best organize their ideas in essays that compare and contrast places, objects. people, ideas, etc. They also include expressions of comparison and contrast within the body of the essay.

Organizing your ideas

1. Begin an essay by introducing the topic in an introductory paragraph.

Choose how to present and support your

ideas in the paragraphs that follow.

Idea A: Discuss all the similarities in one

Idea 8: Alternatively, you can focus on a specific topic in each paragraph, and

discuss the similarities and differences

within each paragraph. For example, this paragraph compares and contrasts

3. Finally, summarize your ideas in a

the "pace of life" in each city.

concluding paragraph.

paragraph and all the differences in another.

(Introductory Paragraph)

New Yoll and Los Arapsies and both estimating and beautiful once. They both more all the advantages and descivantingen that come with being taken without content located along the East and War counts of the Unaved States. However, there are some radiationces too

(Idea A)

New York others world-class collage through its grout museums and himpus Brhadway theatern. Likewise, Son Folgilles has

On the other hand, there are many differences between the two New York is an older cay with

(Idea B)

I love the fast pape of Novi York'. Deople are always methods around Los Abdeirs on the other hand, in

(Concluding Paragraph)

I actually like hole of a very much. However, if I had so choose into Angeles or New York, I would choose New York. I prefer the paper of the thorn and its matury.

EXPRESSIONS

COMPARISON

Similarly, (OFS Likewise.) New York Ks Los Angelés in.... , and Los Angelin New York has as well. Nas New York doesn't have and Los Angeles doesn't either.

CONTRAST

While (OR Wherean) New York is Los Angelins is Unlike Los Angeles, New York doesn't hine In contrast, (OR On the New York has other hand,) Los Angeles han

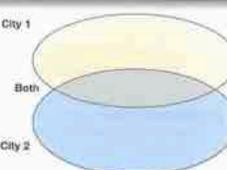
A Prewriting. Planning ideas with a Chart.

On a separate sheet of paper, draw a diagram similar to the one on the right. Write the name of the city where you live now (City 1) and the name of a city you have traveled to (City 2). List the similarities and the differences.

Writing. On a separate sheet of paper, compare and contrast the two cities in your chart. Explain which city you would prefer to live in. Use City 2 expressions of comparison and contrast and conditionals.

10 Salf-Check.

- Did you use expressions for comparison and contrast correctly?
- Did you use conditionals to describe your preferences? Did you use them correctly?



8

Writing

Suggested	20-25	Your actual
teaching time:	minutes	teaching time:

Organizing a Comparison and Contrast Essay

- Tell the class that they are going to write an essay comparing two cities. Call on a student to read the introduction.
- Write on the board: similarities

differences

Ask What does it mean to compare and contrast? (compare: describe similarities, contrast: describe differences)

- Call on a student to read step 1 under Organizing your ideas. Then ask students to read the introductory paragraph in the example on the right, silently, Ask Which two cities will the essay compare? (New York and Los Angeles) What will the essay describe about these two cities? (similarities and differences)
- Call on a student to read step 2 and Idea A. Then ask students to read the example for Idea A on the right, silently. Ask, What will the first paragraph probably describe about Los Angeles? (its museums and theaters) What will the second paragraph probably describe about Los Angeles? (that it is a newer city)
- Ask a student to read Idea B. Then ask students to read the example for Idea B on the right, silently Ask What will the paragraph probably describe about Les Angeles? (that the pace of life there is not as fast as in New York)
- Call on a student to read step 3. Then ask students to read the concluding paragraph example on the right.
- Point out the Expressions box, Ask What are some expressions are use to company to things? (similarly, likewise, as well, doesn't either) How about to contrast? (while, whereas, unlike, in contrast, on the other hand)
- Ask students to find and underline some of these expressions in the examples for Idea A and Idea B. (Idea A: Likewise, On the other hand; Idea B: on the other hand)
- Ask students to find two other expressions in the introductory paragraph and concluding paragraph in the example that show either comparison or contrast. (comparison both; contrast: However)

Language note: Compare generally means to describe both similarities and differences. In formal essay writing, the genre of writing called Compare and contrast uses compare to mean show similarities.

• Extra Writing Skills Practice

A Prowriting

 Draw a diagram on the board similar to the one in the book. Write the name of your city next to the top circle and the name of another city students are familiar with next to the bottom circle.

- Elicit from students some of the differences between the two cities and write notes in the circles; for example, details about the size, pace of life, people, history, architecture, food, cleanliness, cost of living, etc.
- Then elicit some of the similarities between the two cities and write notes in the part of the diagram where the two circles overlap.
- Tell students they will choose two cities to compare and contrast. It can be the same two cities on the board, or they can choose their own. Have them create a similar diagram on a separate sheet of paper and complete it with their own ideas.
- Circulate as students work. If students have difficulties, suggest other topics they can compare and contrast, such as transportation, education, or shopping.

Option: [+5 minutes] To practice using expressions of comparison and contrast, have pairs create sentences comparing and contrasting the two cities in the diagram on the board. (Possible answers: Like Arequipa, Trujillo is a historical city. Both have beautiful architecture and lots of culture. <u>However</u>, in Arequips, most of the buildings are white. In contrast, buildings in Trujillo come in many different colors.)

Writing

- Ask students first to write an introductory paragraph, starting with If I had to choose to live in _____ or _____, I would choose _____
- Invite several students to read their introductory paragraphs aloud.
- Remind students to choose a way to organize their ideas for comparison and contrast: Idea A or Idea B. Tell students to use the notes in their diagrams to continue writing about the similarities and differences between the two cities they chose. Remind them to complete their essays with a concluding paragraph.
- Ask students to use conditional forms when they can.

Self-Check

- Before students check their own writing, have pairs exchange easays and read them silently.
- Write on the board is there anything confusing? Is there any important information missing? Encourage students to ank questions and give suggestions to their partner.
- Have students complete the Self-Check for their own essays. Then ask them to compare any expressions of comparison or contrast with the examples in the Expressions box. Have them correct any errors.
- Ask students to find any examples of conditional sentences in their essays. Ask them to check them for any errors.
- . Have a few volunteers read their essays to the class.

Option: [+10+15 minutes] For a challenge, ask students to use the same type of diagram and procedure to write about choosing between two jobs, homes, cars, restaurants, etc. Remind students to use expressions of comparison and contrast as well as conditional forms when they can.

Review

\Lambda 🖓 Listening

Suggested	5-10	Your actual	
teaching time:	minutes	teaching time:	
designed area	and the second s	second come	

- To introduce the topic, review different travel problems discussed in the unit, such as lost luggage, ruined film, and long lines.
- Have students listen to the letters with their booka closed. Then have students listen again and write a one-sentence summary of each letter. If necessary, allow students to listen again.
- Bring the class together and call on students to share their summaries. Ask Have you or has anyone you know ever had a similar problem? Give details.
- Then have students suggest tips that the Trip Advisor could give each person. Create a chart on the board following this model:

Letter 1	Letter 2

 Write tips that students suggest in the appropriate columns. Leave the chart on the board for use with Exercise B. You can also have students fill in the charts individually by printing out and distributing charts from ActiveTeach.

Adduction + Graphic Organizers

AUDIOSCRIPT

For audioscript, see page A58.

Now listen ...

Suggested teaching time:		Your sctual toaching Limit:	
-----------------------------	--	--------------------------------	--

- Have students listen to the Travel Advisor's response with their books closed. Then have them listen again and write five travel tips based on his response. If necessary, allow students to listen again.
- Tell students to compare the list of tips from the Travel Advisor with the tips on the board. Note any similar ideas.
- Then ask Which tips on the board or from the Travel Advisor do you follow? Which tip do you think is the most important? Why?

AUDIOSCRIPT

For audioscript, see page AS8.

A man has just arrived ...

Suggested	5=10	Vocar antool
teaching time:	minutes	teaching times
and an entry of the second	and the second second second	and the second se

- Have students scan the statements and circle the verbs that they will use to complete the statements. Tell students to pay attention to these verbs and to the context as they decide which verb forms to use. Refer students to the Grammar box on page 64 if they need help.
- After students complete the exercise, have them compare answers with a partner and then identify each type of conditional. (1. present factual conditional; 2. past unreal conditional; 3. present unreal conditional; 4. past unreal condition with a present result; 5. present unreal conditional)
- Bring the class together and go over any questions.

Write a polite request ...

Tuggested	5	Your actual
	infolmations .	Imaching time:

- Have students complete each sentence with the correct request. Tell students not to change any verb forms.

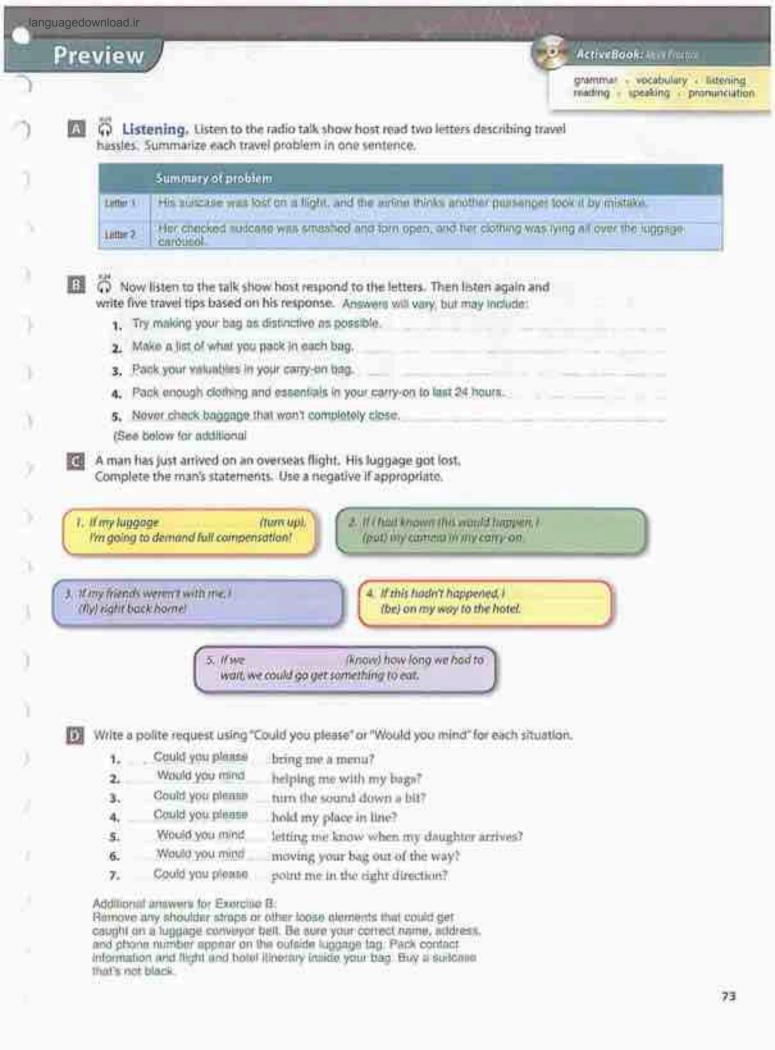
. Go over the answers as a class.

EXTRAS (optional)

- Workbook: Page 72
- Complete Assessment Package
- ActiveTeach: Summit TV Video Program and Activity Worksheets Printable Audioscripts "Can-Do" Self-Assessment Charts Workbook Answer Key

 MySummitLab: Writing

Summit TV Video Program and Activity Worksheets Achievement Test 6



Minds at work

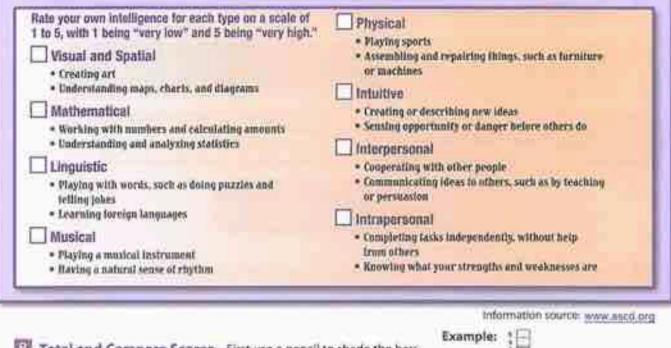
GOALS Aller Unit 7. you will be able to

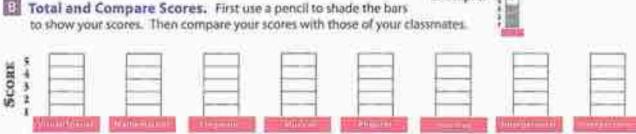
- Compare your strengths and weakness
- 2 Deline an idea
- Explain how you produce your best work
- 4 Debate prefermilial treatment
- for the gifted

Topic Preview. Take the self-assessment quiz to determine your strongest areas of intelligence.

What kinds of intelligences do you have?

According to the theory of multiple intelligences developed by Harvard psychologist Howard Gardner, there are several kinds of "intelligences" rather than a single intelligence. A person can have high-level abilities in some intelligences and low-level abilities in others.





NIII

Minds at work

Topic Preview

	44.44		_
5upgested	10-15	Tour actual	
teaching time:	minutes	treaching time:	


- Have students keep their books closed. On the board, write intelligence. Ask What do you think intelligence is? (the ability to learn, understand, and think about ideas and information) Comparing students' definitions may offer the basis for an interesting discussion.
- Then ask the following question and write student responses on the board to refer to later: Do you think there is more than one kind of intelligence? What kinds of intelligences are there?
- Tell students to open their books. Have a volunteer read the title of the quiz and the introduction.
- Ask a volunteer to read the name of each type of intelligence in the quiz. Refer students to the list on the board of the different kinds of intelligences. Have students note similarities and differences between the class list and the categories in the quiz.
- Have students skim the quiz individually. Clarify vocabulary as needed.
- Then tell students to rate their intelligences by writing a number from 1 to 5 in each box.

Language note: Spatial refers to space. Intuitive refers to intuition, or instinct. Pocus on the difference between interpersonal and intropersonal. Explain that the prefix inter- means between or among, and the prefix intra- means within. Interpersonal refers to relations among several people, and intropersonal refers to something occurring within a person. Other words with the prefix inter- include international, interoffice, interplanctury, internatial. Other words with the prefix intra- include intramuscular, introstate, interpense. Option: [+5-10 minutes] Write the following five professions on the board. Then have pairs decide which intelligences are important to each profession and discuss why.

- 1. erchitect
- Z. writer
- 3. marza
- 4. solantist
- 5. corporter

Bring the class togother and have students share ideas.

Total and Compare Scores



- Have students indicate their scores on the selfassessment quiz by shading in the bars.
- Then bring the class together to compare scores. Poll the most common intelligences in the class.

Option: [45–10 minutes] Have students use the answers to the following questions as the basis for a class discussion: Do you think that you can develop intelligences, or are you born with them? Have you ever tried to develop a certain kind of intelligence? Were you successful? Which intelligences would you like to have? Why?

Sound Bites

Suggested		Your actual
Suggested reching time	minutes	tatching time:

- Before students read and listen to the conversation, have them look at the photo. Ask:
 - What do you think this man does for a liping? What types of intelligences do you think he possesses? Do you think you can hidge a person's intelligence by his or her looks? Why? Why not?
- Have students read and listen to the conversation. Then ask comprehension questions:
 - Then ask comprehension questions: Who are Clivia and Charles talking about? (a former classmate, Johnny Nolan)
 - What new Johnny like in school? (He was always failing and getting into trouble.)
 - What is he doing as an adult? (He's CEO / head of MegaStar Foods.)
 - Why is Charles surprised that Johnny is so successful? (Possible answer: When Johnny was in school, he didn't seem likely to become successful.)
- Have students share similar stories. Ask Do you know anyone who was not very good in school but went on to become a success? Do you know anyone who was very successful in school but didn't do much with his or her life afterward? Give examples.
- Have students read and listen to the conversation again.

Paraphrase

and the second s	A CONTRACTOR OF STREET		
Supposed	10-15	Your actual	
teaching time:	mbnutes	teaching time:	

- Have students do the exercise in pairs. Then bring the class together and have students share their answers. Write the different ways of saying the statements on the board.
- Have two volunteers read the convenation aloud, replacing the six statements with other ways of saying them.

Option: [+5 minutes] Have pairs create short conversations using the idioms and expressions from the exercise. For example, A: Did you hear that Richard Burns plays the violin with the City Symphony Orchestra? B: Wore, he's really turned his life around. He was always struggling in high school.

Apply Ideas

Suggested		Your actus!
insichiving tämet 🗌	minuter	Aniachving time:

- Have groups talk about Johnny Nolan and decide which intelligences they think he had and didn't have. Tell them to use information from the conversation. (He was always failing in class and getting into trouble.) If students need help, hint that he may not have had mathematical or linguistic intelligences needed to succeed in the classroom, but he may have had intuitive and interpersonal ones.
- Ask Do you think Johnny Nation developed other intelligences later in life? If yes, how do you think he did this? If no, how do you think he was able to become successful?

STARTING POINT

Suggested	10-15	Your actual
teaching time	minutes	beaching litme

 Have volunteers read the phrases in the box. Clarify vocabulary if needed.

Access Prior Knowledge

- Have pairs name people they know or know about who can be described by these pirases. If students have trouble thinking of someone, suggest they consider people in the entertainment world or politics.
- Have students refer to the quiz on page 74 to talk about the intelligences each person has or had

Option: [+5-10 minutes] Have groups ask and answer the following questions: How do people discover their intelligences? Why do some people never discover some intelligences or discover them later in life? At what point in your life did you discover your different intelligences?

EXTRAS (optional)

- Workbook: Exercises 1-2
- · MySummitLab: Preview

languagedownload.ir

- 1931 Corpus Notes: The expression Gel out of here! Is common in very informal spoken English. It is used to show strong surprise at something another person has just said.
 - Sound Bites. Read and listen to a conversation about someone who turned his life around.

OLIVIA: Do you remember Johnny Nolan? CHARLES: I think so. Wasn't he the kid who was always failing in class and getting into trouble?

- OLIVIA: That's the one. Well, he's apparently turned his life around. I just heard he's the CEO of MegaStar Foods
- CHARLES: Get out of here! Johnny Nolan? Head of a multimillion-dollar company?
 - OLIVIA: I quess he turned out to have a real head for business.
 - CHARLES: That's for sure. I didn't think he had it in him.

OLIVIA: It just goes to show you -- you can't judge a book by its cover.

Ð Paraphrase. Read the conversation again. Then say each of the statements another way.

- Answers will vary, but may include:
 - "He's turned his life around." Ha's made positive changes in his life.
 "Get out of here!"You're kidding!

3. "He turned out to have a real head for business. "He's very good at business.

- 4. That's for sure. That's very hus.
- 5. "I didn't think he had it in him "
- I didn't think he could do it. You can't judge a book by its cover." б. You can't form an opinion about someone or something based only on outward appearance.

Apply Ideas. What kinds of intelligences do you think Johnny Nolan might have? Why?

STARTING POINT

Access Prior Knowledge. Describe people you know or have heard of who...

turned their lives around.

did well in school but not in life.

did poorly in school but well in life.

did well in both school and life. struggled in school or in life. always got into trouble.

What kinds of intelligences do you think these people have (or bad)?

IN Corpus Notes: In addition to a real knack for, some other common collocations. GOAL knack for, and a remarkable knack for

Compare your strengths and weaknesses

- A Conversation Snapshot. Read and listen. Notice the conversation strategies.
 - Ar I wish I had a head for figures. I mean, I can't even balance my own checkbook.
 - B: Well, you can't be good at everything.
 - At I guess that's true.

languagedownload.ir

- B: If you ask me, I'd say you've got a real knack for languages.
- A: Do you think so? Thanks.
- G Rhythm and intonation practice

🗊 😡 Vocabulary. Expressions to Describe Talents, Listen and practice.

have a head for figures be good at mathematical calculations

save an ear for music be good at recognizing, remembering, and inutating musical sounds

have an eye for detail be good at seeing things that others don't notice

have a way with words be able to express your ideas and opinions well

have a knack for languages have a natural skill or ability to learn and speak foreign languages

have a good intuitive sense be able to draw conclusions based on feelings rather than facts

have a way with people be able to attract and influence people

be good with one's hands have the ability to use one's hands to make or do things


be mechanically inclined be able to understand how machines work

- ossible answers for Exercise C. . He had a knuck for languages. OR He had a way with words.
- She had a way with words. He had a head for figures. He was mechanically inclined. OR He was good with his hands.
- He had a way with poople. She was good with her hands. He had a good intuitive sense.

76 UNIT 7



R Vocabulary Practice. With a partner, use the expressions in the Vocabulary to discuss the talents of the following people. (See below for possible answers.)



 idsh writer James Joyce spoke thirteen languages.

- The work of Chilean poet Babrieta Mintral, a Notiel Prize winner. conveyed protound feelings about common human experiences.
- 3. Indian genius Sthrivasa Burnanujan astoniated people by solving complex. numerical problems instantly in his head.
- 4. U.S. industrialist Henry Ford built an early gappline engine and one of the first automysbiles.
- 5. Austrian physician Sigmund Freud. the founder of psychoanalysts, showed an immense capacity for understanding noman behavior and feelings
- 6. U.S. soutotor Louise Nevelsion's abstract amangements of wood. metal, and other materials dissociated has artistic vipitat.
- 7. Joseph Dunninger was an American magician famous for mailing propie's minds and guessing their thoughts.



E Q Vocabulary

Tiligginkod 3	Vour octual
leaching time: minu	tas Inactiony tiene

Conversation Snapshot

anguagedownload.ir

3uggested	5-10	Your actual
leaching time:	minutes	tractility time:

- These conversation strategies are implicit in the model:
- Use I muan to restate or support an optition.
- · Use I guess that's true to validate an opposing opinion.
- Use If you ask me to call attention to your own. opinion.
- . Use Do you think so? to acknowledge an opinion you may not agree with.
- · Have students look at the photograph. Ask: What is the man doing? (balancing his checkbook) What is a checkbook? (a small book in which you keep track of the money you deposit into your bank account and the money you spend writing checks) Which type of intelligence do you need to balance a checkbook? (mathematical)
 - Is balancing your checkbook hard or easy for you? Why?
- Have students read and listen to the conversation. To check comprehension, ask:
 - What type of intelligence does Student A wish for? (mathematical)
 - Why? (He can't even balance his checkbook.) What type of intelligence does he have? (linguistic)
- Then ask:
 - Who in the class has a liend for figures?
 - If you don't have a head for figures, what difficulties does this cause for you? (Possible answer: balancing a checkbook)
 - Who has a knack for languages?
 - If you don't, what difficulties does this cause for you? (Possible answer: writing a report) What do you have a real knack for?
- · Have students listen to the conversation again.
- Call students' attention to the conversation strategies highlighted in the model.

Language note: If you ask me is not an unreal. conditional clause but an idiomatic expression. Notealso that people are more and more avoiding the formal sequence of tenses (If you asked me, I'd say you http://www.inspokenEnglish.

Rhythm and intonation practice

Suggested		Your actual
Inaching time:	minutes	teaching time:

- · Have students repeat chorally. Make sure they:
 - use emphatic stress for can't in both A's and B's first statement.
 - parase briefly after If you and me.
 - use rising intonation for Do you think so?

- · Have students skim the Vocabulary and note expressions they are less familiar with.
- After students listen and practice, bring the class. together and answer any questions students might have.
- Then ask individual students: Which talent(9) do you Inter?
- · Have students listen and practice again

Vocabulary Practice

Suggested	10	Voor actua
exchines times	mondes	Haching time

- Have students look at the photos of the people discussed in the exercise. Ask Who do you recognize? Then call on volunteers to read the paragraphs.
- Have pairs talk about each person's talent, using an expression from the Vocabulary.

Culture note: James Joyce (1882-1941): Gabriela Mistral (1889-1957); Sriniyasa Ramanujan (1887-1920); Henry Ford (1863-1947); Sigmund Frend (1856-1939); Louise Nevelson (1899-1988); Ioseph Dunninger (1892-1975)



Vocabulary-Building Strategies

Project: Have pairs or groups do research to find out more about the seven people in the exercise. Photocopy and enlarge the exercise to create a poster. Have students write paragraphs about the people and post them next to the photos. Students may also bring in additional photos or other examples of the person's work.

Ð	Integrate Ide	as	
	Suggested	5-10 minutts	Veur actual maching time:

- Have students read the intelligences listed on the chart and fill in the names of people they know or know about. Tell students to describe their talents.
- Tell students to give details about the people they described. For example, My brother has an ear for music. He can here a song once and then play it perfectly on the plana.

Option: [+5 minutes] To provide more practice, refer students to the photos and have them describe each person's talent(s). For example, The dancer probably has at ear for music.

Pair Work

Suggerted	5.	Your actual	
tasching totas	minutes	teaching firmi:	

- Have pairs take turns telling about the people they identified for each of the intelligences in Exercise D.
- Ask Did you and your partner choose any of the same people? Did you use the people as examples of the same intelligence?

NOW YOU CAN

Suggested	10-15	Your actual	
teaching time:	minutes	teaching time:	

Notepadding

- Call on a volunteer to read the examples. Point out the gerund following the expressions I'm good at and I'm not so good at. Mention that a noun can also follow these expressions; for example, I'm good at art or I'm not so good at science.
- Elicit or offer a few additional complex. (Possible answers: I'm good at photographing children / photography: I'm not so good at tennis / playing tennis.)
- Have students work individually to create their lists.

Use the Conversation Strategies

- Call on a student to read the phrases for Discussing someone's abilities and Describing your own abilities.
- Refer students to the conversation on page 76 to review comparing your strengths and weaknesses. Tell students to review as well the expressions to describe talents on page 76.
- Create a conversation about strengths and weaknesses with a more confident student. Play the cole of Student A and begin with a phrase from the box; for example, I with I had an ear for music. It is not necessary to have a complete conversation but only to get the activity going.
- Encourage pairs to use the phrases for describing abilities as they talk about their strengths and weaknesses.
- Reinforce the use of the conversation strategies; for example, make sure students sound thankful when they say Do you think so?

Presentation

- Form groups of two or more pairs. Have pairs present their conversations to the group.
- Then have the rest of the group ask questions based on the conversation. For example, Would you say unir partner is good at music? How is she at playing the plano? Does she have a knack for playing the utofin? Encourage students to use the phrases in the box and the expressions for describing talents.
- Circulate and listen for correct use of the expressions to describe talents.
- Ask a few volunteers to tell the class about their partners.

Anomicanti Conversation Prompts

EXTRAS (optional)

- Workbook: Exercises 3-5
- MySummitLab: Lesson 1



Integrate Ideas. Identify people you know or have heard about who have each of the following intelligences. Use the Vocabulary on page 76 to describe their talents.

/ temperature	My placer alster really has a way with people.
VinualeSpatiat	
Mathematical	
Linquistic	
: Maxical)	
CPNysteat I	
Intuitive -	
Marpersonal	
Interpresent	





Pair Work. Tell a partner about the people you identified. Refer to the guiz on page 74 if necessary.

NOW YOU CAN) Compare your strengths and weaknesses

Notepadding. On your notepad, list some things you're good at and some things you're not so good at.

I'm good at ...

I'm good at

naking things with my hands.

I'm not so good at

I'm not so good at ...

Use the Conversation Strategies. With a partner, compare and discuss your strengths and weaknesses. Use the Conversation Snepshot as a guide. Start by using one of the phrases in the box.

Presentation. Tell your classmates about your partner. Use the Vocabulary on page 76 when you can. Discussing someone's abilities Would you say you're good at How are you st. 2 If you sail me, I'd say

Describing your own shill(les I'm good / not co good at comes easy to mil-I have a knack for I wish I write / had



G Grammar Snapshot. Read the article and notice the connecting words.

IQ and EQ: Do they matter?

Our IQ (intelligence quotient) is a measure of general intelligence based on an IQ test score. An IQ test, however, can be an accurate measure of intelligence only if there is such a thing as "general intelligence"—intelligence that enables us to undertake a variety of everyday mental tasks. Some scientists believe that we have several different intelligences rather than one general intelligence and that IQ tests cannot provide a complete measure of intelligence.

Although the intelligence quotient has prevailed as a way to estimate intelligence, the concept of emotional intelligence, developed by psychologist Daniel Goleman, explains what the concept of general intelligence cannot. Emotional intelligence is the ability to motivate oneself, to focus on a goal, and to understand one's own emotions and those of others. According to Goleman, one's EQ (emotional intelligence quotient) can be high even if one's IQ is low, and it can also lead a person to success. A number of tests that measure EQ have been developed.

Because the science of investigating the brain is quite new, no theory of intelligence has yet been proved. Nevertheless, many institutions and private companies have accepted the idea that high IQs and EQs are crucial to success. Consequently, unless a new theory that is strong enough to take the place of the existing ones emerges, our abilities will continue to be measured with IQ and EQ tests.

Information source: www.bbc.co.uk

Express Your Ideas. How do IQ and EQ differ? Do you think Intelligence can truly be measured through tests? Why or why not?

Grammar. Subordinating conjunctions and transitions

Use subordinating conjunctions to connect ideas within a sentence. Use transitions to connect ideas between sentences or paragraphs.

REMEMBER

If a dependent clause begins a sentence or shows contrast, use a comma.

Even if one's IQ is tow, one's EQ can be high. Some people schieve success, although they

dan't have high KQs.	CONTRACTOR AND ADDRESS.
	NOTE: Use a commit

Meaning	Solicy directing coopurations	Persilian	after transitions.
one thing causes or is the result of another thing	because / since Since the science of investigating the brain is quite new, no theory of intelligence has yet been proved.	therefore / consequently Many companies believe hig to success. Therefore, the take IQ and EQ tests.	
one thing contrasts with another thing	(even) though / although Some people have adhleved extraordinary successes, even though they don't town high IOs.	however / nevertheless / nonetheless No theory of intelligence has yet been proved. Nonetheless, many institutions believe success depends on high tQs and EQs.	
one thing will occur only if a specific condition exists	Unless Boloss a new theory emerges, our abilities will continue to be measured with IQ and EQ tests.	etherwise He must have a high IO. Otherwise, he wouldn't have gotten that job.	
one thing is as long as / it / only it / provided that a condition for another thing best is very high.		NOTE: However and therefore are somethin used between the subject and the verb. In case, they are set off by comman.	
a contition doesn't matter	nitition even if		A can be an accurate os only if there is a general sat, therefore, may act.
PRONUNCIATION BOOSTER • 0 P Internetion with computertions and	GRAMMAR BOOSTER 50 G10 + Nom conjunctions and transitions	reflect a person's true	a intelligence.

transitions

Grammar

Suggested	10-11	Your actual
teaching time:	minutes	- teaching time:

🕼 😡 Grammar Snapshot

anguagedownload.ir

Suggestel	10	Your actual	
Insthing time	inihules	teaching time-	

- . To introduce the topic, ask:
 - How is intelligence usually mansured? (by intelligence quotient tests, through interviews) What do you know about intelligence quotient tests? Have you over taken one? If yes, describe it,
- Before students read and listen to the article, have a volumeer read the title. Tell students that IQ refers to intelligence quotient and EQ refers to emotional intelligence quotient. Tell students that they will learn more about IQ and EQ in the article.
- Have students read and listen to the article. Clarify vocabulary as needed.
- To check comprehension, ask:
 - What is an IQ test? (a test that measures general intelligence)
 - What is general intelligence? (intelligence that enables us to undertake a variety of everyday mental tasks)
 - What is an EQ 1987 (a test that measures emotional intelligence)
 - What is emotional intelligence? (the ability to motivate oneself, to focus on a goal, and to understand one's own emotions and those of others)
- Have a volunteer read the title of the article again. Call on several students to answer the question and explain their point of view.
- Then have students read and listen to the article again, noticing the use of the bold connecting words.

Challenge: [+5-10 minutes] As a class, speculate about what kinds of questions might appear on an emotional intelligence test. For homework, encourage students to look up information about emotional intelligence tests on the Internet and find some sample questions. Plave researchers report their findings to the class.

Express Your Ideas

5oggested		Your actual	
leal hing time	enittaileti -	Lengthing Elmin	

 Discuss the queutions as a class. Then adc Why do you think institutions and private companies want to test the EQ and IQ of potential employees? Do you think they should be allowed to do this? Why? Why not?

Have you ever taken either an EQ or an IQ test as part of trying to get a job? Did you get the job? Have impartant do you think the test your to your getting or not getting the job?

- Ask a student to read aloud the bold rule in the Grammar box. Then have students skim the second column for the bold examples of subordinating conjunctions and the third column for the bold examples of transitions.
- Focus on each row of the Grammar box individually. Call on students to read the meaning, the subordinating conjunctions and transitions, and the example sentences. Point out that the meanings of subordinating conjunctions and transitions in the same category are roughly the same. For example, Some people have achieved extraordinary successes, even though they don't have high IQS. = Some people have achieved extraordinary successes. <u>Nevertheless</u>, they don't have high IQS.
- Point out the plural noun successes. Students may be unfamiliar with success as a count noun.
- Explain that if ... not has the same meaning as indexs. For example, <u>Uning a new Beory emerges</u> ... - If a new theory does not emerge... Then write the following sentence on the board and have students rewrite it using unless. If you don't take on IQ test, the company won't consider your application.) Foint out that the result in a sentence with unless can be positive or negative: We'll go to the beach tomorrow unless it rains. OR We won't go to the beach tomorrow unless it's summy.
- Have students look at the Transitions column. Call attention to the note about using commas after transitions. Have students find the sentences that begin with neuertheless and consequently in the article and note the commas following these words.
- Ask a volunteer to read the note about however and therefore and the example sentences. With the class, create additional sentences in which however and therefore are set off by commas. For example, One's EQ, however, can be high even if one's EQ is hea.
- Read the information in the Remember box. Then
 focus on the example sentences in the Subordinating
 conjunctions column. Aak Which sentences begin with a
 dependent clause? (the sentences with since and unless)
 What punctuation follows a dependent clause that begins a
 sentence? (a comma)
- Point out that the subordinating conjunction printilal that and the transitions consequently, neortheless, and nonetheless are more common in formal written English than in spoken English. Other conjunctions and transitions (such as moreover, furthermore, and natarithetanding) are less commonly used in speaking. For this reason, they have not been included in the chart, but you may wish to cover them in classes that prepare students for more academic or formal use of the language.

+ Inductive Grammar Charts

Grammar Practice

Suggested	5-10	Tour actual
saching time:	minutes	mathing time:

- Have students skim the answer choices and determine if they are subordinating conjunctions or transitions. (subordinating conjunctions: because, even though, unless, even if, as long as; transitions: therefore, otherwise, consequently, nevertheless) Refer students to the Grammar box on page 78 if they need help.
- As students do the exercise, tell them to think carefolly about the context to determine which idea cach wintence expresses and which word would best complete the sentence.
- Have pairs compare answers. Then bring the class together and go over any difficulties. Ask Do you think people are getting smarter? Have students compare points of view.

Grammar Practice

Suggested	5-10	Your actual	
teaching time:	minutes	teaching time:	

- Have students skim the choices and identify the subordinating conjunctions and transitions.
 (subordinating conjunctions: although, though, since, as long as, unless, because, even though, provided that; transitions: nevertheless, however, therefore, consequently, nonetheless) Refer students to the Grammar box on page 78 to check their decisions. Remind students that when a dependent clause begins a sentence, a comma is necessary. Point out that a comma is also used after transition words.
- After students rewrite the pairs of statements, have then compare answers with a partner.
- Then bring the class together and have students write the pairs of statements on the board. For each sentence pair, ask Do both statements express the same idea? In the punctuation correct? Make corrections as needed.

NOW YOU CAN

Suggestard	10	Your actual
teaching time:	mituites	teaching time

 Call on volunteers to read the characteristics. Ask individual students Which characteristics do you hnve? Do you think these characteristics make you intelligent? Why? Why not?

AD Frame Your Ideas

- Tell students to circle the characteristics they think demonstrate intelligence. Invite students to add other characteristics that demonstrate intelligence. If necessary, refer students to the quiz on page 74 to review abilities associated with different kinds of intelligence.
- Then have pairs discuss their choices.

Use the Grammar

- Have a student read the opinions in the speech balloons. Ask Do you agree with these opinions? Invite students to continue the sentence in each quotation. (Possible answers: Otherwise, a person cannot expand his or her knowledge. However, something like problem-solving ability is an intelligence that you can apply to every aspect of life.)
- Put students into small groups and have them discuss the topic, using subordinating conjunctions and transitions.

Option: [+10-15 minutes] Have students write a paragraph about the most intelligent person they know. Tell them to describe the characteristics they think make this person intelligent. Encourage students to use the subordinating conjunctions and transitions in the Grammar box on page 78. Have students read their paragraphs to the class.

EXTRAS (ont-onal)

- Grammar Booster
- Pronunciation Booster
- · Workbook: Exercises 6-9
- MySummitLab: Lesson 2

Answers for Exercise E

- t. a. Although he has a high IQ, he didn't get the job. OB He didn't get the job although he has a high IQ. 5. He has a high IQ. Nevertheless, he didn't get the job. OB He didn't get the job. Nevertheless, he has a high IQ.
- a. She doesn't do well an EQ texts. However, she schieved success. OR She achieved success. However, she doesn't do well on EQ texts. b. She achieved success linough she doesn't do well on EQ tests. Though she doesn't do well on EQ tests, she achieved success.
- a. There and just one kind of intelligence. Therefore, it / intelligence is not easy to measure. b. Since there isn't just one kind of intelligence.
 b. Ence there isn't just one kind of intelligence. Therefore, it / intelligence is not easy to measure by the there isn't just one kind of intelligence.
- Intelligence, it / intelligence is not easy to measure. OR Immiligence is not easy to measure since them len't just one kind (of intelligence).
 a. As long as you get a high score, you'll be given an interview. OR You'll be given an interview as king as you get a high score.
 b. Unless you get a high score, you'll be given an interview. OR You'll be given an interview unless you get a high score.
 CR You'll be given an interview unless you get a high score.
- 5. a. Because intelligence can't be measured without considering the context in which a person lives, works, or studies, the same IQ test can't be used for people from different collumn. OR The same IQ test can't be used for people from different collumns. OR The same IQ test can't be used for people from different collumns. OR The same IQ test can't be used for people from different collumns because intelligence can't be measured without considering the context in which a person lives, works, or studies. b. Intelligence can't be used for people from different cultures because intelligence can't be used for people from different cultures.
- a. Even though IQ tests can predict success in low-stress conditions. Sky often hall to predict performance in stressful situations. OR Even though IQ tests often fail to predict performance in stressful situations. In it was can predict success in low-stress conditions. Neventheless, they often hall to predict performance in stressful situations. OR IQ tests often fail to predict performance in stressful situations. Werentheless, they often hall to predict performance in stressful situations. OR IQ tests often fail to predict performance in stressful situations. Neventheless, they can predict success in low-stress conditions.
- 7. a. An IQ test will accurately measure a person's general intelligence provided that anxiety does not affect his or her performance during the test. OR Provided that anxiety does not affect a person's performance during an IQ test, the test will accurately measure his or her general intelligence. b. An IQ test will accurately measure a person's general intelligence unless anxiety affects his or her performance during an IQ test, the test will accurately measure beformance during an IQ test, the test will accurately measure beformance during the test. OR Unless anxiety affects a person's performance during an IQ test, the test will accurately measure his or her general intelligence.

0

ъ

а

間

Grammar Practice. Circle the correct subordinating conjunctions or transitions.

Are people getting smarter?

IQ scores nee approximately twenty points with every generation. This increase is called the 'Frynn Effect' <u>because</u>) therefore, if was ascovered by New Jealand political scienter James Flynn. About titly years ago, few people reached the scores most people get today. Otherwise, <u>Consequently</u> if people taking an IQ test today were scored with the norms used titly years ago, more than 90 percent of them would be cassified as genuzes <u>Quentitations</u> / Even though we are not more intelligent than our ancestars: <u>unless (cherwise)</u> we would all excel at everything we do. The rise in R2 sectors to be caused by a comfirmition of tattors such at befor numbor, more schooling, and expansion to more complex fectinologies. Researchers believe that if our grandparients were born laday, they would get the some scores we get <u>even if (c) long (p</u>) they were exposed to the same environment and education we are exposed to

information sources: www.psychologytoday.com and www.sciare.com

Grammar Practice. On a separate sheet of paper, rewrite each statement two ways, once with the connecting word(s) in a and once with the connecting word in b. Change the wording as needed to retain meaning. (See page T79 for answers to Exercise E.)

- 1. He has a high IQ, but he didn't get the job. (a. although b. nevertheless)
- 2. She achieved success, although she doesn't do well on EQ tests. (a. however b. though)
- 3. There isn't just one kind of intelligence, so intelligence is not easy to measure. (a. therefore b. since)
- 4. If you get a lugh score, you'll be given an interview. (a. as long as b. unless)
- Intelligence can't be measured without considering the context in which a person lives, works, or studies. As a result, the same IQ test can't be used for people from different cultures. (a. because b. consequently)
- IQ tests can predict success in low-stress conditions, but they often fail to predict performance in stressful situations. (a. even though b. nonetheless)
- An IQ score will accurately measure a person's general intelligence if anxiety does not affect his or her performance during the test. (a. provided that b. unless)

NOW YOU CAN) Define an idea

Frame Your Ideas. Circle the characteristics you think demonstrate intelligence. With a partner discuss why you think some show intelligence and others do not. What would you add?

capacity to learn artistic talent problem solving ability capacity to understand good memory creativity ability to think abstractly ability to see relationships ability to think abstractly ability to see relationships other:

would define intelligence. Describe and give examples of the characteristics that people with intelligence have. Use subordinating conjunctions and transitions. "In my opinion, a person is intelligent only if he or she has the capacity to learn. Otherwise," "Although good memory is impartant, it only shows one kind of intelligence. However," GOAL

Explain how you produce your best work

Reading Warm-up. What do you do when you find it difficult to concentrate on what you're doing?

Reading. Read the article. What do you think the title "Stay on Target" means?

You've got work to do, but you just can't seem to get your brain going. You stare at that blank piece of paper in front of you but can't get your thoughts organized. Your mind wanders to the argument you had with your spouse, the leftovers that are in the refrigerator ... Then, just as your ideas finally start to come together, the phone rings, and you're back to square one.

Sound familiar? The ability to devote all of one's attention to a single task is the key to achievement in any accupation. On the other hand, being unable to concentrate can keep you from producing your best work. The following tips can help you to stay focused:

Stay inrganized. Let's face it — it's not easy to keep focused if your desk links like it just got hit by a tomado. It pays to spend a line moments a day cleaning up your workspace and reducing the time you normally spend searching for mislaid files or your favorite pen.

Beauting a rotatine. Studies show that following a systematic pattern of behavior can make it easier to devote your undivided attention to a task. For example, If you have trouble preparing for examp, try establishing a study ritual. Start and finish at the same time each day. Work at the same desk or favorite chair. If music helps you focus, choose a piece of music and play it during every study session.

Make a list. Each marsing write

down all the tasks you need to accomplish that day and cross off each item as you complete it. This visual reminder will not only keep you focused on your goals but will also give you a sense of progress and achievement.

Chailing gournall, When faced with a boting, routine task that senses to drag on forever, it's easy to fase concentration and make careless metakes. According to Militaly Colosemunikaly, author of Flow: The Psychology of Optimal Experience, one of the best ways to engage your attention on a dull task is to make it harder. For example, turn the task into a game by giving yourself a time limit. The increased challenge stimulates blood flow and activity in the brain, making it easier for you to focus on the job at hand. Reserve some "do not distarch" times. If interruptions from family, friends, or or workers prevent you from getting your work done, set aside a certain period of your schedule each day when you ore unavailable. Let others know that they shouldn't disturb you during this time. Close the door to your office or find an orea where you can work without being interrupted, such as a library or conference more.

On your ActiveBook disc: Reading Glossary and Extra Reading Comprehension Questions

> Eo offling, While the Internet is an invaluable tool for getting and charing information, it can be a real concentration killer. If all those quick trips to the hiet to "just check the news" are interfering with your productivity, make it a point to stay offline while you're working. And if

ï

you find your focus constantly broken by incoming e-mail and instant messages, resist the urge to read and reply to them as they atrive. Instead, set aside certain times of the day for mading and replying to them — and keep southing.

Take a lineather. Taking short breaks can help you to clear your most and refocies on the next job. Stand up for a reament and take a short walk in the hallway or just close your eyes, relax your muscles, and breathe deeply.

The next time you have an important project that requires your full concentration, see if any of these strategies can make a difference for you.

Information sources: Flow: The Psychology of Optimol Experience by Mihaly Csikszentmihalyi; "Discover your Achievement Zone" by Edwin Klester, Jr. and Sally Valento Xiestor, Rendor's Digest: and <u>www.mumbal-central.com</u>

Reading Warm-up

anguagedownload.ir

Suggested	4.1	Your actual	
Association Street	minubes	seaching time:	

- On the board, write difficulty concentrating. Ask In what situations do you have difficulty concentrating?
- Have a student read the Warm-up question. Write student responses on the board and leave them for use with Exercise B.

B 🖓 Reading

15-30	Your actual
minutes	teaching time:
	T5-30 minutes

- Call on a volunteer to read the title of the article. Make sure students understand that stay on larger means maintain focus.
- Have a student read the first paragraph of the introduction. Take a poll by asking Hore many of you have been in this situation? Then ask How do you feel when you can't concentrate? How does this offect your work?
- Have students read the second paragraph and then skim the list of bold tips. Then have students read about the tips. Clarify vocabulary as needed.
- Remind students not to get bogged down with trying to decipher pronunciation of unfamiliar proper names such as Mihaly Csikszentmihalyi. The ability to move on is an important reading skill. Note that the correct pronunciation is in the recorded reading.
- To check comprehension of the article, ask: What are the benefits of a claim workspace? (It helps you stay organized, and you spend less time looking for misplaced things.)
 - Why is if a good idea to develop a routine? (It helps you devote your undivided attention to a task.) What's helpful about ouking a list? (The visual
 - reminder helps keep you focused and gives you a sense of progress and achievement.)
 - What does an increased challenge do to the brain? (It stimulates blood flow and activity in the brain, making it easier to focus on your job.)
 - What should you do if you're constantly interrupted during your workday? (You should reserve some "do not disturb" time.)
 - Why should you work offline? (to avoid distractions such as incoming e-mail and checking the news) Why are limits important while you work? (They help you to clear your mind and focus on the next job.)

 Have students read and listen to the article. Refer to the list of student responses on the board. Ask De you think your suggestions are helpful? Are any of the responses the same as the tips in the article?

Language note: Get your brain going means start thinking. You're back to square one means you're back where you started. Focus students' attention on the split infinitive in the "Go offline" section: If all those quick trips to the Net to "just check the neuer"... Tell students that traditionalists have objected to splitting infinitives, but it is increasingly acceptable to split an infinitive, even in the most formal writing.

Option: [+5-10 minutes] Have pairs role-play a conversation between an employee and a supervisor. Bill French has been having difficulty concentrating, and his job performance has been suffering. Have his supervisor, Ms. Adams, discuss this problem with him, ask questions, and give advice. Tell students they can use tips from the article. Invite students to role-play their conversations for the class.

Option: [+5-10 minutes] Help students develop additional tips for staying on target. Print out and distribute copies of the graphic organizer from ActiveTruch and have students first read and categorize the list of tips by writing the number of the tip in the chart. Then students write their own tips in the chart. When students have completed the chart, have them discuss their choices with a group.



Graphic Organizers
 Reading Strategies

- · Reading Speed Calculator
- Extra Reading Comprehension Questions
- Reading Glossarles

Apply Ideas

Suggested traching time: enieutes

 Call on volunteers to read the examples. If necessary, explain the meaning of "Her kids know that they are not to knock . . . " in Example 5. (should not) Then have pairs complete the exercise.

Voor attuial

teaching title:

 Bring the class together and go over the answers. Make sure students explain their reasoning.

5-10

Option: [+5-10 minutes] Have pairs think of a situation in which it would be helpful to make a list in order to stay focused. Then form groups of two pairs and have students exchange situations. Ask students to decide which situation would be more improved if the person made a list.

Challenge: [+10 minutes] Have students work independently to write a description of a problem they have with staying on target. Then bring the class together and have students read their problem and ask the class for advice. Tell students to refer to the tips in the article as well as their own experience.

Ð **Relate to Personal Experience**

Suggested teaching time:	minutes	Your actual seaching time:	
-----------------------------	---------	-------------------------------	--

- After students discuss the questions in groups, bring the class together and have students share answers.
- Then ank What other tips would you recommend to a person who las difficulty staying on target?

NOW YOU GAN

Suppested	15-20	Your actual taaching times
teaching time:	prinutes:	taaching time:

Anternational + Discourse Strategies

Notepadding

- · Have a volunteer read the list of distractions in the box. Ask Which distractions are the biggest problem for teu? Then ask a student to read the example distraction and strategy.
- After students complete their lists, have pairs discuss the distractions and the strategies they use to stay focused

Discussion

- · Bring the class together and have a volunteer read the quotation in the speech balloon.
- Then invite students to share their techniques for overcoming distractions and staying focused.
- Take a poil to find out the most common distractions and the most successful strategies for staying focused.

Project: Have groups create a list of five tips to help students or employees stay focused on a task. Tell the class to think of common distractions that each group faces and to write tips for the specific audience. Encourage students to interview people outside class for ideas. Ask groups to write each tip on a small file card. Mount the cards on a large sheet of paper or cardboard for a display titled "How to stay on target."

EXTRAS (optional)

- Workbook: Exercises 10-11
- MySummitLab: Lesson 3

1. A magazine wri	A magazine writer is having trouble getting started on an article about a topic that doesn't inspire her. When someone suggests beginning every paragraph with a given letter of the alphabet, the words start flowing smoothly.		2. Take a breather.		
started on an ar inspire her. Wh every paragraph			 A university student has to study for two important exams that will be given the next day. She studies intensely but takes regular fifteen-minute breaks to relax. Before starting to study for the second exam- she takes a long walk in the park. 		
in the right of water, no poem, and e	very concert, an opera singer get rame of mind by drinking a full iting the first three lines of his fav ntering the stage by the same roo	glass orite	 An office worker decides to set up a separate e-mail account for friends and family and makes it a strict rule at the office to check it for messages only during lunch. 		
Develop a	routine.	-	4. Go ottano.		
mom keeps the closed and turn kids know that	 From 12:00 to 3:00 each day, a work-at-home mom keeps the door to her home office closed and turns her cell phone off. Her kids know that they are not to knock on the door or call unless it's an emergency. 		6. A project manager responsible for five major projects deals with problems that come up on each of them daily. By the end of the day, his work area is in complete disarray, covered with memos and files related to the different projects. Before leaving the office each day, he takes five		
5 Reserve some	a "do not disturb" time.		es to organize the papers on his desk.		

- Describe a time when you were really able to concentrate, when your ideas flowed freely, and you completed a task at a fast pace. What was it like?
- 2. Do any of the tips in the article seem useful to you? Why or why not? Have you tried any of them before?

NOW YOU CAN Explain how you produce your best work

Notepadding. On your notepad, list the distractions that cause you to lose focus when you are working on a task. What strategies do you use to stay focused?

Lines focus when	1 stay formed		interruptiona workida activita and pains
lose focus when	I stay focused	1 by	room temperature
	_	_	
		6	

Discussion. What conditions help you produce your best work? Compare how you and your classmates stay focused and how you overcome distractions. Twork best when it's very quint. If I'm reading, I lose concentration when I get interrupted by people or phone calls. So I just close the door to let people know they shouldn't disturb me. And I never answer the phone while I'm reading."

Some distructions

(Clister)

A	🖏 Vocabulary. Intelligence an	d Its Origin. Listen and practice.
	e-nius ("atyloguet n. 1 [6]] a very high level of ten- mental skill, or artistic ability, which only a few) Sakharon wate a men of genue. (<i>Her reachers rea- prise early on.</i> 2 [6] withdow who has an under of intelligence, rounded skill, or artistic ability of	propie have. development of the qualifies that have twent passed on to a special har diving thing from the parents addy high level to the development.
- 8	It-ed "gotisticani). I having a natural shiftiy to o things extramoly with a gifted poir ((we gifted with Shoke is gifted with a under b singing color. 2 we a special close for gifted children.	is one of more sb) Autor (whersited Air good looks from her more, (th stb) do too when it is a start of the start
	y-erage "severity) and, having qualities that are t people or things. The lows users simplified as that person could understand.	phiainf most
		Excerpted from Longman Advanced American Dictionary © 2007
D	Vocabulary Practice. Complete ea	ch sentence with the correct word from the Vocabulary.
	 Like many physical characteris Many people think that the en 	tics, eye color is passed from parent to child through a specific _ gene vironmentintelligence.
		lligence is something you inherit from your parents.
	and the second se	was apparent when she mastered five languages by the age of eight.
	How can geneticists explain he courses, but his twin brother is	ow one boy is an extremely gifted student, with high grades in all h s only availage ?
C	C Listening. Identify the Main intelligence. Which of these statement	n Idea. Listen to Part 1 of a lecture on human a best represents the speaker's main point in the lecture?
	 Anyone with a high IQ is a get 	
	Not everyone agrees about ho	
	Not everyone with a high IQ is	s a genius.
D	partner, write the two theories the spe-	ing Details. Now listen to Part 2 of the lecture. With a aker presents about the origins of genius. Then listen again camples of arguments he mentions to support each theory.
	Theory	Examples of arguments
	B Genius is determined by the environment.	Identical twins have the same genes but often don't have the pame abilities. If genius were inherited, mery genius should have gifted ancestors.
	2. Ganida Is Inheritod.	There are families of genuses, like the Bachs. Such families exall because talent is passed through genes. If genus were determined by the environment, it would be impossible to explain the math genus who was brought up in a hut and had no mathematical education.
		statement that comes closest to your own view.

Vocabulary

anguagedownload.ir

Suggisted	and and a second second	Your actual teaching time:	
marching more [1]	-1110010AURT	Comparation of the second	

- Tell students to keep their books closed. On the board, write the following words in a single vertical column: ganius, gifted, overlage, gans, inherit, datarmins, Have pairs identify the part of speech of each word and then write a definition for it. Tell students to leave a blank for any words they don't know or can't Identify.
- Have students open their books and listen to and practice the Vocabulary. Have pairs check the parts of speech and definitions they wrote against those in the book. Then have students suggest example sentences for each word.
- · Ask Do you think the lives of geniuses and gifted people are different from the lives of average people? In what way ure they different? Do you know any genness or gifted people? What are they like?
- Then have students listen and practice again.

- Vocabulary-Building Strategies

Vocabulary Practice

Suggested	- 5	Your actual
teachin() time:	mittutes	Headling time:

- Have students complete the exercise individually. Then have them compare answers with a partner.
- Bring the class together. Ask a student to read items 2 and 3. Ask:
 - Which statement do you agree with? Why?
 - Do you think your intelligences were inherited from your parents or determined by your environment? Why?

C M Listening

Suggested	5-10	Your actual	
teaching time:	minutes	Teaching time:	

- Tell students that they are going to hear a lecture. given by a university professor in a psychology department.
- Flave students listen to the locture with their books. closed. Then ask What is the general topic of the lecture? (human intelligence)
- · Have students open their books. Call on a volunteer to read the three statements. Have students listen again for the main point of the lecture.

- To check comprehension, ask:
 - What is our definition of a gentua? (a person with a high IQ)
 - What is the iQ range of an average person? (85 to 115) What iQ score does a genius have? (over 145) What was Albert Einstein's IQ? (160)
 - Hoto did Termini's experiment support the idea that not every person with a high IQ is a genius? (His experiment showed that a gifted person can have
 - a high IQ without being outstanding in any particular way.)
- Then ask in your opinion, what makes a person a gennes?

AUDIOSCRIPT

For audioscript, see page AS9.

D Q Listening

Suggested	5-10	Vitor actual
traching time:	contractions.	Teaching time:

- Have students listen to the second part of the lecture. Have pairs identify the two theories and write them in the chart. Go over the answers as a class.
- Then have students listen again. Tell them to complete the chart with the examples supporting. each theory. If nocessary, explain that an orgument is a statement or fact used to prove or disprove something. Then have pairs compare answers.
- Bring the class together and ask; Based on the support provided in this lecture, which theory do you think is more accurate? Why? What other arguments could you make to support either theory? (Possible answer: Environment affects intelligence even before a child is born. If a pregnant woman takes drugs, this can have a negative effect on the intelligence of the child.)

AUDIOSCRIPT

For audioscript, see page AS9.



E Support an Opinion

- Suggested 4 Tool actual traching time: mouth Teaching time:
- · Ask a student to read the three statements. Have students think about their answer and be ready to support their view. (Possible answer: I think 100% of our intelligence comes from the environment. I attended a bad school until I was in fourth grade, and I was a very poor student. Then I transferred to a good school, and my grades improved. I became one of the best students in class.)
- Have students discuss in groups.
- Ask for a show of hands to determine how many students support each view. Find out if any one view is the most popular.

NOW YOLI CAN Suggested 20-25 Your actual Inaching lime minutes teaching time.

Frame Your Ideas

- On the board, write Signand Freud 1856-1939. Ask a volunteer to read the information about Freud in Exercise C on page 76.
- Have students read the information about Freud's childhood. Clarify vocabulary as needed.
- Then discuss the questions as a class. Make sure students know that nature or mature is another way of referring to genes or environment as the origin of our intelligence.
- To check comprehension, ask:
 - What type of family did Signund Freud come from? (a poor family—his father was a struggling wool merchant)

How many languages did he master? (six) Did Freud grow up in a positive or a negative environment? (positive; his parents encouraged him) What about his siblings? (negative; they were overshadowed by their brother)

- Can you give an example of how Freud's siblings grew up in his shadow? (His sister Anna's dream of becoming a planist was destroyed because her parents favored Sigmund over the other children.)
- What effect did Sigmund Freud have on the twentieth century? (He was one of the century's most important thinkers. He influenced psychology and psychiatry and changed how people view themselves and think about their lives.)
- How do you think his early environment affected his success? (Possible answer: His early environment made his success possible. If Freud's parents had favored one of his siblings, he wouldn't have been able to study the way he did.)
- Then ask What is your reaction to Freud's early family life?
- Have students read the information again.

Language note: To pore over is to read something carefully and attentively. To foster is to encourage. To long is to talk arrogantly about how great something or someone is. Profoundly means greatly.

Culture note: Shakespeare was a British poet and playwright of the akteenth century, known for his plays Hamlet and Romee and Juliet, among others.

Notepadding

- Review that an argument, as explained in Exercise D, is a statement or fact used to prove or disprove something. Explain to students that they will write arguments for or against preferential treatment of gifted children. Point out that preferential treatment does not have to be as extreme as it was in the case of Sigmund Freud, whose six siblings were overlooked in favor of him. Preferential treatment can also mean sending children to special schools.
- Bring the class together and have pairs share their arguments. Ask pairs Do you have the same view on this topic? Explain.

C Debate

- Have volunteers read the incomplete sample opinions for and against preferential treatment. Ask students to suggest ways to complete the arguments. (Possible answers: . . . their talents would be wasted. . . . there's really no need for preferential treatment. All children should be treated equally.)
- Divide the class in half according to students' views on the topic, if possible. If too many students have the same view, divide the class in half randomly. Tell students they will have to argue in favor of the assigned point of view, even if they don't believe it personally.
- Have the groups organize and discuss their arguments, adding other examples or facts. Then allow each side to present. Encourage students to use subordinating conjunctions and transitions when giving their opinions. Refer students to the Grammar box on page 75 to review subordinating conjunctions and transitions, if necessary.

Option: [+10 minutes] Have students research the life of someone who is considered to be a genius and then write one or two paragraphs about his or her life and achievements. Have students share their paragraphs in small groups.

Challenge: [+10 minutes] To give students more writing practice, have them write an essay presenting their view on preferential treatment of gifted children. Collect students' essays and give individual feedback.

EXTRAS (optional)

- Workbook: Exercises 12–13
- MySummitLab: Lesson 4

NOW YOU GAN Debate preferential treatment for the gifted

Frame Your Ideas. Read the information about Sigmund Freud's childhood. Do you think his intellectual gifts were a product of "nature" or "nurture"? What do you think about how his parents treated him and his siblings? In what ways was Freud given preferential treatment by his parents?


The Childhood of Sigmund Freud

Sigmund Freud's father, Jacob, a struggling wool merchant, and his wife, Amalia, recognized their son's intellect at an early age. As a child, Sigmund spent hours puring over books and completed reading Shakespeare's plays by the age of eight. An excellent student, he always ranked first in his class. He excelled at languages and quickly mastered Latin. Greek, French, English, Italian, and Spanish.

Sigmund's parents made every effort to foster his abilities, often favoring him over his five staters and his brother. The other Freud children grew up in Sigmund's shadow. They listened to their mother (who called Sigmund "my golden Sigi") brag about his accomplishments so often that they came to know her stories by heart. Although the family lived in a small, crowdod apartment, Sigmund was given his own room where he studied, slept, and are meals so that he could continue studying without interruption. Sigmund's sister Anna dreamed of becoming a pianist. However, when Sigmond complained that her practicing disturbed his

concentration, the music lessons were ended and the piano was sold.

Sigmund Frend went on to become one of the most influential thinkers of the twentieth century. Not only did he influence the professional practice of psychology and psychiatry, but he profoundly changed the way people view themselves and think about their lives.



Young Sigmund Freud with his father

Notepadding. Read the statement below. On your notepad, make a list of arguments to support or argue against the opinion it expresses.

> "Gifted children should be singled out for preferential treatment. They should be given advantages that other children don't get in order to nurture their special talents."

Arguments for

Arguments against

Debate. Form two groups. Each group argues for or against the statement. Use the Vocabulary, your notepad, and ideas from the listening passage on page 82.

"It's really important to nurture the talents of gifted children. Otherwise,..." "Since gifted children do well no motter what...."

Writing: Describe your weaknesses

Explaning Cause and Result

In formal writing, connecting words are commonly used to clarify relationships between ideas. Use subordinating conjunctions and transitions to clarify causes and results.

To be seen that the work service and setup."			REMEMBER
FOCUS ON CAUSES Because Since Due to the fact that	Provide Contraction and Contract	ry well it takes me a long time to write reports.	Because, since, due to the faint that, and other subordinating portjunctions introduce dependent clauses. When a dependent clause begins a
FOCUS ON RESULTS			sentance, it is followed by
t don't write vory well	As a result, Therefore, Consequently,	it takes me a long time to write reports,	A commu As a result, therefore, control events, and other transitions are usually followed by a comma.



Prewriting, Brainstorming Ideas.

Think of a weakness you'd like to overcome. On a separate sheet of paper, jot down ideas to brainstorm its causes, its effects on your life, and ways you might overcome it.

Difficulty expressing my thoughts shearly in writing GRISES:

- · part these of incens
- · Houghts all some at only in sulla:
- Writing. On a separate sheet of paper, write about your weakness, developing the ideas you came up with through brainstorming in Prewriting. Use the 'outline' below as a guide. Be sure to include subordinating conjunctions and transitions.

Paragraph Q: State the weakness and summarize its effects on your life.

Paragraph @: Explain the weakness and its effects with examples.

Paragraph @: Describe a way you might overcome this wealmess.

Self-Check.

- Do your paragraphs follow the outline suggested in Exercise B7
- Did you use subordinating conjunctions and transitions to signal causes and results?
- Did you use the correct punctuation?

· don't complete reports on time

· afficiant to do my job property · morning about what my boss

- will think
- ion to previouse
- tillk to wroke I trust
- · outline labor first

WRITING MODEL

- My greatest weakness is expressing my thoughts Ð closely in writing As a result, I always have a hard unw completing reports on time. This makes it difficult for me to do my job property, and I am very concerned about it. When I sit down to write, all my thoughts come at
- once, and I don't know where to begin. Consequently, 62 I write a few assistances, order from out, and mart all orde again. This happens over and over, and it is a wants of time Because of this problem, I constantly worry about what my boss will tisnk of my performance.
- I have been struggling to overcome this weakness and 63 have even epoken with some friends about it. One triend siggested that I outline my kloss first since the main problem is organizing my thoughts. My next report is due next month, and I'm going to try her suggestion.

Writing

Suggestest	20-25	Your actual	
teaching limit:	minutes	teaching time:	

Explaining Cause and Result

- + On the board, write
 - 1. Because I study very hard, I do well in school.
 - Z. I study very hord. As a result, I do wall in school.

Ask Which item focuses on the cause? Which item focuses on the result? (Item 1 focuses on the cause. Item 2 focuses on the result.) Leave the sentences on the board and return to them after students read the Remember note, to demonstrate punctuation.

- Call on a student to read the introduction. Then focus on the example sentence under Focus on Causes. Read it three times, using the different connecting words. Do the same for the example sentence under Focus on Results.
- Have a student read the Remember note. Refer to the punctuation in the sentences on the board and in the example sentences in the text.

• Extra Writing Skills Practice

A Prewriting

- Tell students they will write about a weakness they want to overcome. Have them look at the example topic—Difficulty expressing my thoughts clearly in writing—and notes. Then have them brainstorm ideas about their own weakness, following the model.
- Remind students to jot down words and phrases, not complete sentences. Brainstorming is a tool to help them generate ideas, so their notes don't have to be perfectly written. Circulate and assist as needed.

E Writing

- Ask a student to read the paragraph outline that will guide students in their writing. Then have students read the Writing Model to themselves. Tell them to note the use of connecting words, as well as how the Writing Model follows the outline.
- As students begin to write, tell them they can omit any ideas from their notes or add any details they forgot. Remind them to use appropriate connecting words, depending on whether they want to focus on causes or results. Tell students to pay attention to punctuation as well.

Self-Check

- After students complete the Self-Check, have them correct any problems with organization, connecting words, or punctuation.
- Then have students exchange paragraphs or read them to the class.

Option: [+15 minutes] To provide more writing practice, have students follow the same process to write about a strength. Write this outline on the board for students to use as a guide:

Poregraph 1: State the strength and summarize its effects on your life.

Paragraph 2: Explain the strength and its affects with examples

Paragraph 3: Explain how you can best use your strength

Remind students to use connecting words and to pay attention to punctuation. Collect students' papers and give individual feedback.

Review

🗓 🖓 Listening

Suggested	10-15	Your actual	
withing time:	minutes	tuaching time:	

- Have students listen to what a teacher tells parents about their children. After the teacher discusses each child, have students check the correct statement. Have students listen again to check their answers.
- Bring the class together and go over the answers.
- Have students skim the answers they checked. Ask Do the statements focus on strengths or weaknesses? (strengths)
- Have students listen again. Stop after the teacher discusses each child, and have students write down the weaknesses the teacher mentions about the student. Point out that for one student the teacher does not mention any weaknesses. (Liza: struggling, in French and Italian, no knack for languages; Ben: needs to pay more attention to his academic subjects. especially math and science; Stella: Her weakness is music: Sleven: He's a bit shy and is having trouble making friends and working with his classmates; Sophie: no weaknesses; Dan: He often works too quickly and doesn't pay attention to the little things; Karen: has difficulty communicating her ideas, and her written work is weak; Sam: doesn't work well with the other students, needs to develop more social skills) Go over the weaknesses as a class.

Language note: A flair is a natural talent. This word has the same meaning as knack.

AUDIOSCRIPT

For audioscript, see page A59.

Complete the sentences ...

Suggested teaching time:	t0 minubes	Tour attain
TORVING MUCH	111111111111	teaching time:

- Have students skim the transitions and subordinating conjunctions in the boxes on the right. Tell them to check the subordinating conjunctions. (even though, if, provided that, unless, because, even if, since) Remind them that subordinating conjunctions introduce dependent clauses.
- As students do the exercise, tell them to think carefully about the context of each sentence to determine the idea each sentence expresses and which word or words would best complete the sentence.
- Have pairs compare answers by taking turns reading aloud the complete sentences. Then bring the class together and answer any outstanding questions.

Use words from the box ...

5- butypested	3-10	Your actual
leaching itme	minutes	maching time

- Have students complete the exercise individually. Then have them compare answers with a partner. Have partners take turns reading aloud the paragraphs.
- Invite students to create a fifth sentence with the unused word (inherit). For example, Many people believe that intelligence is inherited, while others argue that it is influenced by a person's environment. Call on students to share their sentences.

Culture note: Wolfgang Amadeus Mozart, Austrian, 1756–1791; Marie Curie, 1867–1934. With her husband, Pierre Curie, she won the Nobel Prize in physics in 1903. She won the Nobel Prize in chemistry in 1911. She was the first woman ever to win this prize.

EXTRAS toptionali

- · Workbook: Page 86
- Complete Assessment Package
- ActiveTeach:
 - Summit TV Video Program and Activity Worksheets Printable Audioscripts "Can-Do" Self-Assessment Charts Workbook Answer Key
- MySummitLab:

Writing

Summit TV Video Program and Activity Worksheets Achievement Test 7

-	Pri	evi	ew /				-		ActiveBook:35% /mtha	
3									grammar - socabulary - listering reading - speaking - promunciatio	a i
Ő.	A				Listen to a teacher talking to parent est describes each child's talents an				. After each conversation, check the in if necessary.	
		1.	Liza	0.50	has a head for figures. has a way with words. has a knack for languages.	5,	Sophie		has an ear for music. has a way with words. has a knack for languages.	÷
		2.	Ben	002	is mechanically inclined. has a good intuitive sense, is good with his hands.	б,	Dan	1003	has an eye for detail. has a good intuitive sense. is mechanically inclined.	
í.		3.	Stella	0	has a knack for languages. has an ear for music. has a way with words.	7.	Karen	Ź	has a way with words. has an eye for detail. is good with her hands.	
		4,	Steven		has a good intuitive sense. has a way with people. has a head for figures.	8.	Sam	¥	has a head for figures. has a good intuitive sense. has a way with people.	
	8	Comp Use e	alete the ach only	sen	tences with the appropriate subord ce. (You will not use them all.)	linating c	onjuncti	313 C	or transition from each box.	

thinks that children should be provided with greater educational opportunities in order to develop their talents. Other psychologists, however, think that genius is inherited. According to them, if children are born with talent, it will reveal itself regardless of the education they receive.	even though If however consequently
According to Dr. Gardner, people have different kinds of intelligence, and there are different ways of learning suitable for each intelligence type. Therefore, you should use the learning strategies suited to your type of intelligence. For example, you should study alone provided type have intrapersonal useful each based one have been been been been been been been be	provided that unless therefore because

So far scientists haven't been able to prove that a high EQ guarantees success?vovuribeius5where nevertheless you apply for a job, you may be asked to take an EQ test even if you meet all the necessary otherwise even if qualifications. Since characteristics such as motivation and emotional control are considered important since in the workplace, more and more employers are relying on the EQ test to make hiring decisions.

C Use words from the box to complete the statements. (You will not use all of the words.)

intelligence. If, on the other hand, you have interpersonal intelligence, you should work or study in a

inherit genius determine aifted genes average

team because you relate to people well.

- Confucius, the great Chinese philospher, wasn't fully recognized and honored until after his death in 479 nc. His gamma lay in his ability to express profound athical ideas simply.
- 2. At the age of five, Wolfgang Amadeus Mozart could play the harpsichord, violin, and organ, as well as compose music. Audiences who heard him play were astonished that he was so _ gilted __.
- 3. Marie Curie, the Polish-born French chemist, was far from average in her achievements. She discovered the radioactive elements radium and polonium and won two Nobel Prizes.
- 4. The fact that the great Indian mathematician Sciruvasa Ramanujan had almost no mathematical education supports the argument that a person's are what his or her level of intelligence.



Торіс	Carteon Number(s)	Topic	Cartoon Number(s
everyday frustrations	1	generational differences	- 34
technology an modern life	2.3	relationships	1.2
human nature	Ť	other:	

Accept any choices students can support logically

UNIT

Humor

Topic Preview

Suggested	10-13	Yoor actual	
teaching times	minutes	teaching sime:	

- To introduce the topic, ask: Do you like to look at cartoons? Do you watch cartoons ar sitcoms? What kinds of things make you longh?
- Have students look at the cartoons. Then have them answer the Topic Preview questions and discuss with a partner.
- · To check comprehension, ask:
 - Why do you think the woman in curtoon T makes time to complain about how busy she is? (Possible answers: to get sympathy from other people; to seens important)
 - What statement does cartoon 2 make about communication in today's society? (Possible answer: A lot of our communicating takes place not in person but through voice mail and c-mail messages.)
 - What statement does cartoon 3 make about cell phones in today's society? (Possible answer: We no longer want to sit quietly with just our thoughts.) Cartoon 4 contains a father's reply to something his
 - Cartoon 4 contains a father's reply to something his children said. What do you think they said? (Possible answer: "Daddy, this is boring. Can we switch to another channel?")
 - What statement does cartoon 4 make about TV in today's society? (Possible answers: Children watch too much television. They confuse TV with reality.)
- · Then ask:
 - Where might you find cartoous such as these? (in newspapers or magazines)
 - Do you think cartaons are more popular with children or with adults?

How do you feel when you forget your cell phone?

Express Your Ideas

Suggested :	10	Your actual	
teaching time	- ininutes:	teathing time:	

- Have a student read the topics in the chart. To check comprehension, have students suggest an example for each topic. (Possible answers: everyday frustrations: traffic jams; technology in modern lifer computers; human nature: wanting companionship; generational differences: a grandparent not understanding the internet; relationships; breaking up)
- As pairs complete the chart, tell them that a cartoon can address more than one topic. Encourage students to explain their choices.
- Bring the class together. Go over the chart topic by topic and have students share which cartoons they assigned to each one. Ask Did anyone add a topic? What was it? Which cartoon addresses this topic? Then have volunteers share their ideas on what each cartoon says about society or culture.

Option: [+10 minutes] Have students bring to class a cartoon that they find furny. Tell students that the cartoon must be in English. Encourage them to look on the Internet or at English-language newspapers or magazines. Then have students share the cartoons with the class and explain why they find them furny. Take a poll to find out whether the rest of the class thinks each cartoon is furny.

Option: [+5-10 minutes] Find an English-language cartoon that addresses an interesting topic or that you find amusing. Photocopy it and distribute it to the class. Have students indicate what topic the cartoon addresses and whether or not they find it furny.

Sound Bites

Suggerred	30	Your actual
eactions time	minutes	 teaching time:

- Before students read and listen, on the board, write enborrensing. Ask What comes to mind when you see this word? (Possible answers: blushing, a silly mistake, stupid) Write student responses on the board. Leave them on the board for use with the Starting Point exercise.
- Have students read and listen to the conversation. Clarify vocabulary as needed.
- Ask:
 - Has a similar embarrassing situation over happened to you? Describe it.
 - How did people react?

How did you feel when the invident happened? How did you feel later?

Have students read and listen to the conversation again.

Language note: Sneak in means try to enter quietly without being noticed.

D Infer Information

Suggested	5-10	Your actual	
leaching time:	minutes	teaching time:	

- Have pairs answer the questions.
- Then bring the class together and discuss their answers.
- Then ask If you were in Nick's shoes, would you have laughed? Why? Why not?

Option: [+5 minutes] Have pairs create short conversations using the expressions You're a goal sport and I would have died. For example, A: What a miserable day. I spilled coffee on my first customer! B: Oh, my! I would have died! Ask pairs to share their conversations with the class.

Support an Opinion

Suggested teaching time.	minutes.	Vour actual teaching time:	
-----------------------------	----------	-------------------------------	--

- · Have students discuss their opinion with a partner.
- Then bring the class together and discuss the question as a class. Encourage all students to share their thoughts and opinions.

STARTING POINT

Suggested	5-10	Your actual	
teaching time:	minutes	teaching time:	
A CONTRACT OF A		Contraction and a second se	

- Have a student read the adjectives. Elicit the meanings and the connotations.
- Refer to the words on the board from Exercise C. Ask. Which of those words apply to one or more of these photos?

Pair Work

 After pairs discuss their reactions to the photographs, bring the class together and have students share their comments. Take a poll to find out which photos most students thought were furny.

Language note: Annusing means furny, humorous, entertaining. Hilarious means very furny. Silly means not serious or sensible. Childish means beletying like a child. Ridiculous means stupid or foelish. Crud means purposely unkind or mean. Disgusting means very unplanant. Point out that annusing and hilarious are positive adjectives, while the others have a negative connotation.

Option: [+10 minutes] Have pairs think of a situation that could be described by one of the adjectives. (Possible answer: A man slips on a banana peel.) Then have pairs tell the situations to the class and have students guess which adjective is appropriate. (childish) Since some situations may be described appropriately by more than one adjective, have students explain their choices.

Challenge: [+5-10 minutes] Have pairs think of additional adjectives to describe something funny. (Possible answers: humorous, comical, entertaining) Tell students they can use a dictionary or thesaurus to help them. Then bring the class together and invite pairs to write the adjectives on the board. Go over the meanings.

EXTRAS (outional)

- ·Workbook: Exercise 1
- MySummitLab: Preview

i N

Ū


٦

14

doesn't want to have to explain something. Sound Bites. Read and listen to a conversation between two colleagues at work.	D	Infer Information. With a partner, answer the following questions.
NORA: 50 how did the meeting go? NICK: Don't ask! NORA: Uh-oh. What happened? NICK: Well, first of all I was late, which was embarrassing enough. NORA: Mm-hmm. NICK: So, you know, I'm sneaking in, trying not to get noticed and when I sit down, the chair leg breaks! NORA: Right in front of everyone?! Sorry, I didn't mean to laugh. NICK: I have to admit, it was pretty funny. NORA: You're a good sport. I would have died!		 Why does Nora laugh at Nick's story? Because and moter it's throw. How do you think Nick feit at the meeting? How does Nick feel about the incident now? What does Nick nean when he says. "Don't ask!"? He doesn't want to have to explain what happened. What does Nora mean when she says. "You're a good sport"? He can deal with being taughed at without thecoming angry or upset. What does Nora mean when she says. "You're a good sport"? He can deal with being taughed at without thecoming angry or upset. What does Nora mean when she says. "You're a good sport"? He can deal with being taughed at without thecoming angry or upset. What does Nora mean when she says. "You're a good sport"? He can deal with being taughed at without thecoming angry or upset. What does Nora mean when she says. "You're a good sport"? He can deal with being taughed at without thecoming angry or upset.
Nove: source a good sport. I would have died:	1	Support an Opinion. In your opinion, can it ever be funny when someone falls down? Explain.

STARTING POINT

Pair Work. Check the photos you find funny. Explain why you think they are funny. Use one or more of the adjectives in your discussion of each photo.



Discuss the health benefits of laughter

Grammar Snapshot, Read the article and notice the verb forms in the indirect speech.

Is Laughter the Best Medicine?

N Jorman Contins's 1979 work Ananony of an Ilbour recounts fits recovery from a painful illness that doctors told from he would never survive. Coasins undertook an original program of soft-healing, based on, among other things, Gogbter. The following explains how Country developed his theory and how languter icromed his path.

languagedownload.ir

GOAL

Country and that ten years earlier he had read Hans Selye's classic book The Stress of Lyle. According to Selye, negative emotions have negative effects on body clientistry. In addition, severe and life threatening illnesses can be caused by emotional tension such as frustration or tuppressed rage. Selves theory later caused Continue to advise his doctrins never to tell their patients that they couldn't survive an illness because it might have a negative effect on the patients' chances of survival.

As he continued thinking about what Selve had said. Couring thought, "If negative emotions produce negative chemical changes in the body, would up positive emotions produce ponitive chemical changest" Couring theorized that positive factors—each as love, hope, faith, longhere, confidence, and the will to love—had to have therapeutic value.

Couries and that it was easy enough to have hope, love, and faith, but that laughter was more difficult to achieve. He wrote that oothing was less hinny than being that on your back with every bone and joint in your body aching. Decause two things he could do while lying in bed were watching TV and listening to tokes. Geosius began hit self-healing program by watching timuy movies and having people tell him jokes.

Almost immediately, Cuantis reported that the "treatment" had begun to work. He discovered that ten immutes of genuine laughter had an inesthetic effect and would give him at least two bours of pain-free sleep. Ho book describes more profound effects of faughter on his condition, leading ultimately to his recovery.

> Based on information from Anotomy of an illness, 1979

Critical Thinking. Do you think it's possible Cousins was cured by laughter? Can you think of any other explanation for his recovery? In what ways can our emotions affect our health?

EX Corpus Notes: A common learner error is placing quotation marks around indiract speech. For example, He said that "something must be done for women."

Grammar. Indirect speech: changes to preserve meaning

Notice how verbs change from direct to indirect speech.

Paporting admitted edvised believed clamed continued fource	Vorbs Insisted Hpochid taid thought hold wrote	NOTE: In indirect speech, don't use a comma after the reporting weth
---	--	---

firect speech	indirect speech
Selve wrote, "Regalive emotions are dategorous and they cause illness."	Selyn wrote think negative emotions were dangerood and (that) they caused illocate
Doctors said, "The studies didn't prove anything,"	Dectors said (that) the studies hadn't proved anything.
Cousins wrote, "They are telling patients they will die."	Cousins wrote (that) they were telling patients they would die.
They claimed, "We were telling the truth."	They clamed (that) they had been tailing the truth.
Many doctors admitted, "We've learned a lot from his book."	Many doctors admitted (Itraf) they had learned a lot from his book.
She tald nim, "I'll check to see how you've feeling later."	She told how (that) she would check to see how he was feeling later.
He told up. "I can't understand that calibon."	He told us (that) he couldn't understand that cartoon.
He said, "I might not need a doctor, but I may need a move."	He said (that) he might not need a doctor but he might need a movie.
She told him, "You have to see this shoon, and you must rest."	She told hun (that) no had to see that silcom and he had to rest
Serve said, "Never tell patients about that."	Seign said never to tell patients about that

BE CAREFULI Do not make changes to present and past unreal conditional sentences or to the modals should, could, might, and ought to when converting direct to indirect speech.

ESSON PLAN

Critical Thinking

Suggisted	5	Your actual
feacting time	minutes	teaching time:
Contraction of the second second		and a state of the

Grammar Snapshot

anguagedownload.ir

Suggested	10	Your actual	
Lendving time:	HOHIMES.	teaching times	

- Have a student read the title of the lesson. Ask What do you think are some health benefits of laughter? (Possible answers: lower stress; less anger)
- On the board, write the saying Loughter is the best medicine. Ask:
 - What do you think this saying means? (Possible answer: Laughing can make you feel better.) Do you agree or disagree with this saying? Explain.
- Have students read and listen to the article. Clarify vocabulary as needed.
- · To check comprehension, ask:
 - What is the book Anatomy of an Illness about? (Norman Cousins's recovery from a painful illness that doctors told him he would never survive)
 - What inspired Cousins to develop his theory of laughter? (He read Hans Solye's book The Stress of Life.)
 - What does Selve discuss in the book? (Selve says that negative emotions have negative effects on body chemistry. He also says that life-threatening illnesses can be caused by emotional tension.)
 - What was Countrie's theory? (Just as negative emotions produce negative chemical changes, positive emotions must produce positive chemical changes.)
 - What are examples of positive factors that can have therapeutic value? (love, bopc, faith, laughter, confidence, the will to live)
 - Which factor is the most difficult to achieve? (laughter) Why? (There is nothing funny about a serious illness.)
 - How did Cousins begin his self-heating program? (He watched furny movies and had people tell him jokes.)
 - What were the results of Coasins's self-healing program? (The treatment began to work—ten minutes of genuine laughter had an anesthetic effect and resulted in two hours of pain-free sleep.)
- Have students read and listen to the article again, noticing the verb forms in Indirect speech.

Language note: In the book title Anatomy of an Illness, anatomy means analysis or thorough examination. Therapeutic means healing, Aching means hurting. Genuine means authentic, real.

Option: [+10 minutes] Have students look up Coustns's book Anatomy of an Illness online and try to find a review of it. Then have them look for other books on laughter and medicine. Have students share their findings with the class.

- Discuss the questions as a class.
- Then ask Do you think you could laugh if you had a lifethreatening filness? Why? Why not? Invite students to share stories about people they know or have read about who have used laughter therapy to fight an illness.

Grammar

Suggested (TO-15 minutes	Your actual teaching time:
-------------	------------------	-------------------------------

- On the board, write 1. The doctor said. "There is no cure for your illness." Ask is this indirect or direct speech? (direct speech) How do you know? (There are quotation marks around the doctor's statement.) Have students charge the sentence to inflirect speech, and write this second sentence on the board. (2. The doctor said there was no cure for my illness.) Ask How is the second sentence different? (There are no quotation marks; is changes to two; and your changes to my.)
- Call on students to read the ten pairs of example sentences in the chart—first the sentence in direct speech and then in indirect speech. After each student reads, have him or her point out how the verbs change from direct to indirect speech. After a student reads the last pair, ask How does a verb in the imperative change from direct speech to indirect speech? (To is added in front of the base form.) In the example with might, point out that there is no change from direct to indirect speech. Then read the Be Carefull note at the bottom of the chart.
- Have a student read the information in the Note at the top right of the chart. Have students scan the sentences in the indirect speech column and note that there are no commas after the reporting verbs. Then elicit additional sentences using the reporting verbs in the box. (Possible answer: The doctor insisted [that] he had never seen a recovery like Cousins's.) Write these sentences on the board and then have students change them to direct speech. (The doctor insisted, "Thave never seen a recovery like Cousins's.")

Option: [+15 minutes] To offer more practice with direct and indirect speech, have pairs look at the examples of indirect speech in Exercise A and change each sentence to direct speech. (Doctors told me, "You'll never survive." Cousins said, "Ten years ago I read Hans Selye's classic book . . . " Cousins later advised his doctors, "Never tell your patients that they can't survive an illness . . . " Cousins theorized, "Positive factors—such as love . . . and the will to live—have to have therapeutic value." Cousins said, "It is easy enough to have hope . . . , but laughter is more difficult to achieve." He wrote, "Nothing is less funny than being flat on your back . . . " Cousins imported, "The 'treatment' has begun to work.")

Grammar (continued)

Expressions of time and place ...

- . Call on a student to read the bold rule. Focus on the example sentences to demonstrate how expressions of time and place change.
- · Point out that changes in expressions of time depend on when the reporter is reporting the statement. A change is made only if the time of the original statement is distant from the reporting of it. Write the following examples on the board:
 - I'll call the doctor tomorrow -> She sold she'd call the doctor tomorrow.
 - . She said she'd call the doctor the next day I on Wednesday.
- Next, explain that changes in expressions of place depend on where the reporter is when reporting the statement. A change is made only if the reporter is in a different place from where the original speaker was.
 - I put the book here He sold he'd put the book here. - He said he'd put the book

there I on that desk

 Mention that changes in demonstrative adjectives also depend on the reporter's point of view and what the reporter wishes to express

I've read this book twice -> She said she'd read this book fwice.

> -+ She said she'd rood that / Cossing's book twice.

- Inductive Grammar Charts

Ð Grammar Practice

Suggested	5 -10 minutes	Your actual tracking time:	1
teaching time:	minahiti	hadring time:	

- · Before students do the exercise orally, have thirm skim the sentences. Ask:
 - Which sentence includes a verb in the past unreal conditional? (sentence 4)
 - What will happen to this verb when you change the sentence to indirect speech? (Nothing, Verbs in the past unreal conditional do not change in indirect speech.)
- Remind students to make appropriate shifts in verb forms, pronouns, and expressions of time and place.
- Bring the class together and go over the answers.

Answers for Exercise D

- 1. Pain researchers reported (Itial) laughter might help some cations.
- 2. They said (that) their new shidy would begin here / there next weak / the following week.
- 3. Cousins's doctor said (that) they had blied everything possible to cure his liness.
- 4. He insisted (that) if he had known how effective humor could be, he would have recommended it to all his patients.
- 5. Cousins thought (that) he had been cured.
- 6. The doctor advised his collanguas to try to make their patients Saugh.

Option: [+3 minutes] To provide more practice with changing direct to indirect speech, have students write the answers to Exercise D. Remind them not to include commas in indirect speech. Have pairs exchange and correct the exercise.

Grammar Practice

Suggested	5-10	Yoor actual
teaching time:	emimates	waching time

- Before students rewrite the sentences, remind them to change expressions of time and place as well as to make appropriate shifts in pronouns and verb forms. Tell them also to think about punctuation.
- . Co over the answers as a class. Have volunteers write the sentences on the board. Remind students that the past perfect in indirect speech can change to either the simple past tense or the present perfect in direct. speech. Point out that sentence 2, however, must be in the simple past tense in direct speech. This is because yesterilay establishes that the action was completed at a definite point in the past.

Answers for Exercise E

- 1. They chimed. "We warn / have been misled by that / this book.
- 2. She told me, "I took that / this book out of the library yesterday / the day before."
- 3. Cousins said, "Con't lose hope when a doctor says survival is impossible.
- 4. I said, "If I nam't read it in Cousins's book, I never would have bolleved that laughter could cure liness." 5. The nurses told me, "We weren't surprised by Cousins's book."

NOW YOU CAN

Saggested	10	FOUR ACTUM
Inaching time:	andmüllers	teaching time

Use the Grammar

+ Instruct pairs to choose the most important information from the article to include in their summaries. Circulate as students work and check for correct use of indirect speech.

Discussion

 Bring the class together and discuss the questions. Take a poll to determine how many students believe that laughter can be good medicine.

Project: Tell groups to imagine that they run a center for laughter therapy at the local hospital. Have groups brainsform activities for the patients. Tell them to look on the Internet for ideas. Then have groups create a week's schedule for the center, describing what sessions, workshops, or services are offered.

EXTRAS roppondit

- · Grammar Booster
- Workbook: Exercises 2-5
- MySummitLab: Lesson 1

→ the next day → the day before	next moeth -	 the weak before the following month there 	
		(that) Judy had been there of to be late the next day.	the day before.
			ST.
actice. With a partne of the following in indi for answers.) searchers reported, "I ip some patients."	rect speech.	The second	
iid, "Our new study v xt week."	vill begin	Va as	
s's doctor said, "We'v ing possible to cure h		Sela -	
sted, "If I had known e humor could be, I w sended it to all my pa	ould have		
thought, "I've been	cured."		A SON
tor advised his collex make your patients h	10. 1 - 1 - 1	8	
actice On a constate	sheet of paper.	write what the people	actually said, using direct speech
	ce. On a separate		ce. On a separate sheet of paper, write what the prople

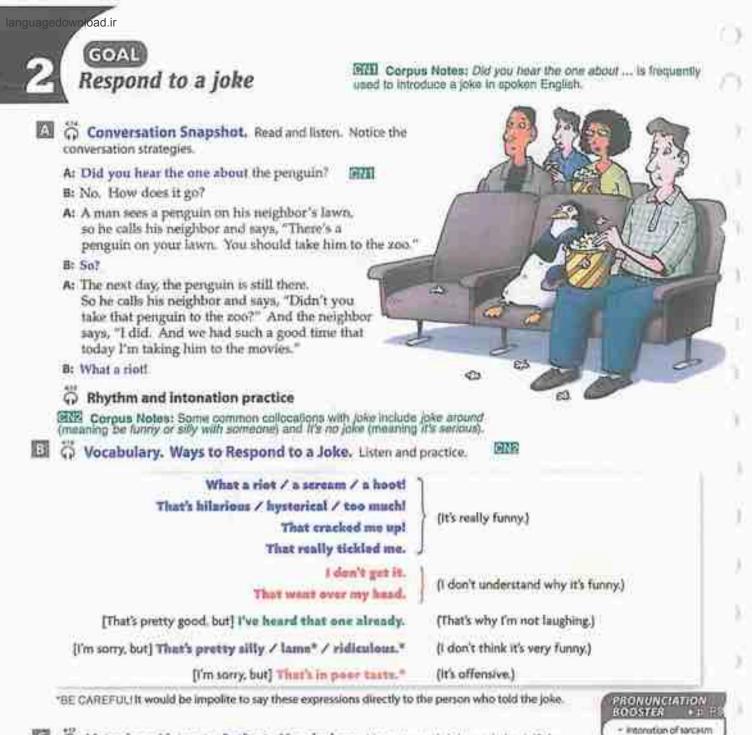
- 4. I said that if I hadn't read it in Cousins's book, I never would have believed that laughter could cure illness.
- 5. The nurses told mu that they hadn't been surprised by Cousins's book.

NOW YOU GAN Discuss the health benefits of laughter

Use the Grammar. With a partner, write a short summary of Cousins's ideas, as expressed in the article on page 88. Use indirect speech.

Cousins	suid that	dan			
			_	_	

Discussion. Do you believe laughter can be good medicine? How could you apply Cousins's ideas to help heal a sick friend or family member? If you wanted to try laughter therapy, how might you do that?



Listening. Listen to Activate Vocabulary. Listen to each joke and check if the listener liked it or not. Then listen again and write your own response to each joke using the Vocabulary.

	Yes:	No	Your personal response to the joke
oke 1			
ok# 2			
oke 3			
oke 4			
oke:5		10	
oke 6		in l	

O Vocabulary

Suggested	5-10	Your actual
teaching time	millutes	teaching sime

🖾 🖓 Conversation Snapshot

anguagedownload.ir

Juggested	. 5-10	Your actual
teaching time:	minuter	teaching time:

- These conversation strategies are implicit in the model: • Use Did you hear the one about? to signal that a joke will follow.
- Say So? to encourage someone to continue a funny story.
- Use expressions such as What a rist and That's hilarious to praise a joke.
- Focus on the first two lines. Make sure students understand that the own refers to the joke and that How does it go? is another way of asking What's the jule?
- To check comprehension, have students close their books and retell the joke to a partner.
- Call students' attention to the conversation strategies highlighted in the model.

Culture note: In English, jokes are almost always told in the present tonne, as here, and most jokes are told about "a man" or "this guy." Jokes often begin "Did you hear the one" because no one wants to tell a joke someone has already heard.

Rhythm and intonation practice

Suggested		Tour actual	-
teaching time.	minutes	teaching time:	

- Have students repeat chorally. Make sure they: sure rising intonation for 50?
 - use emphatic stress for riot in What a rul!

- After students listen and practice, bring the class together and ask:
 - Which repromes do you use when you think a joke is fromy? (the first four on the list)
 - Which responses do you use token you don't understand a joke? (I don't get it. That went over my head.) What do you say when you dan't think a joke is framy? (I'm sorry, but that's pretty silly / lame / ridiculous.)
 - What would you say if you were effended by a joke? (I'm sorry, but that's in poor taste.)
- Call on a student to read the Be carefull note below the lists of responses and meanings.

Culture note: As noted in the Be carefull note, it can be considered impolite to tell someone directly that you thought a joke was ridiculous. Such a comment may be acceptable when talking to a good friend who wouldn't be offended. However, you would not make such a comment to a person of authority such as a boss or a professor. On the contrary, you would probably laugh at any joke this person told, even if you didn't think it was furny.

🔄 🖓 Listening

Suggetter 10 Your accust teaching time: minutes teaching time:

- Have students listen to all six jokes and check whether the listener liked each joke.
- Then have students listen again and write their own response. If necessary, stop after each joke to give students time to write their responses. Refer students to the Vocabulary in Exercise B for ways to respond to a joke. If necessary, allow students to listen again.
- After pairs compare answers and responses, bring the class together. Have students explain how they knew whether the listeners liked or didn't like the jokes.

Culture note: "Knock-knock" jokes are a popular form of juvenile humor in English. The jokes are based on pure and on plays on English words. For example, the knock-knock joke in Exercise C uses the word ownge to mean aren't yea.

AUDIOSCRIPT

For audioscript, see page AS10.

Discussion

Suggested	÷	Your actual
traching time:	minutes	Traching titte:

- Discuss the questions as a class. Encourage all students to share their thoughts and opinions.
- Then ask Know my good jokes? Call on a couple of students to tell their jokes.

I O Vocabulary

Suggested	- 5	Visor actual	
Suggested twiching time:	minutus	teaching time	

- · Have students skim the types of verbal humor.
- Then have students listen and practice. Point out that the example of a pun is also a riddle, since it is a clever question with a funny answer. The pun is what makes the answer funny.
- Call on a student to read the different joke types in the box on the right. Ask:
 - Which jake types are popular in this culture? Which are often considered offensive?
- Have students listen and practice again.

• Vocabulary-Building Strategies

🖬 🖓 Listening

Suggested		Withir petrup!
warhing time:	minutes	-teaching time

- After pairs have classified each example of verbal humor, bring the class together and go over the classifications. Then ask *In number 4, what words does the pun depend on?* (sense and norse, which have a similar sound) If necessary, explain in number 1 that the ocean is already wet.
- Point out the typical rhyme scheme in the litnerick (number 3): AABBA. In other words, the first, second, and fifth lines rhyme, and the third and fourth lines rhyme. Explain that the first line of a litnerick often includes a place name, as here, or the name of a person.
- · Have students read and listen again.

Option: [+10 minutes] If students are interested, suggest that they use the internet to find examples of limericks by Edward Loar (1812-1888), a British artist and writer known for his norsense poetry and limericks. Ask students to share the limericks with the class.

NOW YOU CAN

Supposted	5-10	.Veur actual
teaching time:	minutes	Imaching time:

Use the Conversation Strategies

- To prepare, have students write down the joke they are going to tell their partner.
- Refer students to the Conversation Snapshot on page 90 to review telling and responding to a joke. Tell them to review as well the ways to respond to a joke in the Vocabulary on page 90.
- Model a conversation about telling a joke with a more confident student. Play the role of Student A and ask Did you have the one about ...? It is not necessary to have a complete conversation but only to get the activity going.
- Reinforce the use of the conversation strategies; for example, make sure students respond to the jokes with appropriate enthusiasm or lack of enthusiasm.

L.

 After pairs tell each other a joke, ask volunteers to present their conversations to the class. After each presentation, ask Hane you heard this joke before?

((ActionTODCI)) • Conversation Prompts

Challenge: [+10 minutes] Have pairs choose one of the types of verbal humor and make up their own example. Then have them present their example to the class.

EXTRAS (optional)

- Pronunciation Booster
- Workbook: Exercises 6–8
- MySummitLab: Lesson 2

Discussion.

- 1. In your opinion, what makes a joke funny? offensive? lame?
- 2. Do you enjoy telling jokes? Why or why not? What kind of person is good at telling jokes?

E 👸 Vocabulary. Types of Verbal Humor. Listen and practice.

a joke	a furny story that ends with a "princh line" that makes one brugh	a dirty joke a loke about sex (often offensive) a clean joke a joke that an't about sex an ethnic joke a joke about people of a certain
a riddle	a clever question with a funny answer	ethnic backpround (often offensive)
an anecdote	a furniy, true story, often told to illustrate an idea	 political joke is joke about a political candidate, party, spinion, or government.
a limerick	a light, humorous five-line poem	Address of the Second second
a blooper	a clarroy verhal mistake, especially one made in p Example: "Go and shake a tower," instead of "Go	
a pun	a humorous use of a word or phrase that has two sound but different meanings Example: "What's black and white and red all ov A newspaper." (The pun is on "nead" and "red," y	er?

Listening. Listen to Activate Vocabulary. Read and listen to the following examples of verbal humor. Classify each, according to the type of humor.

what never gets any wetter, no matter how hard it rains? A customer eating at Crewe Found a very large bug in his stew. Said the waiter, "Don't shout And wave it about, Or the rest will be wanting one too."

A man goes to a psychiatrist and says. "Doctor, I'm worried about my brother. He thinks he's a chicken." "That IS serious." says the doctor. "Why don't you put

him in a mental hospital?" So the man says, "I would, but I need the engs." Imericks are verse.

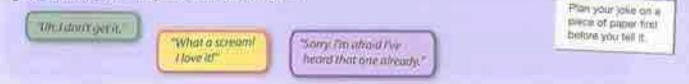
Puns are bad, but

to meet you!"

joke pun fimeričk riddla blooper

NOW YOU CAN) Respond to a joke

Use the Conversation Strategies. Tell a favorite joke or retell the penguin joke on page 90 in your own words. Use the Conversation Snapshot and the Vocabulary on page 90 as a guide. Start like this: "Did you hear the one about ...?"



GOAL

Explain why something is funny

Reading Warm-up. Who are your favorite comedians and actors? Why do they make you laugh?

 Reading. Read the article about why people laugh. Can you think of any other explanations for why people laugh?
 On your ActiveBook disc: Reading Glossery and

What makes us

We all know that some things make us laugh, but it is hard to say why we laugh. There are three theories that explain what makes different situations and jokes formy.

The Superiority Theory

The Superiority Theory states that we laugh at people who are at a disadvantage or suffer a small misfortune. This occurs, for instance, when a person gets a ple thrown in his or ber face. We laugh, too, at mistakes people make. Mispronouncing a word or exchanging the first sounds of two words—for example, saying "I'll sew you to your sheet" astead of "I'll show you to your seat"—will often bring about laughter. According to this theory, the reason why we laugh at the misfortunes or mistakes of others is that they make us feel superior.

The Incongruity Theory

The Incongrulty Theory suggests that humor arises from unexpected, inappropriate, or illogical situations. For example, the child who places a toy cal in a basket and heads off to the vet may make us laugh. According to this theory, a joke becomes funny when we expect one thing to happen, but something else does. When someone starts telling a joke, our mind is already anticipating how it will end. When the joke goes in an unexpected direction, we experience two sets of incompatible thoughts and emotions---the ones we had as we were listening and the ones that the punch line revealed at the end. This incongruity makes us laugh.

Extra Reading Comprehension Questions

The Relief Theory

According to the Relief Theory, humor is the feeling of relief that comes from the removal of restraint. When tension is high, we need a release, and laughter is the way of cleansing our system of the built-up tension. For example, people often laugh after a scary experience such as a roller-coaster ride or a rough airplane landing. This theory explains why humor can help people cope with stressful situations.

Regardless of the theory, in order to be able to appreciate a situation or joke as funny, some detachment is always necessary; that is, we have to feel uninvolved with the situation. For example, we can often laugh at our own past mistakes because, with the passage of time, we have become detached. Conversely, if the joke or situation is too familiar or realistic, it may evoke feelings of sadness and concern instead of ones of cheerfulness. To understand a joke—to "get it"—we might also need some knowledge of cultural, economic, political, and social issues, without which some jokes are impossible to understand. Although humor is universal, there is no universal joke.

Information sources: yowe.howstuffworks.com and http://library.thinkguest.org

Classify. Check the theory you think best explains why some people laugh in response to each of the following situations and explain your answers. (You may choose more than one.) On a separate sheet of paper, give examples of some other situations that make people laugh and use the three theories to explain why.

People often laugh when they	The Superiority Theory	the Incongruity Theory	The Reliet Theory
discover the strange noise they beard downstains was only the cat.	\bigcirc	\bigcirc	\bigcirc
see someone slip and fall down.	\bigcirc	\bigcirc	\bigcirc
see someone wearing inappropriate clothes to an event	\bigcirc		\bigcirc
arrive at a party where someone is wearing the same outfit.	\bigcirc	\bigcirc	\bigcirc
see a little girl wearing her mother's high heets.	0		\bigcirc
see someone make an embarrassing social mistake	\bigcirc	0	\bigcirc

Accept any reasonable answers students dan support

G



Reading Warm-up

Suggested	- 5	What actual	
teaching tittle	minutes	leaching time:	

 Discuss the Warm-up questions as a class. On the board, write the names of comedians and actors that students mention. Ask other students Do you think they're funny, too? Why? Why not?

0 Reading

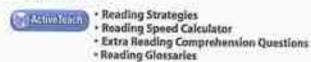
Suggested	10-15	Your actual	
eaching time:	tribrights .	Insidhing time: 1	

- Have students keep their books closed. Write the title of the article on the board: What makes as lough? Write students' speculations on the board and leave them to refer to later.
- Have students read and listen to the article. Then ask Did the article cover any of the speculations on the board?
- To check comprehension, ask:
 - What is the Superiority Theory? (We laugh at people who are at a disadvantage or who suffer a small misfortune.)
 - According to the Superiority Theory, why do we laugh at these people? (It makes us feel superior to them.) What is the Incongraity Theory? (Humor arises from
 - unexpected, inappropriate, or illogical situations.) What is the Relief Theory? (Humor is the feeling of relief that comes from the removal of restraint.)
 - According to the Relief Theory, what does humor help people do? (cope with stressful situations)
 - What is necessary to appreciate a altuation or joke as fromy? (some detachment)
 - What else may be necessary to understand a joke? (knowledge of cultural, economic, political, and social issues)

- Have students volunteer other explanations for why people laugh.
- . Then have students read and listen again.

Option: [+10 minutes] Ask students to recall the last time they laughed very hard. On the board, write Whar mode you lough? Which theory would this utgotion fit under? Give students a few minutes to think about the questions and then have them share their situations and theories with the class.

Challenge: [+15 minutes] Have students think about the three theories and then determine in which situations they laugh the most. Have atudents write a paragraph explaining which theory best explains what makes them laugh. If a combination of the theories or a different theory offers the best explanation, have students write about that. Have students read their paragraphs to the class.



Classify

Suggested	10-15	Your actual
tracting lime:	minutes	teaching tittle:

- Have students do the exercise individually. Then have them discuss their answers with a partner.
- Bring the class together and have pairs share their examples of other situations that make people laugh. Flave students use one or more of the three theories to explain why.

Option: [+5 minutes] Ask individual students Which situations in the chart have happened to you? Did you find them funny? Why? Why not?

🚺 😡 Listening

manning			
Suggested	5-10	Your actual	
teaching time:	minutes	traching timm	

- Have students read and listen to the jokes. Ask group members to share their reactions.
- Refer students to the article on page 92 to review the theories about what makes jokes funny. Then have groups discuss which theory best explains the humor of each joke.

Option: [+5-10 minutes] Have students choose one of the jokes on this page and tell it to the class or to a group. Have the other students use the Vocabulary on page 90 to respond.

NOW YOU CAN

Suggested	35	Hour actual	
Inaching films	ALC: NO. OF ALC: N	teaching time	

Class Survey

- On the board, copy the chart below. Poll the class and fill in the blanks, or have students complete their own charts individually. Print out and distribute charts from ActiveInder.
- Invite students to draw conclusions based on the poll. For example, Most people thought that Joke I must the funniest. This shares that most people appreciate the numor in unexpected and illogical situations.

Funniest joke	Most popular Joke (men)	Most popular Joke (women)
loke number	Joke number	Joke number

Anhyuteaca

Graphic Organizers
 Oiscourse Strategles

D Presentation

- After each student tells about a funny experience, ask the class Do you agree that the situation was funny? Explain.
- Then ask Who has had a similar experience? Did you think it was faming? Why or why not?

EXTRAS (optional)

- •Workbook: Exercises 9-10
- + MySummitLab: Lesson 3

Listening. Apply Ideas. Read and listen to each joke. With a partner, discuss what you think of each one. Decide which theory from the reading best explains the intended humor of each joke and why. Accept any theory students can support.

The Superiority or Incongruity Theory

Joke 1

"How much do you charge" a woman axis a lawyer. "I get \$50 for three questions," the lawyer answers. "That's swhilly steep, isn't it?" says the woman. "Yos, it is," repline the lawyer. "Now what's your final question?"



The Superiority Theory

Joke 2

A couple of dog owners are argning about whose dog is smarter.

"My dog is so smart," says the first owner, " that swery morning he waits for the paperboy to come around. He tips the kid and then brings the newspaper to me, along with my morning coffee."

"I know," says the second owner, "How do you know?"

My dog told me."



The Incongruity Theory

Joke 3

A man is hitting golf balls at a driving range with his nine-yearold son. Each time be hits the ball, his son choers him on. "Great shot, Dad!" "Perfect!" "Way to go!"

A woman bitting balls next to them watches as each of the man's shots files farther and farther away.

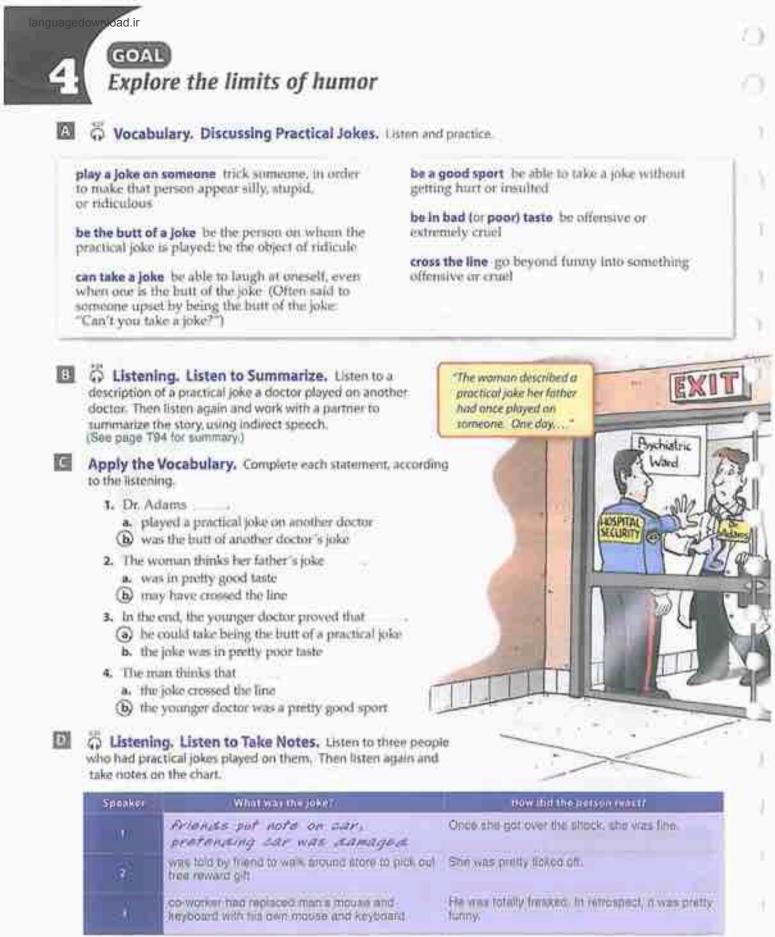
After a few minutes, the woman walks over and asks, "Do you think I could horrow your son for a few minutes?"



NOW YOU CAN Explain why something is funny

Class Survey. Poll the class. Which joke in Exercise D do most students think is the funniest? Which was the most popular among the men? Which among the women? What conclusions can you draw based on the poll?

Presentation. Take turns telling the class about something furiny that happened to you or someone you know. Discuss why you think the experience was furiny.



Support an Opinion.

Vocabulary

anguagedownload.ir

Suggested		Your ectual
teaching time:	.ttohoutes	teaching time:

 Ask What is a practical joke? Give an example. If no one knows, explain that a practical joke is a trick you play on someone that usually causes embarrossment or discomfort to the person. An example of a practical joke is putting sugar in someone's saltshaker so that the person sprinkles sugar on his or her food, thinking it is salt.

Language note: Point out that when you play a joke on someone, the joke is an action, but when you tell a joke, the joke has a verbal meaning. To say that a joke is in bad taste is both a way to respond to the joke (see the Vocabulary on page 90) and a way to describe it.

• Vocabulary Building Strategies

G Listening

Suggested	10	Wour actual	
Heaching ditres	minutes	teaching time:	

- Have students listen to the description of a practical joke. You may want to call students' attention to the fact that the woman describing the practical joke shifts from the simple past to the simple present tense in the middle of the joke. Speakers of English often shift naturally to the present tense when narrating a story, especially a funny or dramatic one.
- While students are working on their summary, circulate and note any errors in indirect speech. Then call the class together and go over common errors.

Summary for Exercise E

Dr. Adams asked another doctor to let him visit the psychiatric ward. Before Dr. Adams got there, the doctor told the guard al the ward that he was going to admit a patient who thought he was a doctor. After Dr. Adams examined the patients, he asked the guard to let him out, but the guard refused. Finally the doctor name back and straightened everything out.

AUDIOSCRIPT

For audioscript, see page AS10.

Apply the Vocabulary

Suggested	5-10	Tour actual
neiching times	minutes	teaching time: -

- Flave students complete the exercise individually.
- Bring the class together to go over the answers. Focus
 on item 2. If necessary, play the beginning of the
 description again so that students can follow exactly

- what the woman said: "My dad was famous for playing jokes on people. Lisually they were in pretty good taste, but this one may have crossed the line."
- In item 3, focus on answer a. Refer to the Vocabulary and point out that two of the expressions—be the butt of a joke and can take a joke—are combined here.



D Q Listening

Suggested -	5-10	Your actual	
likaching timm	minutes -	twactsing time:	

- On the board, write Did the joke cross the line? Tell students they will apply this question to each of the three practical jokes they will hear about. Have students look at the chart.
- To become familiar with the three situations, have students first listen to the three speakers without taking notes. Clarify vocabulary as needed.
- Then have students listen again and take notes on the chart.

Language note: Students should be able to complete the exercise without understanding every word. You may want to share the following definitions if students ask about specific expressions. To get even with someone is to do something equally unpleasant or harmful to the person who did it to you first. To shear someone the mass is to explain to someone how things are done, as in an office. It dramed on me means it became clare to me. Ticked off means annoyed. Fronk is an informal term meaning staldenty become angry or upset. Langh one's head off is an idiom meaning langh multy hard. Jerk is an informal term for a stupid, rule, or annoying person.

Option: [+5 minutes] Ask students to share practical jokes they have played or that someone has played on them.

Support an Opinion

Soggested Maching time:	minutes	Yoor actual Husching time:	
----------------------------	---------	-------------------------------	--

- Have students listen to the audio in Exercise D again. Stop after each speaker and have students comment on whether or not they thought the joke crossed the line.
- After students have discussed the three jokes, have them share how they would have reacted if they had been the butt of the joke.

AUDIOSCIIIPT

For audioscript, see page AS10.

NOW YOU	CAN		
Supposted	13+.20	Your actual	
teaching time:	minutes	traching time:	

S Frame Your Ideas

- · Have pairs read the practical jokes to each other. Then have students rate them individually and compare ratings with a partier.
- · Bring the class together and have students share their responses. Then ask:
 - Has anyone cost played one of these jokes on you?
 - Describe the experience. Have you ever played one of these jokes on someon? Describe the experience.
 - Would you play any of these jokes on someone? Why? Why not?

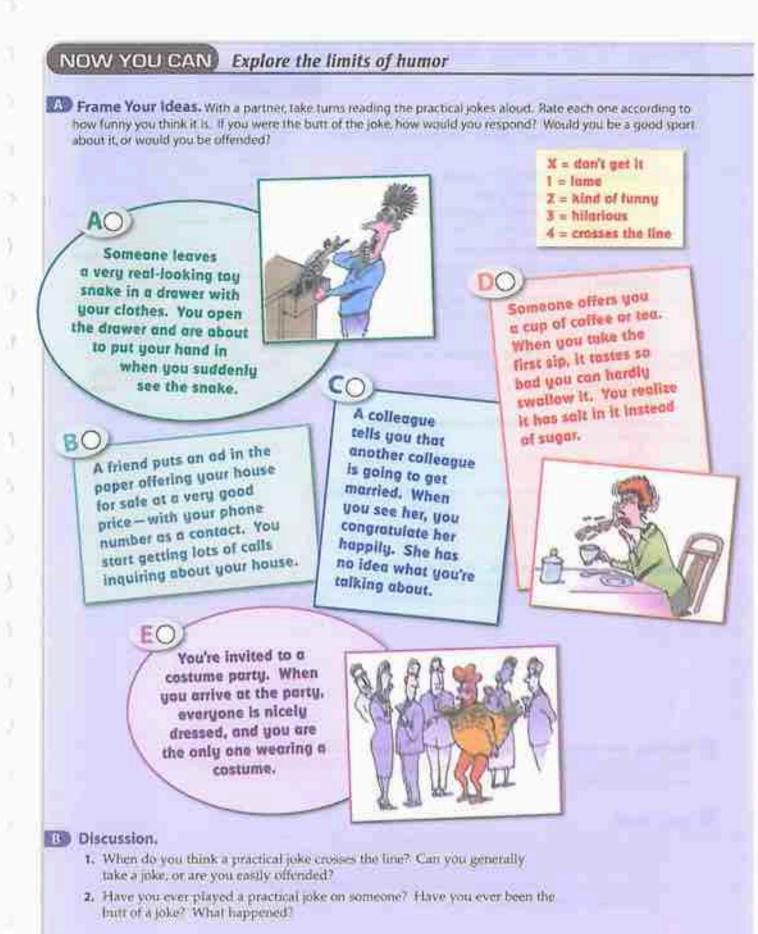
Option: [+10-15 minutes] On a separate sheet of paper, have students write down a practical joke that they have played on someone or that someone has. played on them. Have students exchange jokes with a partner and rate how funny they think the joke is, using the ratings in Exercise A. Then bring the class together and have students read their partner's joke and tell how they rated it. Invite other students to comment on the joke as well.

Discussion

- After students discuss the questions in groups, bring. the class together and have students share answers.
- Then ask How far do you think a joke should go?

EXTRAS (optional)

- ·Workbool: Exercises 11-13
- MySummitLab: Lesson 4



95

Writing: Write a story that includes dialogue

Punctuation of Dialogue

When writing a story that includes dialogue, you can use a combination of direct and indirect speech. Review the punctuation rules for writing direct speech.

When the reporting verb comes before a quotation,

- · put a comma after the reporting verb.
- put the end punctuation inside the quotation marks. Mr. King said, "Please turn off the lights,"

When the reporting verb comes after a quotation,

- put a comma, question mark, or an exclamation point at the end of the quoted sentence, inside the quotation marks.
- put the speaker's name before or after the reporting verb.
 "Please turn off the lights," Mr. King said.

"Did anyone turn off the lights?" asked Mr. King.

When the reporting verb comes within a quotation, put quotation marks around each part of the quotation.

> "Mark and Jan," Mr. King said, "please turn off the lights,"

If the reporting verb comes between complete sentences, put a period after the reporting verb.

"Mark and Jan, please turn off the lights." Mr. King said, "I'm going to show the video."

WRITING MODEL

About a year ago, my grandmother was walking down the street, stopping from time to time to look in shop windows. At one store, she stopped to admire a dress in the window. Just as she turned to enter the store, a businesseum walking very fast and, not looking where he was going, bumped into her, knocking her down.

"Oh, I'm so sorry!" said the man. "Are you OK?"

My grandmother was too stunned to reply. But then after a moment she said she was fine.

"Look!" she heard someone say from across the street. "An old woman just fell down!"

She quickly sat up and looked around with great concern and said, "Where?"

1

When she told us this story, we all laughed.

NOTE: When writing indirect speech, don't use a comma after the reporting verb. NOT Mr. King saidy not to turn off the lights.

Prewriting. Ordering Events. Think about an anecdote—a funny story—you can tell. It can be something you've experienced, or it can be something you've heard about, read, or seen in a movie or on television. Write a summary of the events in the order in which they happened.

1.				
2.				
3.				
4.				

Writing. On a separate sheet of paper, write the story, telling what happened and what people said, using a combination of direct and indirect speech. Each time you use the direct speech of a new speaker, begin a new paragraph.

Self-Check.

- Did you use both direct and indirect speech in your story?
- Did you punctuate direct and indirect speech correctly?
- Did you make appropriate shifts in tense, pronouni, and expressions of time and place in indirect speech when needed?

Writing

Suggested	20-25	Your actual
innit printant	stomutate .	Reaching time:

Punctuation of Dialogue

- To review direct and indirect speech, have students read the Writing Model individually. Tell them to notice the punctuation in sentences that include dialogue. Point out that a change in speaker may be indicated by starting a new paragraph, as in the Writing Model. However, this is not required. Quotations of different speakers may be run into a single paragraph.
- * Then call on a student to read the introduction. Have volunteers read the four punctuation rules and example sentences and the note. Point out that when the reporting verb comes after a quotation, there is a comma at the end of the quoted speech, even though the original statement ended with a period. (original statement: Please turn off the lights, quoted speech: "Please turn off the lights," Mr. King said.)
- Stop after each example sentence and ask students to write additional examples on the board.



Active Total + Extra Writing Skills Practice

A Prewriting

- · Have students think about a furmy story they would like to write about. Circulate and assist as needed. If students can't think of anything to write about, work with them individually, prompting them with questions that can help get ideas flowing.
- Then have students write the events in the order in which they happened. If students need more room, tell them to use a separate sheet of paper. Explain that the notes don't need to be perfectly written. The goal is to generate ideas.

B Writing

- · As students prepare to write, refer them to the Writing Model.
- Tell students to feel from to provide any additional. information they think of even though it may not be in their notes.

Self-Check

 After students complete the Self-Check, have them correct any errors in punctuation or in the use of tense, pronouns, and expressions of time and place. Refer students to the Grammar box on pages 88 and 89 to review changes in verbs and in expressions of time and place from direct to indirect speech.

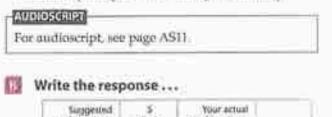
Option: [+10 minutes] Peer review. Have students exchange papers with a partner. Tell them to read their partner's story and check the punctuation and shifts in tense, pronouns, and expressions of time and place in indirect speech. Have students note any errors and suggest corrections.

Review

G Listening

	Your actual tractions come:	.10 provides	Auggesteil teaching time:
--	-----------------------------	-----------------	------------------------------

- Elicit the different types of humor discussed in the unit. If necessary, refer students to the types of verbal humor in the Vocabulary on page 91. Write the types of humor on the board: verbol humor a joka, a riddla, a pun on anecdota, a blooper, a limitical joka.
- Have students listen without writing to the three examples of humor. Then have them listen again to identify the type of humor each example represents.
- Bring the class together to share answers. Then ask, Which example do you think some the funnient? Why?





- Refer students to the Vocabulary on page 90. You may want to have them listen again to the ways to respond to a joke.
- Before students do the exercise individually, point out that more than one answer is possible for some situations.
- Have pairs compare answers. Then go over the situations that have various possibilities. (L I'm sorry, but that's pretty silly / lame / ridiculous. 3. I don't get it. That went over my head. 4. What a riot / scream / hoot! That's hilarious / hysterical / too much! That cracked me up! That really tickled me.)

Change each of the following ...

30ggrslad	5-10	Your actual	
moching time	Printatan .	searbing time:	

- Before students rewrite the sentences, remind them not to use a comma after the reporting verb in indirect speech. Also tell students to make appropriate shifts in tense, pronouns, and expressions of time and place.
- Have students compare answers with a partner. Then
 go over any questions. Tell students that in item 3 it is
 not incorrect to omit that (My father admitted that...).
 However, because of the change in subject from the
 expected he to twenty-five years of practicing medicine,
 the use of that makes the sentence clearer.
- · Then ask:
 - Which sentence is in the past unreal conditional? (sentence 7)
 - What happened to the verbs when you changed this sentence to indirect speech? (They stayed the same.)

On a separate sheet of paper, ...

Suggisted	3-10	Your actual
	minutes	teaching time:

- Before students rewrite the sentences, tell them to make appropriate shifts in tense and pronouns. Remind them also to include appropriate punctuation.
- Go over the answers as a class. Have volunteers write the sentences on the board.

EXTRAS (optional)

- Workbook: Page 100
- · Complete Assessment Package
- ActiveTeach:
 - Summit TV Video Program and Activity Worksheets Printable Audioscripts "Can-Do" Self-Assessment Charts Workbook Answer Key
- MySummitLab:
- Writing
 - Summit TV Video Program and Activity Worksheets Achievement Test 8

Pr	eview	ActiveBook: Minching or
		grammur - vocabulary - listeni reading - speaking - pronunts
A	 Listening. Listen to three examples of humor and write the type of humor that each example represents. Listen again if neces a practical joins OP an anecodote B joke B joke 	a riddla
В	Write the response you would give in each situation. Use the Vocabult	
	the association of the point point states and the point of the states of	hat's pretty silly / fame / ridiculous.
	an triatmin a pole mini nonino in contra group.	
	 Someone tells you a joke that uses complicated words or facts y YOU I don't get it. / That went over my head. 	You don't understand.
	4. You hear a joke that you find very funny. YOU? What a not /	a scream / a tiootf
ব	 Someone tells you the same joke that you heard last week. Additional responses for 4: That's hilarious / hysterical / too much! The Change each of the following to indirect speech. 	Ve heard that one already.
-	1. Mary admitted, "I didn't get the joke." Mary admitted (that) she	didn't get / hadn't gotten the joke.
	2. The students insisted, "We weren't failing dirty jokes at lunch y	estenday," The students insisted (that) they
	weren't / had not been telling dirty jokes at lunch yesterday / the da	y before.
	 My father admitted, "Twenty-five years of practicing medicine me that laughter can be the best medicine," My father admitted 	have taught that twenty-live years of practicing medicine
	had taught him that laughter can / could be the best medicine.	
	 Jeff told his friends, "I'll tell you about a blooper I made at my yesterday if you promise not to laugh." Jeff told his friends (that 	job interview I) he would tail them about a blooper he made /
	had made at his job interview yesterday / the day before it they pro	mised not to laugh.
	5. "J can't understand British humor," said Anne. Anne said (that)	she can't / couldn't understand British humor.
	 She stid, "I may not have enough knowledge of British culture all the pop culture references." She said (that) she might not have 	to understand we enough knowledge of British culture to
	understand all the pop culture references.	
	7. John insisted, "If I had known the joke was offensive, I wouldn'	t have told it."
	known the joke was offensive, he wouldn't have told it.	
D	On a separate shert of paper, write what the people actually said, using	direct speech.
	 Jane said I was a good sport for not getting angry about the p she had played on me. Jane said, "You're a good sport for not g on you." 	etting angry about the practical joke I played
	 Fie admitted, that he hadn't gotten my joke about the penguin the penguin. The host told his guests not to tell any political jokes at the province lokes at the party. 	
	 He promised that he would explain the joke to me later. He promised, "I'll explain the joke to you later." 	

languagedownload.ir

UNIT

.

Preview

What lies ahead?

Topic Preview. Read these two quotations from the past. How were they wrong?

GOALS After Unit 5 year will the able to:

- Discuss the feasibility of fature technologies
- Describe implication of impunitive formologies

ntis (I)

- 3 Discuss suture fremes
- Discuss ways to protect the

Everything that can be invented has been invented.

Charles (Chieff, Community of markles, Paronal) (Ince, 1979) "There is no reason for any individual to have a computer in his nome."

No. HOLO (INC. PARTICIPATION SUBBLIES AND AND

Express Your Ideas. Why do you think Duell and Olsen, who were specialists in their fields, were unable to foresee the future? If you had to make a statement in one sentence about the future, what would it be?

985 WAIT?

UNIT

What lies ahead?

Topic Preview

Subplisted	5	Voor actual	
bractsing timm	(ministration)	Stachung tariet	

- To introduce the topic, have students look at the picture and share their associations. (Possible unswers: city, Earth, universe)
- . Call on volunteers to read the quotations.
- Then have students read the Topic Preview question and discuss the answer in small groups.
- · Ask:
 - What important incentions have been made since 1899? (Possible answers: the space shuttle, penicillin, television)
 - What reasons are there for people to have a computer at home? (Possible answers, to use e-mail to communicate with friends; to do research on the Internot; to write reports)

Express Your Ideas

Suggister	2-10	Viour actual.
teaching time.		teathing time:

- Have groups discuss the first question. Then bring the class together and have students share answers.
- Invite students to write their statements about the future on the board. Ask In fifty years, how do you think people will respond to these statements?

Option: [+10 minutes] Have pairs list the most important inventions that had been made by 1899. (Possible answers: the telephone, the automobile, the electric light bulb) Encourage students to research inventions online. Then have pairs speculate why Charles H. Duell may have thought that these items represented everything that could be invented. Bring the class together and have pairs share inventions and speculations.

G 🖓 Sound Bites

and the second second			_
Suggested	10	Your actual	
teaching time:	mmites	maching time:	

- Have students read and listen to the conversation. Clarify vocabulary as needed.
- · Ask:

MESSON PLAN

- What would Olga like to do? (travel to another planet like a tourist)
- Do you think a space tourism company would be a good investment? Why? Why not?
- What do use do today that people fifty years ago never would have imagined?
- Have students read and listen to the conversation again.

Language note: Far off in this context means far in the future. Astronomical means very high. Farfetchiel means unbelievable or unlikely. Focus on Olga's second line, "There was this piece on the news" Students may remember that gerunds are supposed to be preceded by possessives: someone's trying. Note that this rule is less and less observed in informal spoken English.

Option: [+5 minutes] Have pairs look at the photo and write a caption for it. Bring the class together and have students share their captions.

Option: [+5 minutes] Have pairs create short conversations about events of the future, using the expressions I think it's pretty far-fetched and It's not as far off as you think. For example, A: Wouldn't it be great if we could have free high-speed Internet access? B: Actually, that's not as far off as you think. Many places are already talking about citywide wireless connections.

D Think and Explain

Suggested	5	Your actual	
maching time:	minutes	teaching time:	

 Discuss the questions as a class. Then ask: Who do you agree with—Olga or Kate? Why? Would you travel to space as a lourist if this were possible? Why? Why not?

Focus on Language

Suggested	10-15	Your estual
Reaching time:	minutes	kmayThing Krise

- Before students do the exercise, make sure they understand that a decade is ten years and a century is 100 years. To check comprehension, ask: What year marks the end of this decade? What year marks the end of this century?
- Have pairs share their opinions about the future events. Then bring the class together and have students compare points of view. Encourage students to give reasons for their opinions.

Challenge: [+15 minutes] On the board, write Affordable space tourism will happen in our lifetime. Divide the class in half and assign each half the negative or the affirmative position. Tell each group to prepare arguments to support the assigned position. Then bring the class together and have groups present their arguments. Allow each side to respond. Write the arguments on the board. Then have students review the arguments to determine which side had the stronger arguments.

STARTING POINT

Suggested 10~13	Your actual
soching time: minutes	tracking time:

 If necessary, suggest some examples of modern innovations or technologies. (Possible answers: air conditioning, computers, airplanes, DVD players, calculators)

Pair Work

 Then have pairs discuss why each innovation or technology would have surprised a person 100 years ago.

Project: Have pairs think up a product that will be a common household item in the year 2100 but that we can't imagine existing today. Encourage students to be creative and innovative and to provide illustrationa. Have pairs present their product and explain what it does. After each presentation, ask the class Do you think such a product could maintically exist in 100 years? Why? Why not?

EXTRAS (option in)

- Workbook: Exercise 1
- MySummitLab: Preview

language deveload Notes: When referring to a news article or a part of a television program, piece is followed with equal frequency by either about or on. For example, a piece about the Los Angeles riots and a piece on Elvis.

Sound Bites. Read and listen as two women discuss the future.

OLGA: Wouldn't it be great if there were some way to be flown to another planet? I mean comfortably. Like a tourist.

KATE: Forget about it. That's not happening in our lifetime.

OLGA: Don't be so sure. There was this piece on the news about someone trying to get investors to start up a space tourism company. There are even a couple of

space tourism websites. It's not as far off as you think,

KATE: Yeah, right! Who would invest in that? The cost would be astronomical. And then, to top it off, no one would go.

OLGA: I think you're wrong. Lots of people would. I would. I think it would be a great investment. KATE: Well, I think it's pretty far-fetched.

OLGA: Hey, fifty years ago, who would have thought we'd be able to do all the things we do today?

Think and Explain. Why does Olga think space tourism may not be so far off? Why does Kate think the possibility is far-fetched?

Focus on Language. In your opinion, when might the following future events occur: in the next decade, by the end of the century, or never? Use the expressions from Sound Bites.

- · space tourism
- · the widespread use of non-petroleum-dependent technology
- · the elimination of cancer as a health threat
- · the widespread use of flying automobiles

EXPRESSIONS

- . Who would have thought?
- iun't as far off as you think.
- · Forget about it.
- . Don't be so sure.
- + be fan-fetchvod
- · (not) in our lifetime

STARTING POINT

.

Pair Work. Make a list of one modern innovation or technology in each of the following categories that would have surprised a person who lived 100 years ago. How has each one changed people's lives? Innovation or technology

Discuss the feasibility of future technologies

Grammar Snapshot. Read the article and notice the passive forms.

GOAL

(1828-1905) was internationally renowned for his source fiction and adventure stories, many of which dealt with explorationof the sea, the interior of the Earth, and oobir space. The 19th century in Europe was a time of great interest in developing science and technology, and Julies Viene was among the first writers to explore in fiction how people would be affected by technology in the future. Verne a great writings deal with certtemporary scientific innovation and its potential for human benefit or destruction

Three of Verne scorrly novels. Townty Thousand Leagues Under the Sea, Journey to the Genter of the Earth, and From the Earth to the Moon, expressed optimism that native -

would be understood and controlled by human through new technologies in these books. Verne's heroes are spirmets who travel to anknown places to gain knowledge that will becafit humanay.

In his later worlds. Verne is less optimities about the future in The Eternal Alfam, for example, Verne is extremely proximutic, pertraying actentists as unstrupylous and willing to allow others to use thrir scientific discoveries. and inventions for war and destruction.

Although a beloved storytellar. Verne will always be credited with hwing foresees the invention of many medicm machines and technologies.

NOTE: The passive voice is often used when

Our lives will be improved by technology

GRAMMAR BOOSTE

Withern to use the

passive voice.

discussing science and technology. Use a

by phrase when it's important to name the

agent (the performer of the action).

Producted by Verne

Loog distance travel by tallout a biterplanetary travel a Amount tending a The energy regime
 The tank a The particle temptone is South forming your is The following or The second in

E Express Your Ideas, Jules Verne was able to envision many future technologies. What technologies do you predict for the future?

Grammar. The passive voice: the future, the future as seen from the past, and the future perfect

The future

Use will be or he going to be + a past participle to make predictions and statements about the future in the passive voice.

in the future, appliances will be linked to each other and to the Internet us well. In coming years, our lives are going to be made easier by new nome technologies.

The future as seen from the past

Use would be or was / were going to be + a past participle to make statements about the future as seen from the past in the passive voice.

Verne predicted that specificher would be taken into outer opace

He thought that one day nature even going to be controlled by humans.

The future perfect.

Use will have been + a past participle to make statements in the future perfect in the passive voice. By 2025, commercial space travel will have been started.

Chies will have been built on the moon by the end of the century

Grammar Practice, Look at the ad for the "home of the future." Then, on a separate sheet of paper, change the four statements in the ad from active to Dassive voice.

Household chores will be done by robots. Heating and air-conditioning will be turned on and off by computers. Appliances will be Enked to the Internet by space-age wiring. Your home will be fully powered by solar energy

Build your home of the future today with our complete kit.

In your bome:

- robots will do household chores.
- · computers will turn heating and air-conditioning on and off.
- space-age wiring will link appliances to the Internet.
- solar energy will tully power your home.

Grammar

Saggioteit	3-10	Your actual
taachilog time-	minutes	Traching time

Grammar Snapshot

languagedownload.ir

Suggesteri	5-10	Trust action
eaching time:	minutes	tesching time:

- Before shidents read and listen, write on the board Jules Verne: Ask What do you know about Jules Verne? If students don't know anything about him, have a volunteer read the first sentence of the article.
- Call on a student to read the list of inventions that Verne predicted. Ask:
 - Hour do you think people reacted to these predictions? In your opinion, which of these inventions did people think were must unlikely?
- Have students read and listen to the article. Clarify vocabulary as needed.
- To check comprehension, ask:
 - What is Jules Verne known for? (science fiction and adventure stories)
 - What were some of his popular topics? (exploration of the sea, the interior of the Earth, and initer space)
 - What did Verne explore in his fiction? (how people would be affected by technology in the future)
 - What message use expressed in three early notels? (optimism that nature would be understood and controlled by humans through new technologies) When the human is a set of the se
 - When are the heroes in Verne's looks? (scientists who travel to unknown places to gain knowledge that will benefit humanity)
 - In which book uns he less optimistic about the future? (The Eternal Adam)
 - How does Verse partney scientists in this book? (Scientists are unscruppious and willing to allow others to use their scientific discoveries for war and destruction.)
- Have students read and listen to the article again, noticing the passive forms in bold.

Culture note: Jules Verne was a French novelist. Other inventions that he predicted include the television, the submarine, and the airplane. Additional novels include Around the World in Eighty Days and Around the Moon.

Express Your Ideas

Suppriled -	- L.	Your actual:]
Teaching Time:	minutes.	maching time:

- After students discuss the questions in groups, bring the class together and have students share answers.
- On the board, write the future technologies that students mention. Ask Which of these technologies do you think will really be intented? Why? When?

- Review the difference between the active and passive voice. On the board, write Julas Verne wrote Twenty. Themand Langues Under the Sea Ask is this sentence active ar possible? (active) Have do you know? (The verb wrote has a direct object, Tunnity Themand Langues Under the Sea.) Have a student restate this sentence in the passive voice. (Twenty Themand Langues Under the Set was written by Jules Verne.) Explain that this grammar section focuses on the passive voice to talk about the future, the future as seen from the past, and the future perfect.
- Remind students about the difference between the future and the future perfect. The future with will or be going to expresses future time. For example, Every student in the world will be connected to the Internet. The future perfect expresses the idea that one event will happen before another event or a time in the future. For example, By 2050, every student in the world will have been connected to the Internet.
- Then call on a volunteer to read the first bold rule about the future and the example sentences. Elicit additional sentences, Repeat the procedure for the next two bold rules (the future as seen from the past and the future perfect). Point out that the future as seen from the past often appears as indirect speech, as in the example sentences.
- Ask Which parative forms are used in the article in Exercise A? (the future as seen from the past; would be affected; would be understood and controlled; the future: will be credited)
- Call on a student to read the Note. Elicit additional example sentences with an agent. For example, In 2100, homes will be cleaned by zobata.

Inductive Grammar Charts

M Grammar Practice

Supposed	5-30	Tour achief	
teating free	miniatery.	teaching time	

- Have students road the ad to themselves and then complete the exercise independently.
- Bring the class together to go over the answers. For each sentence, ask;
 - What is the agent in the sentence? (1, robots,
 - computers, 3. space-age wiring, 4. solar energy) is the agent important to the motiving of the sentence? (yes)

Project: On the board, write Badd your office of the future today with our complete kit. Have pairs write four passive sentences describing an office of the future. For example, All administrative tasks will be done automatically by a computer robot. Bring the class together and have students share their ideas. Compile the descriptions in a series of ads based on the ad in Exercise D.

Grammar Practice

Suggested	10	Your actual
teaching time:	minutes	teaching time:
		the state of the s

- Call on students to read the predictions, Clarify vocabulary as needed. Have a student read the example advertisement for Smell-O-Vision. Point out the use of the passive voice. Ask What is the agent in this sentence? (the smells of the scenes on the screen)
- While pairs write their own advertisement, circulate and assist as needed. Remind students to use the passive voice to explain the future benefit of the technology.
- Bring the class together and have students share their advertisements. After each ad, ask How would you react if you saw this ad in a magazine or newspaper?
- Have a student read the quote under the directions. Ask individual students Which of the four ideas sounds like a good idea to you? Why?

Language note: A flop and a bust are both informal terms for a failure. Take off means become successful. Catch on means become popular.

Challenge: [+15 minutes] Have pairs think up their own invention and write an advertisement explaining the future benefit of the technology. Tell students to include the passive voice, using the advertisements in Exercise E as models. Have pairs read their ads to the class and instruct students to respond to the idea, using one of the following expressions: That will be a flop. That will never take off. That will never catch on. That will be a bust. Encourage students to explain why they think the idea won't be successful.

Draw Conclusions

minutes	Your actual teaching time
	minutes

- Discuss the statement as a class, using the terms in the box.
- Then ask Do you think any of the ideas could still entch on with further research and development? Which one(s)? Why?

NOW YOU CAN



- Flave a volunteer read the phrases in the speech balloon. Make sure students understand that claim means say or state. Theorize means speculate or hypothesize.
- Tell students that they will be doing two things in the exercise. First, they will change the quotations in direct speech to indirect speech, using one of the phrases in the box to begin each sentence. Then they will change the quotation from active voice to passive voice.

- Rewrite a quotation together as a class. On the board, write The tochnologies of the future will greatly benefit humankind. Then write Verne thought ... Ask a student to complete the sentence in indirect speech. (Verne thought [that] the technologies of the future would greatly benefit humankind.) Point out that will changes to usual in indirect speech.
- Next, ask students to rewrite the sentence in the passive voice. If they have difficulty, remind them that, in a passive sentence, the receiver of the action (in this case, humankind) appears at the beginning of the sentence. (Verne thought [that] humankind would be greatly benefited by the technologies of the future.)

Use the Grammar

 Have pairs rewrite the quotations in the exercise, following the two steps for each one. Circulate and assist as needed. Remind students to change will to would and are going to to uvre going to. Although the passive voice with unre going to is correct (Verne thought that trips to outer space were going to be taken one day), many speakers would restate the sentence using would (Verne thought that trips to outer space would be taken one day) because it sounds less avkward.

Palr Work answers

Verne thought (believed, etc.) that ordinary people would one day purchase picture telephones.

Verne thought (believed, etc.) that people were going to take trips to outer epone some day.

Verne thought (bolieved, etc.) that the military would use tanks in the tuture.

Verne thought (believed, etc.) that souba-diving geer would protoct divers searching for undersee treasures.

Sentences in the passive voice

Verse thought (believed, etc.) that picture telephones would one day be purchased by ordinary people.

Verne thought (believed, atc.) that trips to outer space wate going to be taken some day.

Verne thought (believed, std.) that tanks would be used by the mittary in the future.

Verne thought (believed, etc.) that divers searching for undersea treasures would be protected by soubs-diving gear.

 Go over the answers as a class. Then ask pairs to share some of their wild predictions about the future. After the presentations, ask Which predictions do you think are most unlikely? Do any seem likely? Which ones?

Discussion

- Have pairs discuss the questions. Then bring the class together and ask for examples of future technologies students think will become successful.
- Take a poll to find out how many students are optimistic or pessimistic about the future use of science and technology. Have optimistic and pessimistic students explain their point of view.

EXTRAS (ontional)

- · Grammar Booster
- Pronunciation Booster
- Workbook: Exercises 2-6
- MySummitLab: Lesson 1

T101

Grammar Practice. Read about some failed predictions from the past. With a partner, create an advertisement for one prediction. Use the passive voice, explaining the future benefit of the technology. Hun, don't walk, to see Smell O Vision or your local theater. You'll be surrounded by the smells of the socres on the screen?

"It sounded like a good idea at the time."

Sincil-O-Water, to 1960, the move Scent of Mystery combined visual images with releases of odors into the theater. The movie-maker predicted this technology would be used in all movies of the future.

(Smell-O Vision was a flop)

The flying car. On November 17, 1947, the New York Times reported that a prototype of a flying part the ConvAIRCAR, had piroted San Diego, California, for one hour and eighteen minutes. The maker of the car predicted that the flying car would be a commercial success.

> [The flying car nevar caught on.]

Cryonics for Immortality.

in the 1960s, Robert Ettingen's book The Prospect of Immortality argued that people with fatal illnesses could have their bodies frozen before death and, once a cure for the illness wills found, could then be thewed and curod. This would permit us to live beyond our netural life.

[This technology never took aff.]

Information source: http://retrohubine.com.

Draw Conclusions. Discuss why you think each of these ideas failed to catch on.

Bo June B. 1959, a rocket carrying 3,000 letters was launched from a submanne in the ocean and delivered to a U.S. ouval station

Rocket-delivered mail.

in Floride. Some people believed this age of rocket-delivered mail had beg. (But rocket-delivered meil

was a boat.)

 field to [catch on] take off
 there off
 there off
 there of the one one of the one of the one of the one o PRONUNCIATION BOOSTER + 111 • Formal promanciation, rhythm, and inconation

Northe Inclugible

Vome claimed .

Verne was sure that Verne loborized that

NOW YOU CAN) Discuss the feasibility of future technologies

Use the Grammar. First, restate each Jules Verne "guotation," using the future as seen from the past. Next, on a separate sheet of paper, rewrite each sentence, using the passive voice. Then, with a partner, make three wild predictions about the future.

- "Ordinary people will one day purchase picture telephones."
- "People are going to take trips to outer space some day."
- "The military will use tanks in the future."
- "Scuba-diving gear will protect divers searching for undersea treasures." (See page T101 for answers.)
- Discussion. What future technologies do you think will catch on? Are you optimistic or pessimistic about the use of science and technology in the future? Why?



C Listening. Listen to Activate Vocabulary. Listen to five conversations in which people discuss the applications of innovative technologies. After each conversation, write the type of technology they're discussing, using the Vocabulary. Then listen again and, with a partner, write a description of the application they mention.

	Innovative technology	Application
1	human cioning	Ive torce
2	computer chip implants	prevent personal information from gaming atolain
3	ganetic engineering	create bacteds that can olean up oil sisterby consuming the oil.
4	remote surgery	mave an operation in one installon while the surgeourie in another total of
5	attificial Intelligence	chass game that can be played without a parmer

C Listening. Identify Point of View. Listen to the conversations again. Circle to indicate whether the speakers are for or against each technology. Explain your answer, citing information in the conversations.

- He's (for it / against it).
 She's (for it / against it).
- She's for it / against it).
 They're (for it / against it).
- 5. He's (for if / against it).

2

Conversation Snapshot

anguagedownload.ir

Suggested		Your actual	
teaching time:	minates	hearming trene.	

- These conversation strategies are implicit in the model:
 Use they say that . . . to support an opinion with generally known information.
- Use expressions such as It's Illa opening a can of worms and It's a slovery slove to warn about consequences.
- Introduce a concern or doubt indirectly with who's to say.
- Have students read and listen to the conversation. Make sure students understand that to clone is to make an identical copy of a plant or animal.
- To check comprehension, ask:
 - What does Student A say that cloning toil make possible? (It will allow couples who haven't been able to have kids to have kids.)
 - What is Student B's opinion of cloning? (She finds it scary.) Why? (Even if cloning were permitted for a good purpose, it still could be used for something bad.)
- Then ask What is your opinion about climing? Why?
- Have students read and lister to Ways to express a fear of consequences. Make sure students understand that each expression refers to a situation that could have a negative result.
- Ask students to find one of these expressions in the Conversation Snapshot. (Student B's second line: "Well it's like opening a can of worms.") Ask volunteers to reread the line, replacing the expression with different ways to express a fear of consequences.
- · Have students read and listen again.
- Call students' attention to the conversation strategies highlighted in the model.

Language note: The expression It's like opening Pandora's box comes from a Greek myth. The gods gave Pandora a box but told her not to open it. When she did open it, out of curiosity, she released all kinds of evil—disease, crime, unhappiness—into the world. Along with all these problems was one benefit—the feeling of hope.

• Vocabulary-Ituilding Strategies

Rhythm and intonation practice

1kggesteit	52	Ypor actual
tracting lime:	- minutes:	biaching time:

- · Have students repeat chorally. Make sure they:
 - = pause briefly after If you ask me and True.
- use emphatic stress for good in a good purpose and for bad in something bad.

🛄 😡 Vocabulary

Suggested -		Your extual	
teaching time-	ministers	teaching time:	

 After students listen and practice, invite them to explain other technologies they know about.

🔄 🖓 Listening

Suggested I	5-10 minutes	Your actual teaching time:
Construction of Annual Construction of Constru	- ITTTTTTTTTTT	THE PLAT OF THE BETTYNESS

 Allow time for students to write the name of each technology discussed. The actual names of the technologies are not mentioned, so students will have to infer the name based on the conversation.

Language note: Over my dead body means definitely not. Familie means possible. Newfungled means immutive.

AUDIOSCRIPT

For audioscript, see page AS11.

🔲 🖓 Listening



 Bring the class together and go over the information in the conversations that led to the conclusions.

년.	Grammar			
	Suggested teaching time	-5 minutes	Your actual teaching time:	

 Ask a student to read aloud the title of the Grammar box and the bold rule that follows it. Then have volunteers read the example sentences. After each one, ask Which clause is in the passive volce—the if clause, the result clause, or both? (1. both clauses; 2. the result clause; 3. the if clause; 4. the if clause; 5. both clauses)

To check comprehension, write the following if clauses on the board;

- 1. If campte surgary were perfected
- If a computer chip had been implanted under my skin....

Have students complete the sentences with a result clause, in either the active or the passive voice. (Possible answers: 1, many people's lives would be saved. 2, my identity would not have been stolen.) Ask is the result clause active or passive? (1, passive, 2, passive)

Manual Charts - Inductive Grammar Charts

Grammar Practice

Suggested	5-10	Your actual	
leaching lime:	minutes	teaching time:	

- Make sure students understand that this exercise requires two procedures: first, students have to change each untrue statement to an if clause; then, students have to write a result clause.
- Instruct students to skim the untrue statements and decide whether the <u>if</u> clause will be in the present or the past unreal conditional. (present unreal conditional: 1, 2, 3; past unreal conditional: 4, 5, 6, 7) Remind students that they can use the passive voice in one or both clauses. Then have students complete the exercise individually.
- Have students compare statements with a parmer.
- Bring the class together and ask students to share different result clauses.

NOW YOU CAN

Suggested	50	Your attent
Tracting time:	minutris	teaching time:

Notepadding

- To get the exercise started, have the class brainstorm possible innovative technologies of the future. Write student suggestions on the board.
- Then have students write an innovative technology of the present and of the future on their notepad.

Use the Conversation Strategies

- Refer students to the conversation on page 102 to review describing applications of innovative technologies and the ways to express a fear of consequences. Tell them to review as well the Vocabulary on page 102.
- Create a conversation about innovative technologies with a more confident student. Play the role of Student A and make a statement about an innovative technology. For example, You know, they say that artificial intelligence would allow computers to do many things that only humans can do. Encourage Student B to express a fear of the consequences. It is not necessary to have a complete conveniation but only to get the activity going.
- Reinforce the use of the conversation strategies; for example, make sure students show appropriate concern when they express fear about possible consequences.
- After pairs have discussed innovative technologies of the present and future, ask volunteers to present their convenations to the class. After each presentation, ask Do you think the future technology will catch an? Why? Why not?

- Conversation Prompts

EXTRAS (optional)

- · Grammar Booster
- Workbook: Exercises 7-11
- MySummitLab: Lesson 2

C C L

		voice in unreal conditional se	
		in one clause, or both clauses, of unre-	al conditional sentences.
	present unreal condit		0
	on widely accepted.	und cirida muse developed moods but	whic engineering, that bethoology might be
38	they implanted chips in all	credit cord users, signatures would not	be required.
Т	actificial intelligence wate	applied to kachen investions, we would	s't leave to spend so much time in the kitchen.
The	past unreal condition	at :	
H m	antibiotics had been disco ight have been lower.	reared in the 19th contucy, the death toll	of the 1918 influenza epidemic
<u>II</u>	gunpowder had not been	invented, other tools of war woold have	been developed
		d the untrue statements. Then wr es in the passive voice. Anawara v	ite conditional statements with your vill vary, but may include:
Ex	ample: Operations	an always performed by robots	1
	U operation	s were always portormed by ru	hots, there would ensur be any surgical account.
1.	Chips are implanted If chips were implanted	l in our bodies at birth. d in our bodies at birth, no one wou	ld get away with staaling someone's identity.
2.	Genetic engineering	is prohibited, were prohibited, acientific advances	in agriculture would be limited.
З.	Human cloning is p if human cloning were	ermitted. permitted, there might be a huge p	opulation increase.
4.	The airplane wasn't If the airplane hadn't i	invented. seen invented, long-distance travel v	vould be very difficult.
5.	The dinosaur was no if the dinosaur hed no		imal species might not have survived.
6,	Written language will written language has	is never developed. I never been developed, we wouldn	"I have books to read.
7.	Electricity wasn't di If electricity had not be		as much technology as we do today.
ow	YOU CAN	Describe applications of	f innovative technologies
techn see in	ology that exists in the	otepad, write an innovative e present and one you'd like to important possible application	Present technology genetics engineering Application create disedse-resistant seems
Preso	nt technology	Putu	re technology
Appli	cation	Appl	Scation
			-

Ε.



A Cocabulary, Demographics, Listen and practice.

statis-tic (surprise), statistics (plural) a collection of 192 mumbers which represents fasts or most residents: Consensate prome studietics inducate that the univelor rate is fulling

dem-o-graph-io /.dcourgenfik-/in; demographics (plural) information about the people who live in a particular news, such as have many people them are or what types of people them stor, the charging showing sphile of Southern California rate ment is plit the number of times sumething bappens, or the number of scalepins of semothing within a certain period. Printeers escaped from the center at the rate of one every five days.

trond (rem9 s: (C) a gaineral fundancy in the way a situation is changing on developing If environ transferration, Rawton in the mote wild outputs by 10%. () + (a) The agency mandata remain its dring an among temperature. (+ (oward) Thire is a recent tend is used non-parential modesmant is subset: - Danis is hepping to everys the read (emain a trund go to the opposite (intertion) of FRIDAY MOON

ED Corpus Notes: Frequent collocations with statistics melude statistics on and statistics for. For example, statistics on new jobs and statistics for individuals who suffer salzures.

Excerpted from Longmon Advanced American Dictionary (0 2007)

Vocabulary Practice. With a partner, look at the types of rates in Exercise C. Use the Vocabulary to explain what each means.

Listening. Listen to Infer. Listen to people discussing social trends. After each conversation, write the number of the conversation next to the rate or rates they are discussing. Then circle the word to indicate if the rate is rising or falling. Listen again to check your work. (In one conversation, the speakers are discussing two rates.)

> crime rate birthrate literacy rute fertility rate divorce rate

(rising)/ failing) (rising / (alling) (rising) falling) (rising / falling) (rising)/ falling)

interacy - alikity to word within fertility - solity to reproduce mortality - dealth

B

D & Listening. Listen for Main Ideas.

Listen to a lecture predicting world population trends. Read the list of subjects. Then listen again and check the subjects that were discussed.

population growth / life expectancy marriage trends / birthrates

divorce rates mortality rates unemployment rates literacy rates

"A crime rate is a statistic that shows how often crimes occur."

Vocabulary

anguagedownload.ir

Suggesteri	3+10	Your actual
inachiing time:	minume	reaching time

- Ask students to scan the words and note those they don't know.
- Have students listen and practice. Then ask: What part of speech is each dictionary entry? (a noun) Which two dictionary entries provide the phone form? (statistics, demographics)
 - (statistics, demographics) What is the plural form of the word rate? (rates) Of the word trend? (trends)

Language note: You may wish to point out that the term denographics is often used more broadly to denote the statistical characteristics of any human population (for example, by age or income).

· Vocabulary-Building Strategies

Vocabulary Practice

Suggested	5	Your actual	
teaching time:	minutes	teaching time:	

- · Have pairs discuss the terms.
- Bring the class together to confirm answers. (Possible answers: A birthrate is the average number of bables born during a specific period of time. A literacy rate is a statistic that shows the number of people who are oble to read within a specific population. A fertility rate is a statistic that shows the average number of children per family in a specific population. A divorce rate is a statistic that shows how often divorces occur.)

S 🖓 Listening

Suggesteri	10	Your actual	
waching time:	minutes	teaching time:	

- Flave students scan the chart to see where they'll indicate each answer. Tell students they will identify the rate(s) discussed in each conversation and then indicate if it is rising or failing.
- Read the three terms in the box and help students with pronunciation, if necessary. Point out that fertility is the ability to reproduce. However, the fertility rate refers to the number of children actually born to a population or a segment of the population.
- Have students listen to each conversation and then fill in the information in the chart. Allow students to listen again to confirm their answers.
- Have students compare answers with a parinet. To further check comprehension, ask:
 - by Conversation 1, why is the fertility rate falling? (The country has changed from a mostly rural farm economy to a mostly urban technological one. Farm families need a lot of kids to help out, but kids are just an added expense for urban families.)

- In Convertation 2, how quickly is the literacy rate rising? (It's going up at a rate of 2 percent a year.) In Convertation 3, using in the crime rate rising? (The percentage of young men in the population has risen over 100 percent in just one year.)
- In Conversation 4, what is the danger of a rising divorce rate and a falling birthrate? (There won't be enough people around to keep things going.)

Language note: Students should be able to complete the exercise without understanding every word. You may want to share the following definitions if students ask about specific words or expressions. An assault is a physical attack. Storp means extremely high. Go to the dogs means deteriorate. Declina means fall. Keep up means continue. The expression lose the gloom and doon means stop living so pessinistic.

AUDIOSCRIPT

For audioscript, see page AS12.

• Listening Strategies

D Q Listening

Suggested	10	Your actual
teaching time:	minites	teaching time:

- Ask a volunteer to read the subjects in the box. Tell students that they will listen to a lecture about world population trends. Ask Which of these subjects do you think will be included in the lecture? Why?
- Have students close their books and listen to the lecture. Then have students listen again with their books open and check the subjects they heard discussed.
- Ask students if they predicted correctly which topics would be included. Then ask:
 - Why do you think literacy rules, marriage trends, disorce rules, and unemployment rates not discussed? (These factors don't affect population trends directly.)
 - What other trends, not included in the list in the book, were discussed in the locture? (immigration trends) Why are initiation trends important along bottom.
 - Why are immigration trends important when looking at population trends? (The number of people who immigrate affects a country's population.)

· Listening Strategies

Project: Have pairs choose one of the following two topics: marriage trends or unemployment rates. Tell them to research their topic on the Internet and prepare a presentation for the class. Have students include the influences on marriage trends or unemployment rates in a city or country. For example, The ratio of mule to female inhabitants in a city can influence the marriage trend. Encourage students to use charts and other statistics in their presentation.

AUDIOSCIIIPT

For audioscript, see page AS12.

E 🕠 Listening

			_
Suggested	3+10	Your actual	
teaching times	manutes	teaching time:	

- Before students listen, tell them to skim the statements in order to know what to listen for. Make sure students understand that item 7 refers to the rate of population growth, not to population.
- If students have difficulty keeping up with the lecture, stop after each section to let them complete the statements.
- Have students listen again to check their work. Then have them compare statements with a partner.

Challenge: [+10-15 minutes] Draw the following chart on the board for students to copy on a piece of paper, or print out and distribute copies from ActiveTexts

Population	Answers: 2015	Answers: 2000
World	7.2 billion	61 billion
India	12 billion	900 million
Pakistan	195 million	140 million
South Africa	38.7 mittion	43.9 million
Rossia	150-135 millSon	Pf6 million

Then have students listen to the lecture again and fill in the chart with the numbers cited. Go over the completed chart as a class.

Graphic Organizers

Support an Opinion

Suggested	S	Your actual	
teaching times	minutes	teaching time:	

 Discuss the questions as a class. Encourage all students to share their thoughts and opinions.

 Then ask How will the population in this country change between 2000 and 2015? What will influence it?

NOW YOU CAN

Suggrited -	5-10	Your attual
tauching sinter	minutes	teaching time

· Discourse Strategies

Notepadding

- Have students look at the photo. Ask What trend do you think this picture illustrates? (birth trends) What are the birth trends in this country?
- Call on a volunteer to read the list of social mends. Invite students to suggest other topics, and write these on the board for reference.
- Ask a student to read the comment about marriage and divorce trends. Then have students write independently about trends that concern them. Have pairs compare answers and note any similarities.

Discussion

- Bring the class together and have students form small groups with others who chose the same topic.
- Circulate as groups discuss the concerns and predict consequences. Assist as needed.

Summarize Ideas

· Write the following tips on the board:

- Paragraph 1: Explain the problem and give examples. Paragraph 2: Explain what will happen as a result of the trend.
- Then have students write independently about the trend they discussed in their group.
- If time permits, have students exchange papers with a partner or read their paragraphs to the class. Alternatively, collect student assignments and give individual feedback.

EXTRAS (optional)

- ·Workbook: Exercises 12-13
- MySummitLab: Lesson 3

j.

11

Listening. Infer Information. Read the statements. Then listen to the lecture again. Circle the word or phrase that best completes each statement, according to the information presented in the lecture.

In comparison with the year 2000;

- 1. the world's population in 2015 will be (higher) / lower / the same).
- 2. birthrates in developed countries will be (higher /lowe) / the same).
- 3. populations in India and Pakistan will be (highed / lower / the same).
- the population in African countries with high birthrates and high AIDS mortality will be (higher / lowe) / the same).
- 5. populations in Russia and Eastern Europe will be (higher / lower) / the same).
- 6. populations in Japan and Western Europe will be (higher / Jower) / the same).
- the rate of population growth in North America, Australia, and New Zealand will continue to be (higher that) / lower than / the same as) in other developed countries.

Support an Opinion. Do any of the statistics about future world demographics concern you? Why or why not?

NOW YOU CAN Discuss future trends

Notepadding. With a partner, discuss some social trends in your country that concern you. Write them on your notepad. Do you and your partner have similar concerns?

Marriage and divorce: Fandr dad fower people are getting marries.

Government and politics:

The news media:

Education:

Marriage and divorce:

Family life:

Other:

Discussion. On the board write the trends that students discussed. Choose one topic you're concerned about and meet in small groups with others who have chosen that topic. Discuss your concerns and predict at least three consequences if the trend continues.

Summarize Ideas. On a separate sheet of paper, write two paragraphs about the trend you discussed. In the first paragraph, explain the problem and give examples. In the second paragraph, explain what will happen as a result of the trend.

In this soundry, there has been a trend toward getting warried at an older age

GOAL Discuss ways to protect the environment

Reading Warm-up. What are some ways we can save energy and water?

B Reading. Read the article. What do you think about the steps the dealership took?

World's First "Green" Dealership

GreenZone, believed to be the world's first "green" dealer facility, was opened in Umeå in northern Sweden. It is expected to pave the way for other green facilities worldwide. The project was developed by Ford dealer Per Carstell, in conjunction with Ford, McBonald's, and Stateil. It includes three different buildings—a car dealership, a restaurant, and a gas station.

languagedownload.ir

The GreenZone project has two very challenging goals: to conserve resources by using only renewable energy sources to meet energy demands and to reduce energy consumption by 60–70% by using green tochnologies

The car showroom building is heated by a geothermal system that collects heat energy from within the earth and from solar collectors that absorb the energy from the sum. In addition, the dealership, restaurant, and ges station are all linked by pipes. Water in the pipes carries heat from one building to another. For example, excess heat from the restaurant kitchen is used to heat the car showroom.

The energy used for lighting is provided by augmenting electricity from the national power company with power generated by a local wind generator. This cuts down on the amount of power that needs to be purchased. And to reduce the need for lighting, skylights have been installed in the roofs to give better light during the day.

> On your ActiveBook disc: Reading Glassery anti Extra Reading Comprehension Questions

Fresh water from the public water supply is needed only for the kitchen and the restaurant. Rainwater is collected for other uses within the facility, and used water is slivays filtered and roused. In this way, the demand for fresh water is reduced by 90%.

All the materials used in the construction of the facility were either reused or recycled, cutting down on waste and

pollution. Living plants, known as "green filters," are used to purify air that circulates in the ventilation system in the buildings.

The entire staff has been educated in environmental matters so that they are also committed to the dealership's environmental goals.

Information source: Ford Motor Company

remervente son be replezent

н

×.

- to produce that and there that have
- consumption arount and pipes, takes through which
- Benergian a method that
- produces electricity recycle to process used
- allects of this can be under agen

Wattle uncomed materials feat and left after temeting has been used to consumed

 Activate Vocabulary from a Text. Complete each statement about the GreenZone project.

- 1. Reducing demands is the purpose of green technologies.

 a. pollution
 (b) mergy
 c. renewable

 2. At GreenZone, a decision was made to avoid using energy sources.
 energy sources.

 (a) nonnenewable
 b. renewable
 c. power
- 3. Waste and pollution are reduced by materials at the dealership. a. using (b) recycling c. linlong
- Employees know that one way to protect the environment is to protect its
 a. wastes
 b. solar power
 c) resources
- The GreenZone project uses a variety of sources: electric, wind, geothermal, and solar a. pollution b. waste (C) power



Reading Warm-up Α.

Tuggetted	5	Woor actual	
teaching sime:	minutes	teaching time:	

· Discuss the Warm-up question as a class. Then ask Do we currently follow these ways to protect the environment? If not, why not?

B. Reading

Suggesteit	10-15	Your actual	
tractions time:	menuter	tearthing time:	


- . Call on a student to read the title. Ask What do you think the adjective green mans here? (beneficial to the environment)
- · Have students read and listen to the article. Refer them to the box at the bottom right corner of the article to clarify essential vocabulary.
- To check comprehension, ask: Where was the first "green" dealer facility established? (in Sweden)
 - What is it called? (GreenZone) What three companies joined together to form GreenZone? (Ford, McDonald's, and Statoil)
 - What are the two main goals of GreenZone? (to conserve resources by using only renewable energy sources and to reduce energy consumption by 60 to 70 percent by using green technologies)
 - In what areas is GreenZone working to help meet these goals? (heating, lighting, Iresh water supply, and ventilation)

 Have students read and listen to the article again. Then call on students to answer the question in the direction line.

Option: [+10 minutes] Have a student reread the last paragraph of the article. Ask What type of environmentally priendly behavior do you think is expected of GreenZone employees? (Possible answers: recycling paper; using washable cups and plates and not paper or plasticl Would you feel comfortable working in such an environmentally conscious workplace? Why? Why not?

 Reading Strategies Active Feach Reading Speed Calculator Extra Reading Comprehension Questions

Reading Glossaries



Suggested 5	Tour actual
teaching time: minutes	teaching time:

- · Have students do the exercise individually. Then have them compare answers with a partner.
- Bring the class together and go over any questions.

Explain a Process

Suggested	5-t0	Your actual	
teaching time	minutes	teaching time	

- Have students look at the chart. Point out that the article on page 106 discusses four systems at GreenZone: Heating, Lighting, Water, and Ventilation. Have students locate and label the paragraphs that discuss each system. (paragraphs 3, 4, 5, and 6, respectively)
- Then have pairs fill in the chart, referring to the information in the article.
- Bring the class together and go over the answers.

Option: [+5-10 minutes] Use the answers to the following questions as a basis for class discussion: Which energy sources used at GreenZouv are used in your workplace? In your home? What other energy sources and processes could you recommend? (Possible answer: cooling systems that work via water circulation)

Infer Information

Suggested	5 minutes	Your actual beaching time:
macroup write.	- HINNARD	Descinently fired

- Have groups discuss the questions and take notes. Then bring the class together and go over the answers.
- As a follow-up to the last question, ask: How committed do you think people are to using recycled materials? Explain.
 - What can use do to encourage people to use recycled materials? (Possible answers: incentives like tax cuts; laws and regulations; fines for not adhering to laws)

Option: [+10 minutes] If students are interested, suggest that they research one or more of these topics on the Internet. Have students report their findings to the class and answer any questions.

Draw Conclusions

Suggested	5	Your exhual
leaching ane		Teaching time

- · Discuss the questions as a class.
- Then ask What kinds of companies do you think would make good partners for a green dealership?

NOW YOU CAN

Suggested	10-15	Your, actual
triaubing time:	HOURSEARS	traching time:

A Frame Your Ideas

- Have students complete the self-test individually. Then have them compare answers with a partner.
- Bring the class together and ask peirs: Who is more environmentally conscious? How important is it to you to be environmentally consistents?

3 Discussion

- Go over the tips in the self-test. For each one, make sure students understand the reason for the suggestion. For example, Covering a pot when bolling outer makes the uniter boil faster and therefore uses less energy.
- Call on students to read the opinions in the speech balloons. Ask Which comment do you agree with more?
- Then call on individual students to answer the Discussion questions.
- Invite students to suggest additional ways to protect the environment at home.

EXTRAS (optional)

- Workbook: Exercises 14-16
- MySummitLab: Lesson 4

Explain a Process. Complete the chart about the systems at GreenZone, according to the reading. Write the sources of energy for each system and describe the process.

System	Source of energy	Process
Heating	gesthermal and solar	Heat is transportes from use building to deather.
Lighting	power company; wind generator; skylights	Wind generator reduces amount of power purchased. Skylights reduce need for lighting.
Water	public water supply and rainwater	
Ventilation	living plants	Plants purity air that circulates in ventilation system.

Infer Information. Answer the guestions, based on what you learned in the reading and from your own general knowledge.

- 1. What are some renewable energy sources?
- 3. How do solar collectors work?
- What are some nonrenewable energy sources?What are the benefits of using recycled materials?

Draw Conclusions. Why do you think a car company, a gas station, or a fast-food restaurant would be interested in a green dealership? What might motivate a company to create a project such as this?

NOW YOU CAN Discuss ways to protect the environment

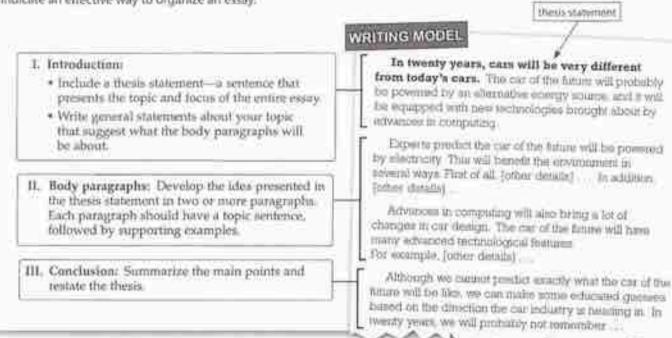
Frame Your Ideas. Complete and discuss the self-test with a partner. How differently did you respond? Who seems to be more environmentally conscious, according to the self-test?



Writing: Predict life in the future

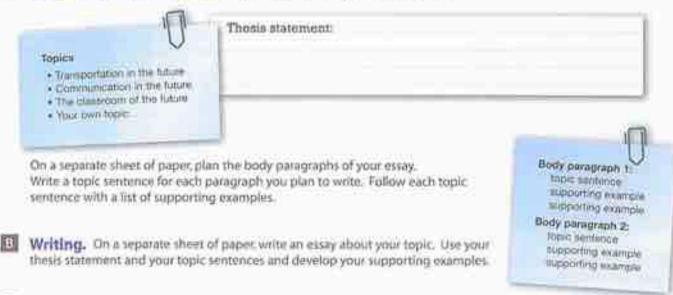
The Essay

When writing an essay, present your personal view on a topic and give reasons, facts, or examples to support that view. The outline on the left and the sample essay on the right indicate an effective way to organize an essay.



v

Prewriting. Planning Ideas. Choose a topic and write a thesis statement.



Self-Check.

- Does your thesis statement announce what the essay will be about?
- Does the body of the essay give sufficient support for your point of view?
- Does your conclusion summarize the main points of your essay and restate its thesis?

Writing

Suggested teaching time:	20	Your ectual	
teaching time-	minutes	Amaching Sittle:	

The Essay

- Ask Have you ever written an essay? What was it about?
- Call on a volunteer to read the introduction. Tell students that essays usually give the writer's point of view. Allow students time to look at the outline and read the Writing Model. Then ask:
 - What is the thesis statement? (In twenty years) What is the topic sentence in the second paragraph? (Experts predict . . .]
 - What is the topic sentence in the third paragraph? (The car of the future)
 - Does the conclusion restate the thesis? (yes)
- Invite students to complete the incomplete sentences with supporting examples. For example, First of all, cars will no longer need gasoline.

Activation + Extra Writing Skills Practice

A Prewriting

- · Call on a volunteer to read the Topics. Invite students to suggest other topics. Then focus on one topic and
 - write it on the board: The clearoom of the future Ask: What thoughts and opinions do you have about the classroom of the future?
 - What statement could you make about the classroom of the future to present the topic of the easy?

Explain to students that this statement in the thesis statement. It introduces the topic and suggests what the body paragraphs will be about. For example, In the future, online classrooms will become more popular than the traditional face-to-face classrooms.

- Circulate as students write their thesis statements and read each one. Make sure that the thesis statement voices the student's opinion on the chosen topic and that it is clear what the body paragraphs will be about.
- · Then have students write a topic sentence for each paragraph and list supporting examples. Tell students that their examples don't need to be perfectly written. The goal of the prewriting stage is to organize their ideas and get their thoughts. flowing. If students have difficulty with topic sentences and supporting sentences, refer them to page 48 in Unit 4 for a review.

B Writing

· As students write, encourage them to refer to their outline. Remind them to include general statements about their topic in the introduction. Tell students to write two body paragraphs, each consisting of a topic sentence and supporting examples. Finally, remind them to summarize the main points and restate the thesis in the conclusion.

Self-Check

· After students complete the Self-Check, have them correct any organizational problems in the introduction, body paragraphs, or conclusion.

Option: [+15 minutes] Peer review and response. Have students exchange essays with a pariner. To direct students' responses, write on the board Con you suggest reasons or examples to make your partner's assay stronger? Then ask Do you agree or disagree with your partner's point of view? Have students write a short response starting Lagree / disagree with your point of view because

Option: [+15 minutes] To provide more writing. practice, have students write an essay about one of the innovative technologies presented on page 102. Tell students to follow the outline and to be sure to include a thesis statement in the introduction, a topic sentence and supporting examples in each body paragraph, and a restatement of the thesis in the conclusion. Collect the essays and offer feedback.

Review

Listening

Suggested	10	Your actual	
teaching time:	minutes	teaching time	

- Have students review the innovative technologies presented on page 102. Point out that the actual names of the technologies will not be mentioned in the conversations. Students will have to infer the technologies based on the information in the conversations.
- Have students listen to all four conversations. Then have them listen again. Stop after each conversation to allow students to identify the technology. If necessary, allow students to listen again to confirm their answers.
- Bring the class together and go over the answers.

Language note: Although skrichy is current along, its use is not offensive. A norrywart is a person who worries too much. Boonies is a slang term for a rural area.

AUDIOSCRIPT

For audioscript, see page AS12.

Bead the following idioms...

Suggested	5-10	Your actual	
teaching when:	protection.	traching time	

- Call on volunteers to read the idioms. Ask Which idioms have you heard before?
- Then have students listen for each idiom in the conversations. Stop after each conversation and have students infer the meaning of the idiom. If necessary, have students listen to the conversations again.
- Bring the class together and have students share their interpretations of the idioms.

Option: [+5 minutes] Have pairs create short conversations using the idioms in this exercise. For example, A: I think animal cloning should be hanned. Nathing good can come of it. B: Actually, I'm still on the fence about cloning. I think there might be some benefits to it. Have pairs read their conversations to a group of three or four pairs.

Complete the paragraph ...

Tuggnied	3-10	Yoor attual
Haching lime:	minutes	maching time:

- Before students do the exercise, have them review the Vocabulary on page 104.
- As students complete the paragraph, tell them to note whether each noun is singular or plural and to make sure that the noun agrees with the verb in each sentence.
- · Have pairs compare answers.

Rewrite each of the following sentences ...

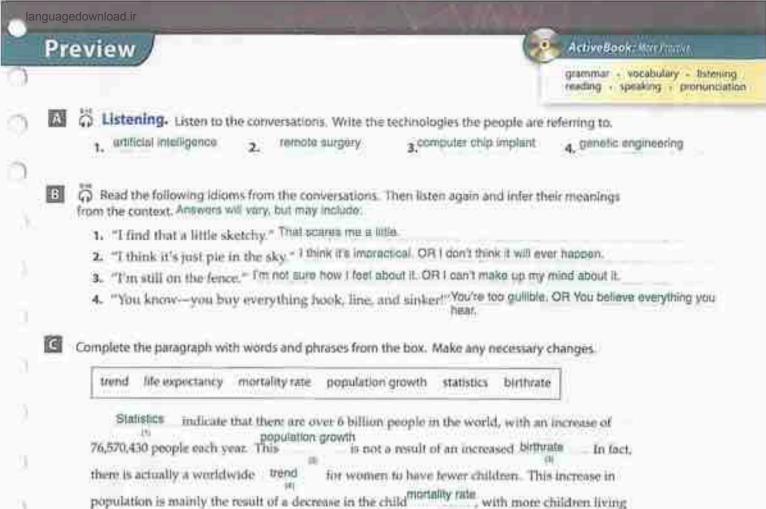
Suggested	5-10	Your actual	
teaching time:	minutes	teaching time:	

- After students rewrite the sentences, have them compare answers with a parimer.
- Bring the class together and go over any outstanding queries. Then ask In which sentences was the hy plantse necessary? Why?

EXTRAS (optional)

- Workbook: Page 113
- Complete Assessment Package
- ActiveTeach: Summit TV Video Program and Activity Worksheets Printable Audioscripts "Can-Do" Self-Assessment Charts Workbook Answer Key
- < MySummitLab:

Writing Summit TV Video Program and Activity Worksheets Achievement Test 9



to adulthood. People are living much longer lives. When the first humans walked the earth, the life expectancy

average person lived only to the age of twenty. Today, the worldwide is 77.1.

Rewrite each of the following sentences in the passive voice. Include a by phrase only if that information is necessary.

1. In two years, engineers will have designed a new factory in two years, a new factory will have been designed.

- 2. Engineers are going to equip the factory with filters. The factory is going to be equipped with filters.
- 3. Workers will recycle paper, metal, and plastic Paper, metal, and plastic will be recycled.
- They're going to treat waste before they dump it into rivers. Waste is going to be treated before it is dumped into overs.
- New technologies are going to reduce energy demands by 50 percent. Energy demands are going to be reduced by 50 percent by new technologies.
- Pipes will collect rainwater, and they will transport it to tanks. Pipes will also carry excess heat from one building to another. Rainwater will be collected and transported to tanks by pipes. Excess heat will also be carried from one building to another by pipes.
- If engineers hadn't designed the factory to use solar energy, the national grid couldn't have met its demand for electricity. If the factory had not been designed to use solar energy, the demand for electricity could not have been met by the national grid.

UNIT

Preview

GOALS After Unit 10 you will be able to-

- 1 Districts the Gulfural Impact of foreign imports
- 2 Reat to news about global insure
- Discussive economic impact of phalazation
- Discuss the role of English in International communication
- Topic Preview.Read what these people say about globalization. Who seems enthusiastic about it? Who seems to be critical? Who seems neutral?

An interconnected world



This is a very exciting bare in the world of information. The whole back of but resa is recoving faster. Globalization is forcing companies to do things in new ways."

Bill Gatter, USA CEO Microsoft



"Across the workt, as the "hee market" brazenly protects. Western memats and forces developing occurrities to lift their trade transities, the poor are getting poores, and the rich inches."

Arunditati Roy, India author and activiti Longmon Advanced American Chattanory © 2007

"Globalization has changed as into a company that searches the world, non just to only or to source, but to find intelectual capital - the acted s peut balance and test chas."

Jack Welch, USA former QSD General Electric

> Gestalization increases to breatneck pace the speed of our transactions, financial or informational, but it also facilitates the spread of global plagues such as ADS, social and ecological devastation, drugs, and international trafficking in arms or forman beings.

Gummi Noor, Jointon

"If we carried make globalization work for all, in the end it will work for no one."

Kofi Annan, Ghano Tormer Secretary-General of the United Nations When protesters shout about the evils of plobalization, most are not colling for a niturn to narrow nationation but for the borders of globalization to be expanded, for trade to be linked to table rights, environmental protection, and democracy."

floorer Alein, Canada activist and writer

1.83

"Generation is not something we can hold off or turn off it is the economic equivalent of a force of nature like wind or water."

Bill Clinton, USA former president

B Express your Ideas, Which of the quotations come closest to your own views?

UNIT

An interconnected world

k	Topic Preview	
---	---------------	--

.Juggested	15-20	Your actual
beaching time	minutes	beaching time:

- To introduce the topic, have a student read the title of the unit. Ask Haw do you think the world is interconnected? (Possible answers: via international companies; via the Internet)
- Ask a volunteer to read the definition of globalization. Then have students look at the photos and say which people they recognize or know something about. Ask Do you think [name of person students know] is in favor of globalization?
- Have students read the quotations. Then answer the Topic Preview questions as a class.

Language note: Brazenly means shamelessly. Source means obtain something, such as materials, from another supplier. A breakneck pace is a dangerously fast pace. Facilitate means make easier.

Culture noter Bill Gates (born in 1955); Arundhati Ray (born in 1961); Jack Weich (born in 1935); Queen Noor (born in 1951), fourth wife and widow of the late King Hussein of Jordan; Kofi Annan (born in 1938); Naomi Klein (born in 1970); Bill Clinton (born in 1946), 42nd president of the United States, 1993-2001.

Express Your Ideas



 Discuss the question as a class. Encourage students to explain why they agree with the particular quotation they chose.

Option: [+10 minutes] Have students write a short statement about globalization that summarizes their opinion. Then bring the class together and have students share.

🖸 🖓 Sound Bites

			_
Suggested	10	Your actual teaching time:	
teaching time;	minutes -	macronic unset	

- Have students look at the photograph and read the signs. Ask:
 - What does WTO stand for? (World Trade
 - Organization)
 - What do the signs say? (No Globalization without Representation: Labor says..., WTO Ends Democracy)
 - What do you think these signs mean?
 - Do you think these demonstrators are for or against globalization?
- Then have students read and listen to the conversation.
- To check comprehension, ask: Which person is against globalization? (Eva) What is Craig's opinion of globalization? (He doesn't know what the big deal is.)
 - What does Craig mean when he mays, "Don't you think you're talking out of both sides of your mouth"? (He means that Eva is being hypocritical.)
 - What do the Brazilian shoes, Chilian wine, and German car represent? (a positive aspect of globalization)
- Have students read and listen to the conversation again.

Culture note: Established in 1995, the World Trade Organization is an international organization that develops and enforces worldwide rules governing global trade. It is based in Geneva, Switzerland.

Think and Explain

Supperted	5-10	Your actual
teaching time	HUNDER	Seathing time:

- Have pairs discuss the questions. Then bring the class together and have students share answers using supporting information from Sound Bites. Point out that Eva's last line in Exercise C includes the word bracfits as a verb. In Exercise D in item 2, benefits is a plural noun.
- To extend the discussion, ask:
 - What are some other henefits of globalization? (Possible answers: Globalization creates more jobs. Barriers to trade are reduced.)
 - What are some drawbacks of globalization? (Possible answer: The gap between the rich and the poor increases.)

Option: [+10 minutes] Ask a student to reread Naomi Klein's quotation about globalization on page 110. Ask Do you agree with her statement? What other things do you think protestors "shout about" during anti-globalization demonstrations?

STARTING POINT

Sugarsteil	10-15	Your actual
raching little	minutes	seaching time:

Support an Opinion

 Call on volunteers to read the situations. Then hold a class discussion. Encourage students to give reasons to support their answers.

Option: [+10 minutes] Have pairs think of an additional situation that illustrates the definition of globalization on page 110. Then have students read their situations to the class.

EXTRAS (notional)

- Workbook: Exercises 1-2.
- * MySummitLab: Preview

EC Corpus Notes: The expression What is it with (someone or something) is common in Informal spoken English, Emphatic stress on is indicates disapproval.

- Sound Bites. Read and listen to a conversation about globalization.
- EVA: You may want to head home soon. They're closing off the streets for that antiglobalization demonstration.
- CRAIG: Another one? What is it with these people? What's the blg deal about globalization, anyway?
- EVA: There are a lot of reasons to be against it. I think they have a point.
- CRAIG: No offense, Eva, but don't you think you're talking out of both sides of your mouth? I mean, you've got your Brazilian shoes, your Chilean wine, your German car. How can you be against globalization?
- EVA: OK maybe i'm being a bit hypocritical. But not everyone benefits like we do. 1 still think we've got to stand up for what's right.

Think and Explain. With a partner, discuss the questions and support your answers with information from Sound Bites.

- Why does Craig think Eva is being hypocritical?
- What benefits of globalization is Eva referring to?



3. Why does Eva think the demonstrators have a point? I. Eva says she's against globalization, but she has shoes from Brazil, where from Chile, and a car from Germany. 2. Economic benefits: Products from all over the world are available relatively inexpensively. 3. All countries of the world don't enjoy the economic benefits of globalization equally. STARTING POINT

Support an Opinion. With a partner, decide which of the following you think are not examples of globalization. Explain your answers, according to the dictionary definition on page 110. Not examples a d. Accept any answers students can support logicially.

617

d Canada charges that French and Russian fishing a Every year, New York City hosts a flamenco festival ships have violated its waters by fishing within the featuring artists from around the world who sing two-hundred-mile limit it claims along its Pacific and dance in this traditional Spanish gypsy style. and Atlantic coasts. E Linemployed communications workers in Italy b At an international meeting in Ponto Alegre, complain that their jobs are being taken by lower-Brazil, participants from more than forty. paid workers in Sri Lanka. countries use English to communicate. Mexico, the United States, and Canada agree to c Nike, the U.S. sports apparel company, calls a news eliminate trade barriers and permit sales of products conference to answer further charges that workers from one country to the other without taxes. in their factories in Southeast Asia are being paid powerty wasterlanguagedownload.ir

GOAL

Describe the cultural impact of foreign imports

G Grammar Snapshot. Road the people's opinions and notice the phrasal verbs.



"Go anywhere young people shop and you's come across keergn brand names overywhere you look. Try a shirt on, and it's probably made in China. Check those new CDs out at the logal music store, and they may be from Brazil or Spain. Or by some new product out at the electronics store and you can bet it's exported. I know a lot of people here see all this as a threat to our culture. But the way I see it, we can write foreign things and still value and appreciate cur own traditions."



When I turn my talevision on, it's great having the choice of so many movies and shows from all over the world. But I have to admit, I'm concerned about the influence of Mollywood movies an my children. I really don't care for the values they teach. But my kids are crazy about those films. If I were to ask my kids to give them up, I'm sum I'd rever hear the end of it' Two been hying to talk them into watching other things, but 7% a bit of a losing battle, I'm atraid."



'If's amazing to see all the foreign things that we take for granted now. If you have an interest in martial arts, [231] you can take up karate from Japan. kung fu from Chine, tae kwon do from Konsa, or cappairs from firazil. When it comes to food, you can always count. on linking someplace that serves Indian, Thui, Meisican, Japanese, Korean-all foods that model have been hard to find here a peneration. ago. If you like karanke, you can try if out amont anywhere now. People are a whole lot more apphisticated about shanat things than they were in my pococita" timis."

 EIII Corpus Notes: Have an interest in [something] occurs much less frequently to spoken English than be interested in [something].
 Activate Prior Knowledge. Are any of the opinions in the Grammar.

Activate Prior Knowledge. Are any of the opinions in the Grammar Snapshot ones that might be heard in your country? Explain,

Grammar. Separability of transitive phrasal vorbs

REMEMBER: Transitive* phrasal verbs can be separable or inseparable.

Separable phrasal verbs

- A direct object noun can generally come before or after the particle. Until check out those new CDs. Of Until check those new CDs out
- BE CAREFUL! A direct object provoun must come before the particle Lef's check imm out. NOT Lef's check out than [SEP]

Some separable verbs are always separated: the direct object always comes before the particle.

File been trying to table my kids into watching other things. NOT File been trying to talk into my kids watching other things.

inseparable phrasal verbs

With inseparable phrasal verbs, all direct objects always come AFTER Inc particle.

- Those kinds of companies cafer to vouncer customers.
- NOT Those kinds of opencianies caller younger customers to

IEEE Corpus Notes: A common literner error is placing a direct object after the particle of a phrasal verb, especially with the phrasal verb pick up. For example, After several days a "numine verbs are verbs that take direct objects." Insher saw them and picked up them.

Separable crack cut

figure out

find but

titu onfit

Pahd out

Dick LES

Dut aff

take up

try out

Usow anny try on

Earth Gry 7 auto

Keep (something) on see pomothing) through start (something) over

talk (sometione) into

Always separated

Inteparable

Carry de cater to come across count on do without go after turn inte

For a complete list and definitions, see the Appendices, pages A4-A5



Grammar Snapshot

anguagedownload.ir

Soggested maching times		Your actual seaching time
----------------------------	--	------------------------------

- Have a student read the title of the lesson. Ask What kind of impact do you think foreign imports can have on a culture—positive or negative? Both? Why?
- Have students read and listen to the people's opinions. Clarify vocabulary as needed.
- To check comprohension, ask:
 - Does Sanjita think foreign imports have a positive or negative impact on her culture? Why? (Positive: It's good to be able to enjoy so many foreign goods.) Does Daniel think foreign imports have a positive or negative impact on his culture? Why? (Both positive and negative: positive because it's great to have the choice of so many movies and shows from all
 - over the world and negative because he doesn't like the values Hollywood movies teach his children.) Does Claire think foreign imports have a positive or
 - cost claim impact on her culture? Why? (Positive: There are so many more interesting options in food and activities now than there were in her parents' time.)
- Have students read and listen again, noticing the bold phrasal verbs. Remind students that phrasal verbs are two-part verbs that have a special meaning that can't be discovered by understanding the literal meaning of each part of the verb.

Culture note: Kanate, kung fir, tar kwon do, and capoeira are all martial arts forms of self-defense in which lighters punch and kick their opponents. Kanake is singing to pre-recorded accompanissent. This form of entertainment comes from Japan but has become popular worldwide.

Activate Prior Knowledge

Suggestest teaching time:	minutes	Yeor actuel trenching time	
------------------------------	---------	-------------------------------	--

- · Discuss the question as a class.
- Then ask Do you think the impact of foreign imports on this culture is mostly positive or negative? Why?

Grammar

Suggested	10-15	Your actual	
MACTION SINCE	impressions	teactivity titter	

 Review that a transitive verb such as kick, lift, or avait needs a direct object to complete its meaning. Then call on a student to read the bold statement about transitive phrasal verbs.

- Focus on separable phrasal verbs. Have a volunteer read the bold statement about direct object nouns and the example sentence. Ask What is the direct object noun in this sentence? (CDs) Point out that the direct object noun can appear before or after the particle.
- Then have a volunteer read the bold Be Carefull statement about direct object pronouns and the example sentence. Make sure students understand that when the direct object of a separable phrasal verb is a pronoun, it must come before the particle.
- Tell students to skim the list of separable phrasal verbs in the box. Elicit additional example sentences. Make sure students place the direct object noun or pronoun correctly.
- Read aloud the bold statement about separable vertes that are always separated and the example sentence. Have students skim the list of phrasal verbs that are always separated. Then elicit additional example sentences, making sure students place the direct object noun or pronoun before the particle.
- Finally, focus on inseparable phrasal verbs. Have students read the bold statement and the example sentence to themselves. Ask What is the direct object in the sentence? (customers) Have students notice that the direct object must appear after the particle.
- Tell students to skim the list of inseparable phrasal verbs in the box. Elicit additional example sentences, making sure students place the direct object after the particle.
- Create a chart on the board, following the model below:

	Phrasal Verbs	
Separable	Always separated	Inseparable

Have students copy the chart, or print out and distribute copies from ActiveTeach. Have pairs fill in the chart with the bold phrasal verbs from the Grammar Snapshot. Then bring the class together to go over the answers. (separable: try on, check out, try out, turn on, give up, take up; always separated: talk into; inseparable: come across, count on) Have students change the sentences with separable phrasal verbs to the opposite format. For example, try a shirt out \rightarrow try on a shirt.

Note: Remind students that definitions of separable, always separated, and inseparable phrasal verbs appear in the Appendices on pages A4 and A5.

Management

Graphic Organizers
 Inductive Grammar Charts

Grammar Practice

Suggested	5-10	Your actual
teaching Sime:	minutes	traching time:

- Before students do the exercise, have them skim the phrasal verbs and determine if they are separable or inseparable. (separable: 2, 3, 5, 6; inseparable: 1, 4) Remind students that with separable phrasal verbs, the direct object pronoun must come before the particle. Tell students to use the correct verb form in each sentence.
- Have students complete the exercise individually and then compare answers with a partner.
- · Bring the class together and go over any questions.

NOW YOU CAN

Suggeited	15-20	Your actual leaching time
CEAUTION DALE	minuter	internet and an include

A Notepadding

- To introduce the topic, have students scan the photos and identify what they see. (a couple dancing; a Muslim woman in a store looking at a poster advertising jeans; a woman practicing yoga; an advertisement for Coca-Cola) Ask Which of these things from foreign countries or cultures do you come across?
- Then have students work individually to list examples on their notepad. Ask Who included an Other category? What categories did you add?

B Pair Work

- Have pairs discuss the statement and questions, referring to their notes.
- Then bring the class together and ask students to name products or traditions from their country that they think would have a positive impact on other countries.

💷 Use the Grammar

 Call on volunteers to read the statements about the future cultural impact of globalization. Then have students share their opinions about these statements. Encourage them to use phrasal verbs in their responses.

Project: Photocopy and distribute the following survey questions. Have pairs use them to find out more about the impact of foreign imports on their culture. Tell students to interview five people.

- What foreign imports play an important role in your life?
- What foreign imports do you think have a negative impact on this culture?
- What product or tradition from this country do you think would have a positive impact on other countries? Why?
- How could we try to market this product or tradition to other countries?

Then have pairs summarize the information in a presentation to the class.

EXTRAS (optional)

- Grammar Booster
- •Workbook: Exercises 3-5
- MySummitLab: Lesson 1

Grammar Practice. Complete each statement, using a form of the phrasal verb with the pronoun it or them. Pay attention to whether or not the phrasal verb is separable.

- Although only a small minority of the population can read English, English words are visible everywhere. You often (come across) come across them on signs, product advertisements, and even clothing.
- Tai chi has become really popular in this country. Even my eighty-year-old great-grandmother has (take up) taken if up 1
- For the governments of some countries, the benefits of globalization are not so clear. It may not be easy to (talk into) tals them into dropping trade tariffs.
- Because many young adults have tremendous economic power, many fashion companies develop marketing campaigns that (go after) go after them exclusively.
- A common marketing technique is to hand out free samples of new products at international trade fairs so people can (try out) try them out
- Many parents feel that certain songs express a negative social attitude and worry that their children will (pick up) pick if up just by listening to the songs.

NOW YOU CAN) Describe the cultural impact of foreign imports

Notepadding. On your notepad, list examples of things from foreign countries or cultures that you come across often

Foods you eat:

Music you listen to:

Home furnishings:

Clothes and accessories you buy:

TV programs or movies you watch:

Other:

Pair Work. Discuss whether the items you listed have had a positive or negative impact in your country. Of the things that are a part of your life, are there any that you would be willing to give up? Which products or traditions from your country do you think would have a positive impact on other countries?

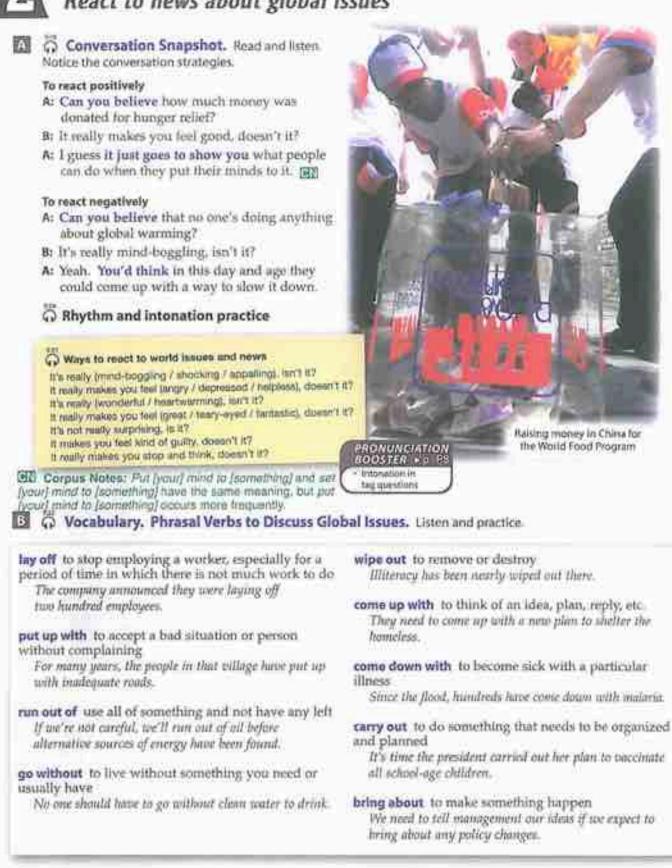
Use the Grammar. Do you agree with any of these statements about the future cultural impact of globalization? Explain. Try to use phrasal verbs when you can.

"Globalization will lead to the creation of one global culture as people give up local traditions."

> "Because of globalization, people will imitate the shallow, negative values they pick up from foreign movies. TV shows, and eds."

"Thanks to globalization, people around the workf will take up the best aspects of each other's cultures while still retaining their own."

GOAL React to news about global issues



Rhythm and intonation practice

Supproted :	5	Your actual
leaching time	minuteri	Deaching time:
the strength strength	and a second second	Country America

🔯 😡 Conversation Snapshot

anguagedownload.ir

Suggested	10	Your actual
teaching time:	minutes	teaching time:

These conversation strategies are implicit in the model: • Use Can you heliev....? to indicate shock or

- disapproval.
 Use It just gets to show you to make a point.
- Begin a statement with You'd think to indicate
- dissatisfaction with a current situation.
- Direct students' attention to the photo. Have a volunteer read the caption. Then ask: What are the people doing? (putting money into a container)

What do the words on the container say? (Walk World) What type of event in thin? (probably a walk-a-thon)

- Have students read and listen to the conversations. Then ask:
 - What is the first conversation about? (how much money was donated for hunger relief) Why does Student B react positively? (because a lot of money was donated)
 - What is the second contersation about? (lack of efforts to stop global warming)
 - Why does Student B muct negatively? (because no one's doing anything about it)
- On the board, write glabal worming hungar. Ask What are some other glabal issues? (Possible answer: AIDS)
- Finally, have students listen to Ways to react to world issues and news. With the class, determine which expressions are positive or negative and which expressions could be used to react either positively or negatively. See the Pronunciation Booster, pages P9 and P10, for intonation in tag questions to anticipate agreement or expect an answer.
- Ask students to find two of the ways to react in the Conversation Snapshot. (line 3: It really makes you feel good; line 8: It's really mind-boggling) Ask volunteers to reread these lines, replacing the expressions with different ways to react from the box.
- Call students' attention to the conversation strategies highlighted in the model.

Language note: Mind-boggling means hard to believe. Something that makes you feel tory-eyed makes you feel emotional and ready to cry.

- Have students repeat chorally. Make sure they:
- use rising intonation for Can you believe in each conversation.
- use falling intenation for It nully nukes you feel good and It's really mind-boggling.
- o use rising intonation for doesn't it? and but't it?
- = use emphatic stress for this in this day and age.

B 😡 Vocabulary

Suggested	10	Year actual
leaching time:	minutra	leaching time:

- Have students skim the Vocabulary and note phrasal verba they are less familiar with.
- After students listen and practice, bring the class together and answer any questions about the definitions. Point out that the following phrasal vertes are separable: lay off, wipe out, carry out, bring about. The rest of the phrasal verbs in the Vocabulary are indeparable. If necessary, refer students to the Appendices, pages A4 and A5, for complete lists of separable and inseparable phrasal verbs.
- Have pairs use the phrasal verbs to create additional sentences about global issues. Assist as needed.
- Have students listen and practice again.

• Vocabulary-Building Strategies

LESSON PLAN

Vocabulary Practice

Suggested	S-ID	Toor actual	
tracking time:	memiles	teaching time:	
		and the second second second	_

 Direct students' attention to the logo behind the text. Ask:

What does this logo stand for? (the United Nations) What do you know about the United Nations?

Then have a student read the title. Ask What does UN stand for? (the United Nations)

 Have students do the exercise individually. If necessary, refer them to the Vocahulary on page 114 to review phrasal verbs to discuss global issues. Then have students compare answers with a partner.

Culture note: The United Nations (also called The UN) is a global organization that includes most of the countries in the world. Set up in 1945, following World War II, it promotes international peace and security as well as economic development. Its headquarters are in New York City.

Project: Have pairs look up the UN on the Internet and tead about other projects that the organization is involved in, such as education, environment, health, human rights, or technology. Tell students to choose one project and write a paragraph about it, using phrasal verbs where appropriate. Have pairs share their paragraphs with the class.

Vocabulary Practice

Suggested	510	Your actual	
teaching time:	minutes	Teaching time:	

- Ask a volunteer to read the tille. Clarify that lap ..., nin firmste means make use of or take advantage of them. Ask Why might a drug discovery plan tap rain farests? (to look for new sources of drugs)
- Have students work individually to complete the sentences. Then have them compare answers with a partner. Circulate and assist as needed.
- Being the class together and call on students to take turns reading the completed sentences.

NOW YOU CAN

Suggested	15-15	Your actual
traching time:	minutes	teaching time:

- · Have students read the newspaper clippings.
- Refer students to the Conversation Snapshot on page 114 to review reacting to news about global issues.

 Role-play a conversation with a more confident student. Play the role of Student A and react to an issue with the expression Can yea believe ...? For example, Can you believe the potential dangers of greenhause emissions? It is not necessary to have a complete conversation but only to get the activity going.

Use the Conversation Strategies

- Then have pairs role-play their own conversations, alternating roles so that each student plays the role of Student A.
- Reinforce the use of the conversation strategies; for example, make sure students appropriately express shock or disapproval with Can you believe?
- Ask volunteers to present their role plays to the class. After each presentation, ask the class Who has a different reaction to this issue? What is it?

Discussion

- Have students skim the list of world problems in the box. Then have the class brainstorm ways to address these problems. Encourage students to indicate as well what is already being done to deal with the problems.
- Then ask additional discussion questions: Which of these problems is common in this country? What is the country doing to resulte the problem? Why is it important for different countries to work together to resolve these problems?

· Conversation Prompts

Option: [+10 minutes] For homework, have students skim an English-language newspaper, either in print or online, for articles that deal with world problems. Tell students to write down four or five article titles and share them in class. Hint: Tell students to reread the titles of the newspaper clippings for appropriate topic ideas.

Challenge: [+15 minutes] Have students road the list of world problems and then choose one that they feel particularly strongly about. Tell them to write one paragraph describing what countries should do on the national level to deal with the problem and one paragraph describing what countries should do on the international level. Have students share their ideas with the class.

EXTRAS (optional)

- Pronunciation Booster
- Workbook: Exercises 6-7
- MySummitLab: Lesson 2

Vocabulary Practice. There are some errors with phrasal verbs in the article. Make corrections.



In order to assist local nospitals in their battle iganit assist malnutition, the UN World Food Program is carrying theorem operations, out in the southern region, where thousands of children have been going with proper food or without sanitary conditions. The temble hardship there children have had to pation with is the testift of up notherne powrity brought to by origoing drought, about conditions and the increasing number of people who have been recently (aid enviry in the region, off) because of factory closings. The poorest and most isotneed families have run-away of money to buy, out the stapies they need to feed their children. The program has come down with a plan to provide up immignicy rations to these families. Vocabulary Practice. Fill in the blanks with appropriate forms of phrasal verbs from the Vocabulary on page 114.

Drug Discovery Plan to Tap and Help Rain Forests

In Madagetcar, off the coast of Africa, as farmer²¹¹¹¹ OULO stable rand, they burn and destroy the rain forests to make more room for farming if action is not taken. Madagescar's rain forests will soot be^{W(p)add} CUI

A team of international scientists have the up with interesting idea to holp save the forests. Led by researcher Patricia Wright, they are currently negotiating agreements with local government officials to ^{Carry} our research in the area tomogh a program called "The Drug Discovery and Biodiversity Program." The program will study local traditional hearing methods hom a scientific pont of view Researchers believe the can tomsts of Madagatice may be home to sources of new orags that will light the numerous messes instmitters of people clover apply year, such an materia, ADS, and even the common cold. They are confident their plan will be to be a sources of new plan.

Information vource: http://news.nationalgeographic.com

NOW YOU CAN React to news about global issues

Use the Conversation Strategies. Read and react to each newspaper clipping about global problems. Use the Conversation Snapshot as a guide. Start like this: "Can you believe?"

Philippine Authorities Concerned about New Outbreaks Hundreds of people have conw down with malatis in Mindanao, causing authorities to increase their recent mosquito eradization campaign and further restrict travel there

Leaders Agree to Do More to Fight Poverty World waders gathered in Mata this week to come up with a plan to stamp out poverty by the end of the decade, while protestars fought with police outside. Study Warns of Global Warming Threat By 2050, more than a million species of sumals and plants will have been wiped out became or name temperatures caused by givenblours eminipiers, according to a new study carried out by compression backgost Chins Themas

Scientists Concerned about South Asia Smog

A vast blanket of pollution stretching across South Asia, brought about by breaknack economic growth, is multipling rainfall patterns and putting the health of hundreds of thousands of people at risk.

Famine Sends Thousands into Refugee Camps

A catastrophic drought that has forced more than four mitton people to go without adequate food is filling United Nations refugee camps to capacity.

EDiscussion. What do you think could be done to address some of the following world problems? Use phrasal verbs if you can.

hunger	pollution	Wat	destruction of the rain forests
poverty	lintenacy.	disease	global waiming

languagedownload.ir

GOAL

Discuss the economic impact of globalization

Reading Warm-up. Are people in your country generally advocates or critics of globalization? Why is that?

Reading. Read the article about economic globalization. Which view do you agree with?

GLOBALIZATION Experts Debate Pros and Cons

Over the past levi decades, more and more countries have opened up their markets. increasingly transforming the world economy into one free-flowing global market. The guestion is. Is economic globalization good for all 7

According to the World Bask, one of its clife! proponents, economic plotentation has helped reduce poverty in a large number of developing countries. If one study that shows increased prosperity contributing to improved education and onger life expectancies in fiverny-foor developing rountries as a result of integration of local economies into the world economy. Home to some three billion people, these twenty four countries have seen inexities increase at an average rate of five percent-compared to two percent in developed countries.

Globalization advocates claim economiesin developing countries will benefit from mere opportunities for small and home-based businesses. For example, small farmers in Brazil who produce cashew nots that would previously have sold only in local open-air markets can now promote their goods worldwide via the Internet.

Critics take a different view, believing that inconomic globalization is actually widening the

information sources: http://econ.worldbank.org and http://news.bbc.co.uk

The People Weigh In

The Pew Global Attitudes Project surveyed more than 18.000 people is furly-four constities. Malorities in all countries took a favorable view of growing referentional Hade and Business ties. Faster communitation and traivel the growing availability of larvign radium, and the wide waivery of products were cited as benefits.

dap between the rich and poor. A study carried out by the U.N. sponsored World Commission. on the Social Dimension of Globalization shows: that only a few developing countries have actually benefited from integration into the world economy and that the poor, the illiterate, unidolled workers, and indigenous people's have been left behind. Furthermore, they maintain that clobalization may ultimately threaten emerging businesses. For example, Indian artisaos who currently seem to benefit from globalization because they are able to export their products may soon face stiff competition that could pot them out of blainess. When large scale manufacturers start to produce the same goods; or when superstores like Wal-Mart move in these small businesses will not be able to keep up and will be crowded out.

One thing is certain about globalizationthere is no turning back. Advances in technology combined with more open policies have already. created an interconnected world. The challenge now is finding a way to create a kind of globalization that works for the benefit of all

On your ActiveBook disc: Reading Glossary and Extra Reading Comprehension Questions

	SELT HAPPENDUG	THINK IT'S GOOD FOR THE COUNTRY	
		1.144	
Masi		13	
AND MA	12-1	- 601	
Odragfade-th	10	100	
North Arts		133	L
Baff		- 71	P
Eulis:	- 42		li
Citieda.	19	15	
Olia	11		
Central Republic		34	l
Ind			
113169	1.00	1.84	U
Other	144	1411-04	
Grant	Ju.	15	
MARTINE	- 101	1	
Gampingla'	- 54	11	s
The state			ł
http	- 65	- 61	
11300-54	0.0	1.1.1	
and the second se	- 21	75	l
Tale:	11	and the second sec	ł
NUICIAN	11	102	1
Japan		22	
Railes.	181	(62)	ş
Kettyp -		22	ľ
THE ALL			
Mai	77	1	l
Man	- 117	101	l
Highla	- :0	35	P
Soletan .	- 1 M	11	
Pttta	- 49.5	(B)	
HOARDS:	- N -	10	
Posani	- 21	- 71	l
High .		14	
beneast		12	
State James		16	
Seeth Alter	. 49	88	
Sauthines.	121		
Tantória	- 52	87	
liny.	1512		
	63	15	
Plante.	7.564		
thist time.	- 67	78	
the walling	841		
iliteilin: Venteri	- 6	45	
line til gen	-12/	- M	
a second s	the second s	nen intervier	1

Summarize Ideas. Discuss these questions.

- According to the article, what are the two opposing views of globalization? What examples are given to illustrate each view? Can you give other examples?
- According to the survey, in which countries were people the most and least enthusiastic. about globalization? What are the main reasons people felt positive about globalization in the survey?

Activate Prior Knowledge. Take the survey and compare the responses in your class. What percentage of the students checked each box? Share your opinions and support your ideas with specific examples.

Do you see the following effects of globalization networing in your country " Do you think they re beneficial?	there it accurring	11mmette bonemciali
1. Stowing bade and business ties	1	
2. Fasher communication and travel	8	
L: Growing availability of foreign culture	THE OWNER	
 Wide samety of products from different parts of the world 	10	D

Reading Warm-up

anguagedownload.ir

Suppested		Your actual
purching time:	minutes	teaching time:

 Before discussing the questions, make sure students understand that an advante is a supporter. Call on different students to share their opinions. If there are disagreements, encourage students to further explain their points of view.

Reading

Suggested	10	Your actual	
Working time:	minutes	teaching time	

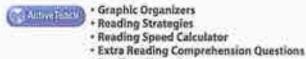
. Draw the following churt on the board:

Economic C	Iobalization
Pros	Cons

- To introduce the topic, invite students to predict the pros and cons of economic globalization that will be discussed in the article. Write these in the chart. You may also print out and distribute copies from *ActiveTeach* for students to fill out individually.
- Have students read and listen to the article. As they read, tell them to draw plus signs (+) next to the pros and minus signs (-) next to the cons.
- Have students look at the chart on the board to see if the class expressed any of the same prox and cons that were discussed in the article. Then have volunteers fill in the chart with any additional pros and cons from the article. (pros: Poverty has been reduced in a large number of developing countries. Prosperity has increased, contributing to improved education and longer life expectancies. Small and home-based businesses will benefit from new opportunities, cons: The gap between rich and poor has widened. The poor, the illiterate, unskilled workers, and indigenous peoples have been left behind. Emerging businesses may be threatened by stiff competition that could crowd them out.)
- Ask According to the article, what is certain about globalization? (There is no turning back—an interconnected world has already been created.) What is the challenge? (to find a way for everyone to benefit)

- For an explanation of a survey on attitudes toward growing international trade and business lies, have students read the box labeled. The People Weigh In. Make survey students understand that the numbers in the survey are percentages of each country's population. Then tell students to find their country on the survey. Ask Are you surprised by the percentages listed next to your country? Why? Why not?
- Have students read and listen to the article again.

Challenge: [+10 minutes] Have students use the answers to the following questions as the basis for a class discussion: Do you think that it is possible for everyone to bandit in the competitive global world? Why? Why not? Then have students speculate about what can be done to ensure that globalization works for the benefit of the most people possible.



Reading Glossaries

Summarize Ideas

Suggested	5-10	Your actual
leaching time:	maturities	Inaching time
contraction of the second second	- HARRING COLORAD	transforming doubter i

 Discuss the questions as a class. After students answer the questions in the second item, have them speculate about the countries in which people were least enthusiastic about globalization. Ask Why do you think they were not enthusiastic?

Activate Prior Knowledge

Suggested	5-10	Yoor actual
traching time:	triittubes'	telaching tenie:

- Have a volunteer read the items in the survey. Then have students take the survey individually.
- Bring the class together and have students share their opinions. Encourage them to support their ideas with examples.
- Then determine the percentage of students that checked each box.

Option: [+15 minutes] Have students ask five people the survey questions and bring the results to class. Then combine the results of all the respondents and calculate percentages. Ask Are the percentages for the first question close to the percentages for your country in Exercise B? If not, why do you think the percentages differ?

I Q Vocabulary

Suggested	5-10	Your actual
leaching finte	monutes	Teaching Sime:

- Have students skim the economic terms. Then have them listen and practice.
- Elicit example sentences for employment rate, income, and imports. Clarify meanings as needed.
- Then call on students to use the different economic terms to make statements about their country. For example, The standard of living in this country is improving rapidly.
- Then have students listen and practice again.

Vocabulary-Building Strategies

C Listening

Suggested	5	Your actual	
teaching tirm	ttsittuties -	teaching time:	

- Explain that each of the four conversations illustrates one of the economic terms from the Vocabulary.
- Have students listen to each conversation and then write the economic term from the Vocabulary. Have students listen again to check their work. Go over the answers as a class.
- Then ask pairs to create a statement summarizing the situation described in each conversation. Have pairs share their statements with the class. (Possible answers: 1. The unemployment rate has gone up since the factory closed. 2. The standard of living in the country they visited was very low. 3. Imports are cheaper than local products, but foreign beef treated with growth hormones may not be safe, 4. An investment in horse farms in Ireland can make a huge profit.)

Language note: Students should be able to complete the exercise without understanding every word. You may want to share the following definitions if students ask about specific expressions. How come is a question format that means why. Stick with something means continue to support something. Go in on something means participate in something.

Option: [+10-15 minutes] Assign pairs one of the economic terms from the Vocabulary. Have them create a conversation illustrating the term, using the conversations in Exercise F as models. Remind students not to include the actual term in their conversation. The class will try to guess the terms when pairs present their conversations.

AUDIOSCRIPT

For audioscript, see page AS13.

NOW YOU CAN

Soggested	10	Your actual
teaching time:	meater	teaching time:

· Discourse Strategies

A Notepadding

- Have a volunteer read the list of international companies. Ask Are there any companies you've never heard of? Have students explain what each company does.
- Then have students list three foreign companies that do business in their country—either companies on the list or their own examples. Have students list the company's products and then summarize the general response of the public to the companies or their products.

Culture note: HP is one of the top four oil companies in the world. <u>Coca-Cola</u> is a U.S. carbonated cola soft drink that has the most famous trademark in the world. <u>Daewoo</u> is a leading South Korean international trading company specializing in chemicals, textiles, metals, and steel. IKEA is a Swedish retailer that specializes in affordable home furnishings. <u>Nestle</u>, headquartered in Switzerland, is the world's largest food and beverage company. Sony is a Japanese electronics corporation, one of the world's largest producers of consumer electronics. <u>Starbucks</u>, headquartered in the United States, is a very popular chain of coffee shops. The Gap is a popular U.S. clothing store. <u>Yolkswagen</u> is a German automobile manufacturer, one of the world's four largest car producers.

Discussion

- Ask volunteers to read the statements. Then invite students to share the benefits or problems created by the foreign businesses or products they listed in Exercise A Notepadding.
- Take a poll. Ask Do you think globalization is good or had for your commy? Then call on individual students to back up their point of view.

Challenge: [+15-20 minutes] Have students think of the most popular foreign product or company in their country. Tell them to write a paragraph describing the impact it has had on the country's economy. Then have students read their paragraphs to the class. On the board, write the name of each product or company that students discuss. Encourage students to comment on each other's choices. Then take a vote to see which is truly the most popular product or company.

(EXTRAScontional)

- Workbook: Exercises 8–10
- MySummitLab: Lesson 3

(E)

IEEE Corpus Notes: Make an investment is a frequent collocation. For example, You've made a wise investment. The preposition in frequently follows investment. For example, private investment in inner office.

O Vocabulary. Economic Terms, Listen and practice.

standard of living level of wealth, constort, and access to goods Many hope globalization will raise the standard of

living in developing countries.

investment money put into a company or business in order to make a profit and make a business successful The World Bank believes that foreign investment will benefit local economies.

employment rate the percentage of people who have jobs

unemployment rate the percentage of people who don't have jobs

Advocates of globalization cite an increased employment rate in countries that have been integrated into the world economy. Critics, however, worry that the unemployment rate will, in fact, increase. income money earned from work or investments wages money paid according to the number of hours worked

The World Bank reports that on average, incomes have improved in developing countries, but critics complain that inadequate wages are keeping the poorest people stuck in powerty.

imports products brought to one country from another to be sold

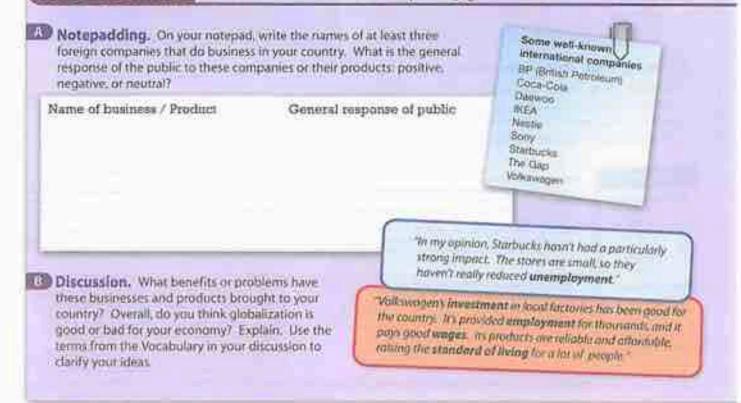
exports products sent from one country to another to be sold

The promise of globalization is that old protective barriers against trade will give way to a freer flow of imports and exports.

G Listening. Listen to Activate Vocabulary. Listen to the conversations. After each conversation, determine which economic term from the Vocabulary best describes the topic of the conversation. Listen again if necessary.

Conversation 1:	unemployment rate	Conversation 3:	imparts (or exparts)
Conversation 2:	standard of living	Conversation 4:	investment

NOW YOU CAN Discuss the economic impact of globalization





- . Which entries indicate that the word can be used as a part of speech other than a verb?
- Which two verbs are appropriate for formal use? surpass yoursell, utilize

speech other than a verb? neutral

- dominate, maximize, neutralize, utilize
- · Which entry includes an antonym (a word that means the opposite)? maximize

neu-brai-ize Contra land a [11.5 to present something from basing any effect. The Others managed to renarralize the other seam's defense. 2 increasion to make a substance chemically increase. This fertilizer materializes the saits in KEY dom-i-nate / dama,net/ 8, 1 [1.7] to control someone or something, or to have more power or importance than them. Movie directing is a profession dominanted by men. Grammar Godne New Orleans dominated throughout the gume, 2 (1.T) to be CI countable the most important feature of something. The marder trial the roll 3 a word meaning to kill someone, aspecially an itti **Uncountation** has dominated the neuri this week. 3 [T] to be larger or more contry in a war, used when you do not want to say "kill" 112 intraviative: noticeable than anything else in a place or situation: A pair of red-and-gold boots dominated the display —-dominating "domo.nonon" od). — domination /.domo.net[co/ n. [U] directly: Generament forces neutralized the rebeis, 4 to make **Transilium** a country or population number, in war -neutralization (4.7) intransitive or /mutraia/zerfan/ e. [U] PRODUCT. mag.i-mize / markes.mass/ a [T] 1 to increase something as much as penalitie. We used to look at how to warsing our cost field. Diamonds are gut to maximize the same's beauty. 2 to curse on a special part of a weaper on a sur-pass /w/pes/ n IT: 1 to be even botter or greater fian seminone or simulting else: In 25 years, China will likely surpose the U.S. on the world's largest market. I surpose expectations/hopes/streams (- so better than you had Parts of Eponch deribect/ver index. ADJ-W/W expected, hoped etc.) 2 curpases yourself comesa to do comething even better than you have ever done before Scenert has curpared denself with his latest need. comparer servers so that it becomes as big as the screen TRUE HI -maximization /,ms/sama'zerjan' n. [CT-complex ÷ unity SALSING COM. o-til-lze /'yudi.ami n [7] runnan to me minishing for a particular purpose. The old fire statistic could be utilized as a theater — utilizable any. — utilization / yudi > mijon' n. [0]

Escerpted from Longman Advanced American Dictionary © 2007

languagedownload.ir

Word Skills

Suggested	10	Your actual	
tracking time:	minutes	leaching time:	
	and the second sec		_

A G Listening

anguagedownload.ir

Suggested teaching time:	10 minutes	Your actual teaching time:	
-----------------------------	---------------	----------------------------	--

. To introduce the topic, ask:

- What is the top language for international communication today? (English)
- Do you know what used to be the top international language? (French)
- What language do you think will be the top international language in the future? (Possible answer: Chinese)
- Why do you think it's important to be able to communicate in the top international language?
- Have students listen to the four speakers. Then have students listen again. Stop after each speaker and have students summarize his or her opinion.
- . Go over the answers as a class.

Option: [+10 minutes] Ask individual students Why are you taking this English class? Write their responses on the board and have students compare reasons. Then ask Are you concerned about perfecting your accent in English? Why? Why not?

AUDIOSCRIPT

For audioscript, see page AS13.

· Listening Strategies

🚺 🖓 Listening

Suggested	5-10	Your actual	
teaching time:	investes	teaching time	

- Tell students to read the statements. Then have them listen again and match each speaker to the most appropriate statement.
- Have students compare answers with a partner. Then ask:

Which of these statements might you make? Why? Which speaker do you disagree with most? Why?

- Have students look at the Key. Review the different terms by asking the following questions:
 - What are countable nouns? Give an example. (nouna that you can count: man, idea, machine)
 - What are uncountable nouns? Give an example, (nounsthat you cannot count: knowledge, furniture, water)
 - What are transitive verbs? Give an example, (verbs that require a direct object to complete their meaning: hold, sell, write)
 - What an intransitive verbs? Give an example, (verbs that do not require a direct object to complete their meaning: arrive, fall, sleep)
 - What are some examples of verbs that can be transitive or intransitive? (leave, move, wash)
- Have students work individually to answer the bulleted questions. Then have them compare answers with a partner.
- Ask:
 - Which entries include a noun form? (dominatedomination; maximize-maximization; neutralize-neutralization; utilize-utilization) Which nouns are countable and which are uncountable?
 - (The nouns are all uncountable.) Which metrics include an afficience (dambasis
 - Which entries include an adjective form? (dominatedominating; utilize---utilizable)

Option: [+10-15 minutes] Have pairs look in an English-language dictionary and find examples of entries that include the different items in the Key. Have students write down these examples or bookmark them in the dictionary to share with another pair.

Challenge: [+5-10 minutes] Have pairs write five sentences, using verb, noun, or adjective forms of the dictionary entries. Circulate and assist as needed.

Word Skills Practice

Suggesteet	3-10	Your actual
muching Ume	10000000	feaching time

- Have students do the exercise individually. Tell them to refer to the dictionary entries in Exercise C to complete each sentence. Remind students to think carefully about the context to decide what part of speech is needed in each sentence.
- Teil pairs to compare answers. Then bring the class together and call on students to identify the part of speech of each word they wrote. (1. maximize—verb; 2. domination—nour; 3. utilize—verb; 4. surpass verb; 5. neutralize—verb)
- Reread item 5 and then elicit names of countries where English is used because the populations speak different languages. If necessary, give as examples india and several countries in Africa, including Ghana, Nigeria, South Africa, and Zambia.

NOW YOU CAN

Suggested	15-20	Tour actual
leaching time:	minutes	tracking time:

Frame Your Ideas

- Have a student read the items in the survey. Clarify meanings as needed. Elicit ideas for item 10, other English skills. For example, reading original Englishlanguage literature.
- After students complete the survey individually, have them compare answers with a partner and give reasons for their choices.

B Discussion

- Ask volunteers to read the statements. Encourage students to find the words from the dictionary entries in Exercise C. (statement 1: surpassed, statement 2: dominate, statement 3: neutralize)
- Invite students to respond to the statements. Ask for a show of hands to determine which statement most students agree with.
- Then have the class answer the question about the changing use of English.

Express Your Ideas

- Have students read the questions and make some quick notes. Tell students to refer to the skills in Exercise A Frame Your Ideas and to think about the
- opinions presented in Exercise B on page 118 for ideas.
 Then have students write one to two paragraphs to
- Then have students write one to two paragraphs to answer the questions.
- If possible, have students read their paragraphs to the class. Otherwise, collect the papers and give students individual feedback.

Option: [+15-20 minutes] Repeat the question from Exercise B Discussion: How do you think the use of English as an international language will change over the next fifty years? Have students write a paragraph answering the question. Encourage them to use the dictionary entries from Exercise C on page 118 where appropriate. Collect student writing and give individual feedback.

EXTRAS (optional)

- Workbook: Exercises 11-13
- MySummitLab: Lesson 4

E

Word Skills Practice. Use the dictionary entries to find words to complete each sentence. Use the context of the sentence to determine the appropriate meaning and the correct part of speech.

- The import-export company enrolls all new employees in an intensive English program designed to maximize the amount of time they are exposed to written and spoken English.
- Some have argued that the domination of world communication by the English language has induced the use of other languages.
- Language experts point out that students of English are more likely to utilize their English skills to speak with other non-native speakers than with native speakers.
- With approximately 100 million Chinese Internet users, it's not surprising that six of the world's top 20 mest popular websites are in Chinese and that the number of websites in Chinese will soon surpass the number in English.
- In some countries with populations who speak different languages, English is used to any arguments about which language to use in government and business transactions.

NOW YOU CAN Discuss the role of English in international communication

Frame Your Ideas. Complete the survey. Rate how important each English skill is to you, with 1 being very important, 2 somewhat important, and 3 not important. Then compare and explain your answers with a partner.

English Skills	Importance
1. understanding the customs of the U.S., Britain, Australia, or other English-speaking countries	1 2 3
2. sounding like a native speaker	4 2 3
3. watching movies or TV without subtitles in one's own language	1 2 3
4. being able to participate in business meetings and other business communication	1 2 3
5. reading academic journals and writing papers	1 2 3
6. functioning socially, such as meeting people or knowing how to be polite	1 2 3
7. expressing opinions precisely	1 2 3
8. being able to travel easily in English-speaking countries	1 2 1
9. teaching English to others	1 2 3
10. other	1 2 3

Discussion. Do you agree with any of the statements below? How do you think the use of English as an international language will change over the next fifty years?

"English will soon or surpassed by another language as the number one international language in the world."

The use of English as an international language is a reflection of how the United States and Britain dominate the world economically and culturally. If that changes, English will decline as an international language. "Using English is actually an excellent way to neutralize any difficulties in International communication."

Express Your Ideas. On a separate sheet of paper, write about the importance of learning English in your life. What role do you hope English will play in your life? What are your goals? What do you plan to do to achieve them? Then share your ideas with your classmates.

Writing: Express your point of view on the impact of globalization

Persuasion

When you write an essay to express a point of view, you are trying to persuade your reader to consider, and possibly share, your opinions.

- Present your point of view. Introduce the topic and focus of your essay by including a thesis statement. Acknowledge that there are other ways to see the issue.
- Support your point of view. Develop your ideas by presenting information, facts, examples, and explanations that support your ideas. Including opposing opinions can help make your own views clearer. Each paragraph should have a topic sentence.
- Summarize your main points, Summarize and restate the thesis in another way.
- Prewriting. Generating Ideas. Read the quotes on page 110 again and choose one. First on a separate sheet of paper, paraphrase the point of view expressed in the quote. List what you think are some of the pros and / or cons of globalization as they relate to that point of view. Then choose one or two other quotes and do the same.

- There are many people who heat that globalization is cousing more problems than it is solving. However, I agree with former US president Bill Clinton when he says that it cannot be stopped. We need to accept globalization as a reality of the world today and learn to make it work for everyone.
- Some, such as Queen Noor of Jordan, worry that globalization speeds up the spread of eoclial, ecological, and medical problems. This may be true. However, these global problems existed before globalization as well. I believe that more open borders and increased international cooperation make it mailer for nanota to fight these problems more effectively.
- Giobalisation has its good points and bad points, but it's here to stay Overall. I believe that the advantages it provides far outweigh the problems. If people cooperate to make it work, we can create a better world.

Who seeds Mair

Point of View? disclaration accounting the speece of strong decoments, det also spreaches graduit produced.
Point Cons.

Alexan angentementan dar James Annanan Zanan dar arrenativ to arrena forwaren. Can ment person's mendes mens arrently. Nak decemen recent pour decemen preserve

Writing. On a separate sheet of paper, write an essay on the impact of globalization. Use the ideas you generated in Prewriting.

- Peer Response. Read a classmate's essay. Check if your response to each question is yes. If your response is no, explain your reasons.
 - Does the introductory paragraph have a clear thesis statement?
 - Does the writer include opposing arguments?
 - Do the body paragraphs of the essay make persuasive arguments to support the writer's point of view?
 - Does the concluding paragraph summarize the writer's point of view clearly?
 - Do you have any suggestions for the writer to improve the essay?

Ways to discuss opposing arguments

To paraphrase

Queen Noor thinks (OR believes) that globalization has some advantages. However, ł

Bit Clinico states that globalization cannot be stopped. However,

According to Bill Gates, globalization in an exciting development. However,

To concede

It can be argued that globalization incluses global problems. However, ...

It is true that the poor are getting poone. However,

Of course, globalization needs to work for everyons. However,

Writing

Suggested	20-25	Your actual	
traching time:	minutes	teachivig sime	

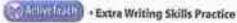
Persuasion

- To introduce the topic, remind students that they discussed the cultural impact of globalization on page 113 and the economic impact on page 117.
- . Write on the board:

Gultural impact < prox Economic Impact < pres

Have students brainstorm some of the pros and consthey discussed in the leasons for each topic.

- Invite a student to read the explanation for Permusion.
- Invite another student to read step 1. Then ask students to look at the first example to the right. Ask What is the topic of the essay that this paragraph is introducing? (globalization) What is the thesis statement for the essay? (We need to accept globalization as a reality of the world today and learn to make it work for everyone.) What is the essay going to try and persuade the reader about? (That we need to make globalization work for everyone.)
- . Invite a student to mad step 2. Then ask students to look at the second example to the right. Ask Who expresses an opposing view in this paragraph? (Queen Noor) How is it an opposing view? (She presents some problems. The writer presents a benefit.) What language does the writer use to show that he or she is going to present a different view? ("This may be true. However,") What is the topic sentence of the paragraph? (The first sentence. It presents a point of view that the writer then argues against.)
- Invite another student to read step 3. Then ask students to look at the third example to the right. Ask How does the concluding paragraph summarize the main point of the essay? (It states that, even though there are disadvantages to globalization, there are more advantages, and that we can cooperate to make it work.)



A Prewriting

- * Ask students to look at the quotes on page 110 and choose one each thinks might help him or her write the essay.
- Ask students to take notes in the same style as shown. in the example on page 120. They should write the name of the person and summarize the person's point of view in their own words. Invite a few students to share their notes with the class.
- . Then ask students to work in pairs to brainstorm a list of pros and cons for the point of view they have. chosen.

Option: [+5-10 minutes] Divide the class into groups and assign each group one or more quotes from page 110. Ask each group to work together to put each quote into their own words. Then ask each group to present that person's point of view to the class, without using the quote.

B Writing

- · To help students begin, refer them to the example introductory paragraph. Remind them to make sure they have a clear thesis statement that presents their point of view by stating both the topic and the focus of their essay.
- Remind students to support their point of view by presenting information, facts, examples, and explanations.
- · Call students' attention to the Ways to discuss opposing arguments. Encourage them to use this language in their essays.
- Remind students to include a concluding paragraph. that summarizes their main points.

Peer Response

- · Have pairs read each others' essays, or have students work in small groups in which they take hirns reading their essay to the others.
- Ask students who are reading or listening to use the checklist to give feedback to the student who wrote the essay.
- Make sure students revise what they've written to include some of the suggestions from their classmates.

Review

🔝 🖓 Listening

Singligented	10-15	Your actual	
transhing times	minutes	Teaching time	

- Have students listen to the three reports. Then have students listen again. Stop after each report and have students complete the statement.
- Tell pairs to compare answers. Then bring the class together and ask individual students:
 - Do you think that improving living standards in developing countries will cause natural resources to run out? Why? Why not?
 - Do you think globalization is causing social and economic problems? Why? Why not? What is your opinion of Starbucks stores?

AUDIOSCRIPT

For autioscript, see page AS14.

Complete each phrasal verb ...

Suggested	10	Your Actual	
teaching time:	minutes	reaching time:	

- Have students review the phrasal verbs in the Grammar box on page 112 and in the Vocabulary on page 114. Then have students work individually to complete the sentences with the correct particles.
- . Go over the answers as a class.

Option: [+10 minutes] To provide further practice, call on pairs to create sentences using the phrasal verbs they had difficulty with in the exercise. For example, The volunteers are handing out information about the lunger strike. Circulate and assist as needed.

On a separate sheet of paper, ...

Suggested	3-10	Your actual
teaching time:	mittates	Inaching time:

- Tell students to circle the phrasal verb in each sentence. (1, check out; 2, do without; 3, give up; 4, lay off; 5, turn on) Then tell them to identify which phrasal verbs are separable and which are inseparable. (separable: 1, 3, 4, and 5; inseparable: 2) Remind students that with separable phrasal verbs, the direct object pronoun must come before the particle.
- Have students complete the exercise individually and then compare answers with a partner.
- * Go over any outstanding questions as a class.

EXTRAS (aptional)

- Workbook: Page 124
- Complete Assessment Package
- ActiveTeach: Summit TV Video Program and Activity Worksheets Printable Audioscripts "Can-Do" Self-Assessment Charts Workbook Answer Key

 MySummitLab: Writing Summit TV Video Program and Activity Worksheets Achievement Test 10 Review Test 2

Preview

ActiveSook: Nor Pollur

grammar - vocabulary - listering reading - speaking - pronunciation

(A) Listening. Listen to three news reports on globalization-related topics. After each report, complete each statement so that it is true, according to the information presented in the report. Listen again if necessary.

Report 1: WorldWatch is concerned that improving living standards in developing countries

- (a) will cause natural resources to run out
- b. will bring about an increase in prices for laxury goods

Report 2: According to the report, most people think that globalization ...

- a. is causing social and economic problems
- (b) is not causing social and economic problems

Report 3: The chairman of Starbucks believes that his customers appreciate

- a. the convenience of having Starbucks stores in so many locations
- (b) both the coffee and the experience of being in the store

Complete each phrasal verb with the correct particle.

- 1. The island voted to carry dul a plan to find foreign investors to develop the island into a tourist resort.
- 2. Technological advances such as cell phones and the Internet have brought about great changes in the way people communicate.
- 3. The government is determined to figure Out how to increase trade with other countries without causing a rise in unemployment.
- 4. Clerks were handing out free cups of Colombian coffee at the supermarket in the hopes that it would catch on with local shoppers.
- 5. I picked ______ a little French when I visited my uncle in Paris last summer, but I wouldn't say that I'm fluent.
- A lot of families have been putting bill large purchases because they're afraid they may soon be out of work if the economy doesn't improve.
- 7. To be honest, I'm worried that the culture of rich nations will one day wipe out the traditional culture of poorer nations.
- 8. Asian martial arts have become really popular recently. I know so many people who have taken up tae kwon do, karate, or judo.

On a separate sheet of paper, rewrite each sentence, replacing the underlined phrase with the pronoun it or them.

- 1. We should check out that new French film.
- We're trying to do without imported products.
- They voted to give up protections against imports.
- 4. Falling profits forced the factory owner to lay off the workers.
- Just turn on your TV and you'll see news and films from all over the world.

- 2. We're trying to do without them.
- They voted to give them up.
 Failing profits forced the factory owner to lay them off.
- Just turn it on and you'll see news and lims from all over the world.

^{1.} We should check it out.

Irregular verbs

base form	simple past	past participle	base form	simple past	past participle
96	was / were	been	1150811	meant	meant
2631	beat	beaten	meet	met	met
become	Decame	bocome	mistaxe	Modelm	mistaken
begin	bagan	begun	pay	paid	puid
5mid	berif	bent	put	put	134st
bet i	bet	bet	quit	dnji	quit
bite	bit	bitten	read /rid/	road //cd/	read //cd/
pleed	bled	Dido5	ricks	rode	ridden
blaw	blew	blown	ving	rang	rung
break	broke	broken	ri50	rose	risen
bread	bred	bred	833/3	ran	run
bring	brought	brought	say	maild.	said
build	built	built	888	SNW	seen
um.	burned / burnt	burned / burnt	nett	nold	sold
jurst.	Durst	burst	send	sorst	ment
1214 (11)			Set a	set	
buy	bought	bought		111217	not.
aton	caught	caught	mhake	shock	shakan
second	chose	chosen	shed	shed	shed
oome	came	come	shine	shore	shone
cost	cost	cost	shoot	shat.	shot
creep	crept	crept	show	showed	shown
put	cut	cut	shrink	shrank	ahrunik
2eml	idealt	dealt	shut.	shut	shut
tig	dug	dog	aing	58/10	sung
to	did	done	5008	sank	sunk
traw.	drew	drawn	sit	sat	sat
fréami	dreamed / dreamt	dreamed / dreamt	sleep	slept	nlugit
źrinik	draffk	drunk	slide	slid	stig
10/00	drove	driven	Borna	timelled / smelt	smalled / small
Nat	ato	eaton	opeak	npoke	upokan
and the	tell	fallon	spood	sped / speeded	sped / speeded
eed	fed	fed	speli	spelled / spell	spelled / spelt
001	folt	tuit	spend	spent	tipent
ight	fought	fought	spill	spilled / spill	spilled / spill
ind	found	found	spin	spun	spun
it .	fit	兪	spit	spit / spat	spit / sipat
ý	flerer	flows	lipoit	spolled / spollt	spoiled / spoilt
ortold	lorbade	forbidden	spread	spread	spread
orget	forgot	forgotten	spring	sprang / sprung	sprang / sprung
1.17W.1.1.	Contraction of the second s				
orgive	forgave	forgiven	stand	stood	stood
finieze	frozie	frozien	steal	stole	stolen
yeit .	got	gotten	stick	atuck	stuck
tivo.	gave	given	gnite	etung	stung
10	want	gone	stirk.	stank / stunk	stunk
prow	grow	grown	strike	struck	struck / stricken
ang	hung	hung	string	strung	atrung
ave	Fiad	had	SWOOL	awore	6WORD -
mar	heard	heard	SWIRED	SWept	accentral.
riche	THO	hidden	awnth	alwam.	swum
il.	hit	hit	owing	awung	swung
old	held		talen	took	
17A17. 11		held		CARLES	Taken
MMT.	hart	nurt	teach.	taught	taught
olip	kept	kept	toor	tore	torn
naw	knew	known	teli	told	told
η γ	Inid	laid	strink	thought	triought
lad	led	fed	throw	threw/	thrown
ap	leaped / leapt	leaped / leapt	understand	understood	understood
(main)	learned / hearnt	learned / learnt	uppert	upent	upset
ave	left:	loft	woke	woka / waked	wokers / waked
ind	lent	lent	WOR	WORE	worm
et	let i	let.	WEEVE	WOVE	woven
	iny.	fain	weep	wept	wept.
			10000	11000	44 CT 16
0			Laure .	140/hrs	LAUTO CO
	lit licent	lit fost	win: wind	won wound	won wound

ĩ

ŀ

3

)

١.

3

¥

ï

Y

Į.

ï

λ

A2

Verbs f	unionica o	Contraction of the	and the second se	1.0.2110.000		1. I.I.	
acknowledge admit advise appreciate avoid can't help	celebrate complete consider delay deray derat	discontinue discusa dislike don't mind andure antoy	explain feel like finish forgive give up	mention	pointpone practice prevent prohibit propose quit	recall recomme report resent resist	risk end suggest support tolerate undestand
Expres	sions that	can be fol	lowed by	a gerund			
be excited ab be worried ab be responsible be interested be accused of be capable of be tred of be accustome	out i for in	be committed to be opposed to be used to complain about dream about / talk about / of think about / of apologize for	n of	make an excuse for have a reason for believe in participate in succeed in take advantage of take advantage of take care of insist on	blarr forgi than keep prev	ve (someone k (someone fsomeone ent (someone	e or something) for w or something) for or something) for or something) from ne or something) from or something) from
Verbs f	ollowed d	rectly by a	an infiniti	ve			The second se
afford agree appear arange ask attempt	care choose claim consent decide	demand deserve expect fail grow hesitate	hope hurry intend learn manage mean	need rveglect offer pity plan propuro	pretend promise refuse request seem struggle	swear threaton volunteer walt	want wish would like yearn
The second second	1000	1000	i hard harves	a lafaitiust			
Verbs f	ollowed b	y an object	c before a	n munnuve			
advise sliow ask* bog	cause challenge choose* convince	enable encourage expect" forbid	foron hice instruct invite	need* order pay* permit	porsuade promiso" remind request" to speak or waar	require teach teil urge uameanerto y	want* warn wish* would like* would like*
advise sligw ask* beg * In the active vol	cause challeoge choose* convince ce, these verbs can	enable encourage expect* forbid be followed by the	force hice instruct invite isfinitive without a	need* order pay* permit	promiso" remind request" to speak or water	teach tell urge	warn wish* would like*
advise allow ask" bog * In the active vol	catuse challenge choose ⁴ convince ce, these verbs can hat can be	enable encourage sxpect" forbid be followed followed w bi	force hice instruct invite infinitive without a by algentia ithout a chang agin c	need* order pay* permit at object lexample was nd or an infin	promiso" remind request" to speak or water	teach tell urge sameone to g	warn wish* would like*
advise allow ask* beg * In the active vol Verrbs t Verrbs t with a change forget regret	cause challenge choose ⁴ convince a, there verts can hat can be in meaning remember stop	enable encourage sxpect" forbid be followed followed w bi	force hile instruct invite by algenu theut a chang agin c an't stand t	need* order pay* permit at object (example, wool nd(or an imfin a in meaning continue ke	promiso" remind request" to speak or want Titlive pre	teach tell urge sameone to g	warn wish* would like*
advise allow ask* bog * In the active vol Verrbs t Verbs t volte a change forget regret Adjecti atraid alarmed amazed angry	cause challenge choose ⁴ convince a, there verts can hat can be in meaning remember stop	enable encourage expect" forbid be followed by the followed w be ci	force hile instruct invite by algenu theut a chang agin c an't stand t	need* order pay* permit at object (example, wool nd(or an imfin a in meaning continue ke	promiso" remind request" to speak or want Titlive pre	teach tell urge sameone to g	warn wish* would like*
advise allow ask" beg * In the active vol Verrbs t vith a change forget regret Adjecti afraid alarmed angry anxious	cause challenge choose* convince or, these verbs can hat can be in meaning remember stop ves follow ashamed certain content curlous	enable encourage expect* forbid be followed by the i followed w bi cr ed by an in depressed determined disappointed distreased disturbed	force hice instruct invite infinitive without a by alger an't stand finitive eager easy embarrased encouraged	need* order pay* permit at object (asample, wool ndior an infin a in meaning continue like love love fortunate glad happy hostiant	promiso" remind request" to speak or want TITIVE pre star lucky pleased propared projud	teach tell urge koneone to g fer f f relieved relieved shocked	warn wish" would like" seak). try try surprised touched upsot

Stative verbs contain feul* look* please smell* anturre look like appear* cost forget DOS8855 sound approciate denire nate love prefer tiuppose dislike have' matter realize autonish surprise doubt* hear mean recognize tasto* ba* Dolinve DOVY. Imagine mind remember* think* include' understand belond nousi need nasembio want* know 500* care exist OWE like. seem weight own to telanoa féar. * These vertes also have action meanings. Example: I see a tree, incr-action) I'm weeing her tomorrow: (action) Abbreviations Transitive phrasal verbs s.c. = somecone ath." scimething Some transitive phrasal verbs have more than one meaning. Not all are included here. 0.0 . for example bie internal . SEPARABLE leave sth. out. blow sth. out stop a flame by blowing on it omit stru blow sth. up 1 make ath, exclode 2 till eth, with air, e.g., let s.o. down disappoint s.o.: let s.o./sth. in slow s.o. or sth. to enter a balloon 3 make th. larger, e.g., a photo let s.o. off allow s.o. to leave a true, car, taxi, etc. bring sth. about make sth. happen bring sth. back 1 return alth, to a store 2 revive or renew ath., let s.o./sth. out allow s.o. or sth. to leave light sth. up Ruminate sth. ii.g., a custom or tradition bring stit. out 1 introduce a new product 2 make a quality look s.o./sth. aver exercise s.o. or sth. Inore noticeable look s.o./sth. up I try to find s.o. 2 try to find sth, in a book, raine a child bring s.o. up the Internet, stc. start to talk about an issue bring sth. up make sth. up create a fictional story burn sth. down burn a structure completely

tear still down

- dnahroy athi.

call s.o. back veturn a phone call	
call all's off cancel sth.	
call s.o. up call s.o. on the phone	
carry ath. out conduct a plan	
check s.o./sth. out look at s.o. or sth. more closely	
cheer s.o. up make s.o. feel happier	
clean s.o./sth. up clean s.o. or sth. completely	
clear sth. up clarify sth.	
close sth. down lorce a business or institution to close	
cover stift, up 1 cover still, completely 2 change facts to avoid responsibility	
cross sth. out draw a line through sth.	
out sth, down make sth, fail by outling, e.g., a tree	
cut sth. off 1 remove sth. by cutting 2 stop the supply of alh.	
out s.o. off interrupt s.o who is speaking	
dream sth. up invent or think of a new idea	
drink sth. up drink a bevorage completely	
drop s.o./sth. off leave s.o. or sth. somewhere	
empty sith, out empty sith, completely	
figure a.o./sth. out understand a.o. or sth. after some thought	
fill s.o. in tell s.o. about recent events	
fill sth, out complete a form	
fill sth. up fill a containar completely	
find sth, out learn new information	
follow stir. through do everything to complete a task	
get sth. across help s.o. understand an idea	
give sits away give eth you do not need or want	
give sth, back return sth, to its owner	
give sth, out (intribute sth.	
give sth, up quit doing sth.	
hand sith, in submit work, e.g., to a boss or a teacher	
hand sth. out distribute sth.	
hang offit, up put offit, on a hanger or hook, e.g., clothers	
help a.o. out lessist a.o.	
keep s.o./sth. away cause s.o. or sth. to stay at a distance	
lay s.o. off fire s.o. because of economic conditions	
leave sth. on I not turn sth. off, e.g., an appliance 2 not	
remove sth. such an clothing or jeweiry	

pass sth. out intribute sth.	
page sth, up decide not to take an opportunity	- 3
pay s.o. off brites.o.	
pay sith, off pay back money one ower	
pick s.o./ath. out identify or choose s.o. or sth.	
pick s.o. up stop a vehicle ap s.o. curr pit in	
pick so/sth.up Ift sc.orsth.	
pick sth, up 1 get or buy sth, from somewhere 2 isom sth, now	
3 get an infactious disease	
point s.o./sth. out show s.o.or sth. to another person	
put sith, away put sith, in its appropriate place	
put sin, away put sin, in its appropriate pace	
put s.o./sth. down 1 atop holding or Ming s.o. or sth.	
2 insult s.o.	
put ath, off delay or postpone ath.	
put sth, on get disased or place sth, on one's body	
put sth, together 1 put sith on a wall 2 build sith,	
put sth. up build or erect sth.	
set sth. off cause sth. to explode	
set still up 1 establish a new business, organization, etc.	
2 prepare equipment for use	
show s.o./sth. off display the best qualities of s.o. or sth.	
shut sth. off stop a machine or supply	
straighten sth. up make ith next	
switch sith, on start a machine, turn on a light, etc.	
take sth. away remove sth.	
take sth. back Tristum eth. to a store 2 scoopt sth. returned	
by another persion	
take sth. down mmove sth. that is hunging	
take sith. In I notice and renewriber sith. 2 make a ceciling	
tem amaller	
take stit. off remove clothing, jewelry, etc.	
take s.o. on the z.o.	
take sith, on egree to do a task	
take a.o. out invite s.o. somewhere and pay for his/her meal,	
show, etc.	
take oth, up start doing an activity habitually	
talk sth, over discuss ath.	

tear sth. up hear sth. into small pieces think sth. over consider sth. think sth. up invent or think of a new idea throw sth. away put sth. in the garbage throw sth. out put sth. in the garbage touch sth. up improve sth. with very small changes try sth. on thy cicturing to see if it fits try sth. out use sth. Its see if one likes it or if it works turn sth. around 1 turn so the front is at the back 2 cause things to get better turn s.o./sth. down wiject s.o. or sth. turn sth, down kiver the volume, heat, etc.

turn sin. in	submit a paper, application, etc.
turn str. off	stop a machine, light, etc.
tum t.o. off	cause e.e. to lose interest (mf.)
turn sth. on	start a machine, light, etc.
turn ath, out	make or manufacture attr.
turn sih, over	turn sith, so the bottom is at the tap
turn sth. up	raise the volume, heat, etc.
use ath. up	use sth. completely
wake s.o. up	cause s.o. to stop sleeping
wipe sth. out	remove or destroy sth.
work sth. out write sth. dow	1 resolve a problem 2 calculate a math problem write sth. to have a record of a

ALWAYS SEPARATED

1.16

ask s.o. over invite s.o. to ene's home	see sth. through complete a task
bring s.o./sth. dows remove a ruler or government from power	start sth, over bogin sm. again
do sth. over do sth. again	tafk s.o. into sth. persuade s.o. to do sth.
keep sth. on not remove sth. such as clothing or jewelry	ways and and got. permanent site to do set.

INSEPARABLE

cater to a.o. provide what e.o. wante or needs	go over sth. examine sth. carsfully
carry on sth. continue sth. another person has started	go without sth. I've without sth. one needs or waints
counte across s.c./sth. find s.c. or sth. unexpectedly	run into s.o. meet s.o. unexpectedly
count on s.c./sth. depend on s.c. or sth.	run into sth. accidentally hit or crash into sth.
do without s.c./sth. live without s.c. or sth. one needs or warm	attick with s.o. stay close to s.o.
go after s.o./sth. pursue s.o. or sth.	stick with sth. continue doing ath. as before

Intransitive phrasal verbs

Some intransitive phrasal verbs have more than one meaning. Not all are included here.

blow up 1 explode 2 suddenly become very angry	go off explode; make a sudden noise
break down stop functioning	go on continue to tall about or describe stry.
break out start suddanty, e.g., a way, disease, or fre	go out 1 leave a building 2 leave one's home to meet people.
burn down burn completilly	anjoy entertainment, etc.
call back intum a phone call	go up be tuit
carry on 1 continue doing ath. 2 behave in a silly or emotional way	grow up become an adult
catch on become popular	help out do sfr. helpful
check in report one's arrival at an eirport or hotel	hang up end a phone call
check out pay one's bill and leave a hutel	hold on will during a phone call
cheer up become happier	
clear up become better, e.g., a rish or the weather	keep away stay at a distance
close down stop operating, e.g., a factory or a school	keep on continue
come along accompany s.o.	keep up go or think as fast as another person
come back return	lite down rest on a bed
come back man	light up 1 begin to shine brightly 2 look pleased or happy
come off become unattached	make up ond an argument and mestabilish a friendly relationarity
	pass out become unconscious
	pay off be worthwhile
	pick up improve, e.g., the economy
	play around have fun or not be serious
drop out quit a class, school, or program	run aut no longer in supply
tranueteers in the Juo too	show up appear
empty out empty completely	sign up mgeter
fall off become unattached	nit down sit
fill out become bigger	alip up make a mistake
fill up become completely full	stand up rise to one's fast
find out Marn new Information	start over begin agein
follow through continue working on sth. until it is completed	stay up not go to bed
fool around have fun or not be serious	straighten up make neat
gat ahead make progress or successof	take off depart by plane
get along to not argue	turn in go to bed (nf.)
get back return from a place	turn out have a particular result
get together meet somewhere with a filend or anguaintance	turn up appear
get up get out of bed	wake up ship eleiping
Bine nb dra	watch out be cantul
go slong 1 accompany s.o. 2 agree	Work out 1 exercise 2 be reserved, and successfully
do pacy within	Concerned and the second state states in

Three-word phrasal verb

Some three-word phrasal verbs have more than one meaning. Not all are included here.

give up on sth. stop trying to make sth. tappen: go along with sth. agree to do sth. go through with sth. do sth. difficult or perific grow out of sth. stop doing sth. so one becomes an adult keep op with s.o. stay in regular contact look down on s.o. thick one is better than another person look out for s.o. protect s.o. look up to s.o. admine or respect s.o. make up for sth. do sth. to applogue put up with s.o./sth. accept s.o. or sth. without complaining run out of sth. no longer have enough of sth. stand up for sth. support an idea or a principle stand up to s.o. refuse to id s.o. thest anyone body team up with s.o. do a task togother think back on s.o./sth. think about and remember s.o. or sth.
team up with a.o. do a task together

Verb forms: overview

Summary of verb forms

	Present time	Past time	Future time
Simple	Simple present walk / walks	Simple past walked	Simple future will walk
Continuous	Present continuous am walking / is walking / are walking	Paat continuous was walking / were walking	Future continuous will be walking
Parfect	Present parfect have walked / has walked	Past perfect had walked	Future perfect will have walked
Perfect continuous	Present perfect centinuous have been walking / has been walking	Past perfect continuous had been walking	Future parfect continuous will have been walking

Simple verb forms: usage

and the second se	Present time	Past time	Future time
Simple verb forms describe habitual actions or events that occur at a definite time.	Simple present ¹ Habitual action The department meets once a month to review the status of projects.	Simple past Completed action that occurred at a definite time in the past Last year researchers discoverad a new cancer treatment.	Simple future ³ Action that will occur at a definite time in the future Next year they will after a course on global trade
	Facts and generalizations The Earth rotates around the sum entry 365 days.	Habitual action in the past ² When I was young we visited my grandparents every week.	Habitual action in the future Next month I'll go to the gym Unde times a week.

The simple present can also express a future action: Her fight arrives this evening at eight.

² Used to and would also express Nabitual actions in the past. When I was a child, we used to spend the summer is the mountains. In the mornings we would go hising and in the attemptone we would ewim in a nearby law.

³ Be going to can also express a future action: Next year they are going to offer a course on global trade.

Continuous verb forms: usage

	Present time	Past time	Future time
Continuous verb forms describe continuous actions or events that occur at a definite time.	Present continuous" Action in progress now The business managers are discussing next year's budget right now.	Past continuous Action in progress at a definite time in the past None of the computers ware working when I came in this morning.	Future continuous Action that will be in progress during a definite time in the future We'll be listening to the speech when you only a

"The present continuous can also express a future plan. They're getting married next month.

Perfect verb forms: usage

	Present time	Past time	Future time
Perfect verb forms describe actions or events in relation to other time frames.	Present perfect" Completed action that occurred at an Indefinite time before the present She has made many contributions to the field.	Past perfect Action that occurred at some point before a definite time in the past By 2002, he had storted a new business.	Future perfect Action that will be completed by some point at a definite time in the future Sy this time next year, I will have completed my research.
	Recently completed action He has just published on article about his findings.	Action that occurred before another past action They had already finithed	
	Uncompleted action (action that began in the past, continues into the present, and may continue into the future) They have studied ancient cultures for many years.	medical school when the war broke out.	

"Many statements in the present perfect can also be stated correctly using the simple part, depending on the speaker's perspective. She made many contributions to the field.

Perfect continuous verb forms: usage

	Present time	Past time	Future time
Perfect continuous verb forms describe continuous actions or events in relation to other time frames.	Present perfect continuous Uncompleted continuous action (action that began in the past, continues into the present, and may continue into the future) She has been lecturing about that topic since 2001.	Past perfect continuous Continuous action that occurred before another past action or time By 2005, researchers had been seeking a cure for AIDS for more than twenty years.	Future perfect continuous Continuous action that occurred before another action or time in the future When the new director faites over, I will have been working at this company for
	Very recently completed action The workers have been protesting. They're finished now.		ten years,

Pronunciation table

These are the pronunciation symbols used in Summit 2.

symbol	key word	symbol	hay word
1	treat, feed	4	banana, among
10	bit, did	2	shirt, murder
-	date, paid	141	bite, cry, buy, eye
	b t bed	845	about, how
10	bat, bad	31	volice, boy
и н ц	box, odd, father	10	boor
2	bought, dog	60	bare
1011	boat, road	ar	bar
44	book, good	28	doot
100	boot, food, student	- 646	tour
A	but, mud, mother		647.0

Consonants				
symbol	key word	symbol	key word	
p	pack, happy	2	zip, pleane, goes	
÷.	back, rubber	1	ship, mpphine,	
16	tie		station, apecial,	
- a	die		discussion	
*	came, key, quick	- 3	mea ure, vision	
	game, guest	h	hot, who	
9.6	church, nature,	100	men, some	
17.	watch	0	sun, know.	
- 61	judge, general.		pneumonia	
- 574 -	major	0	sung, ringing	
1	fan, photograph	W.	wot, white	
× .	VUD	1	light, long	
- 0	thing, breath		right, wrong	
1 1 1 1 1 1 1 1 1 1 1 1 1 1 1 1 1 1 1 1	then, breathe	8	yes, use, music	
5	sip, alty,		butter, bottis	
	psychology	- f*	button	

J

Pronunciation Booster

The Pronunciation Booster is optional. It provides more information about pronunciation as well as additional practice.

Unit 1	Conte nouns verbs	photographer, Robert, canver	
Sentence stress and intonation: review Sentence stress Remember: Content words are generally stressed in a sentence. I've ALWAYS DREAMED about BEING a PHOTOGRAPHIR. You've been TALKING about DOING that for YEARS! Have you EVER THOUGHT about a CAREER in LAW?	adjectivos adverbs possestive pronouns demonstrative pronouns reflexivo pronouns interrogative pronouns interrogative pronouns	think, atudy, discuss important, young, successful criminally, ever, recently ours, yours, them this, that, these myself, yourself, ourselves who, what, mity only the first word.	
Intenation Lower pitch after the stressed syllable in the last stressed word in statements, commands, and information guestions. Raise pitch after the last stressed syllable in yea/no questions.	She has just been accepted to a top BUSINESS school. Have you made any progress with your JOB search?		
	What's stopping you?		
Tell me something about your experience.	Have you made plans to p	get matried?	
If the last syllable in the sentence is stressed, lengthen the vowel and lower the vowel and raise pitch.	pitch. In <u>yes/os</u> questions, l	engthes	
Ljust gave notice at the bank. Have you decided on a caree	rt .		

A G Listen and practice.

- 1. I've always dreamed about being a photographer.
- 2. You've been talking about doing that for years!
- 3. Have you ever thought about a career in lase?

Pronunciation Booster

Note about the Pronunciation Booster

Many will elect to do the Pronunciation Booster as self-study. If you choose to use the Pronunciation Booster as a classroom activity instead, included in these pages are teaching notes for the pronunciation presentations and exercises.

Unit T

Sentence stress and Intonation: review

 Have a student read the title of the box. Remind students that sentence stress refers to the words that are emphasized in a sentence. Intonation refers to the rising or falling tone the speaker uses.

Sentence stress

- Read aloud the first explanation about content words. Review that content words are words that carry the basic meaning of a sentence. Point out that capital letters are used to show which words are stressed.
- Have students read the categories and examples of content words in the Content words note. For further review, have students suggest additional words for each category.
- Read the first example sentence, putting stress on the capitalized content words, and have students repeat. Then ask volunteers to read the next two example sentences. Make necessary corrections, and have students repeat.
- Focus on the note about compound nouns. Make sure students understand that a compound noun is made up of two or more words. Have students read aloud the example sentences in the note, putting appropriate stress on the first word. Point out that the large dot above a capitalized word above which syllable gets the most stress.
- Elicit additional compound nouns and write them on the board. (Possible answers: dream job, traffic jam, cell phone) Have volunteers say the compound nouns aloud, putting appropriate stress on the first word of each compound noun.

Intonation

- Have students read the first explanation. If necessary, review that pitch refers to how high or low a sound is.
- Point out that the last stressed word in a sentence is usually the last content word. Have students study the example sentences. Explain that a falling line indicates lower pitch. A rising line indicates higher pitch. Asic
 - What is the last stressed word in each sentence? (naturalist, experience, stopping, married).
 - What type of sentence is such example? (statement, command, information question, yes / nu question)
- · Summarize on the board:

statements .	٦
commands	J
information	2
quantians	J

lower pitch falls after last stressed syllable

yes / no questions

raise pitch after last stressed syllable

Call on volunteers to read each example sentence, using the correct intonation.

- Have students road the second explanation to themselves. Explain that an arrow pointing downward indicates a lengthened vowel and lowered pitch. An arrow pointing upward indicates a lengthened vowel and rising pitch.
- Call on volunteers to read the example sentences. Offer corrections as needed, and have students repeat. Make sure students hear how the last syilable is stressed in each of the sentences.

🖾 😡 Listen and practice.

- First listening: Have students listen and study the examples.
- Second listening: Have students listen and repeat chorally.

Note: This procedure for first and second listening is repeated in each unit. ESSON PLAN

🖸 😡 Listen and practice.

- First listening: Have students listen and study the examples.
- Second listening: Have students listen and repeat chorally.

Circle the content words.

- Have pairs circle the content words. If necessary, remind students that content words are words that carry the basic meaning of a sentence. You may also want to review function words with your students: prepositions (in, to), conjunctions (and, but), determiners (an, some), personal pronouns (I, we), possessive adjectives (my, our), and auxiliary verbs (have + present or past participle, bg + present or past participle). Function words are covered in Summit 1, page P1.
- Then have pairs take turns reading the sentences aloud.

Now practice reading ...

 Have students read each sentence aloud and then listen for confirmation.

Note: To build students' confidence, make sure they have ample practice before reading. Students will say the item aloud when they hear the item number and then will hear the speaker say the same item immediately after.

Circle the last stressed content word

- Have students scan the sentences and underline the compound words. (I. travel agency; 3. tourism industry; 6. flight attendant) Then have students complete the exercise.
- Call on volunteers to identify each type of sentence as a statement, a command, an information question, or a <u>yes</u> / <u>no</u> question. (1. statement; 2. statement; 3. <u>yes</u> / <u>no</u> question; 4. information question; 5. command; 6. <u>yes</u> / <u>no</u> question; 7. <u>yes</u> / <u>no</u> question) Remind students that they will lower pitch after the last stressed syllable in statements, commands, and information questions, and raise pitch in <u>yes</u> / <u>no</u> questions.

Now practice reading ...

 Have students read each sentence aloud and then listen for confirmation.

Language note: In American English, it is common to hear neutral statements end with a rising intonation. For example,

A: My son is studying to become a pilot.
B: Oh. unih?

Option: To provide more practice, refer students to the Sound Bites on page 3. Have pairs read the conversation aloud, paying attention to the content words and intonation patterns for the different sentence types. Then have students listen to the conversation to compare their reading. (CD1, Track 2)

• Pronunciation Activities

Unit 2

Emphatic stress and pitch to express emotion

- Read the explanation aloud. Elicit examples of emotions such as regret, happiness, angler, or confusion. Point out that the pitch used to express intensity of emotion varies with each individual speaker.
- Have atudents read the example sentences to themselves and identify the emotion each one expresses. (Possible answers: 1. regret; 2. distress; 3. anger or confusion; 4. disbelief or anger; 5. happiness; 6. gratitude)
- Call on volunteers to read the example sentences, using emphatic stress and higher pitch as appropriate. Make corrections as needed. Then call on different students to read the same sentences to show how individual pitch varies.

🕼 😡 Listen and practice.

· Refer to the procedure for Exercise A on page TP2.

TP3

£11

- Q Listen and practice.
 - 1. I love the outdoors, so I've decided to become a naturalist.
 - 2. Tell me something about your experience.
 - 3. What's stopping you?
 - 4. Have you made plans to get married?
 - 5. I just gave notice at the bank.
 - 6. Have you decided on a career?
- Grcle the content words.
 - 1. It was very (lifficult for Dar) to hide his disappointment
 - 2. He was rejected by two law schools)
 - 3. (What does he plan to do how)
 - 4. He just accepted a position teaching math at the university
 - 5. MediLabshas an opening for a junion lab specialish
 - Now practice reading each sentence aloud. Listen to compare.*

Circle the last stressed content word in each of the following sentences.

- 1. He wants to start his own(trave) agency.
- 2. I don't really know how to get started
- 3. Do I need to have experience in the fourism industry?
- 4. Why are you looking for a change?
- 5. Tell me about your plans for the coming year
- 6. Do you want to become a dightattendant?
- 7. Have you applied for that ob?

 Now practice reading each sentence aloud, using the intonation patterns you have learned. Listen to compare."

Unit 2

Emphatic stress and pitch to express emotion

Use emphatic stress and higher pitch on content words to indicate intensity of emotion.

I'm SO SORRYI How could you DO that? I'm REALLY UPSET! What GREAT NEWS! What do you MEAN? Thank you SO MUCH!

A Listen and practice.

- t. I'm so sorry!
- 2. I'm really upset!
- 3. What do you mean?
- 4. How could you do that?
- 5. What great news!
- 6. Thank you so much!

"NOTE: Whenever you rare a listening activity with an assistivity in yeach ward, plotter, or sentence in the passe after the number. Then listen for confirmation

11

Practice reading each sentence aloud, using intonation to express emotion. Listen to compare.* 1. JOHN, what HAPPENED? 5. Why didn't you slow DOWN? 2. You look WORRIED. 6. We could have been KILLED! 7. How could you SAY that? 3. [feel [UST TERRIBLE] 4. How did THAT happen? Unit 3 Vowel reduction to /a/ Remember: The /u/ sound in the function word to is often reduced to /u/ in spoken English. We tried to cheer him up, /ta/ They were scared to death. /to/ It was starting to get me down. /to/ You just need to give it a little more time. /ta/ Do not reduce the /u/ sound when to comes before another /u/ sound. 110/ /tu/ She was trying to e-mail a message to a friend, When to occurs before the pronouns her or him, you can say it two ways: Use /ta/ and pronounce /h/ -> I sent it to her yestenday. /tahar/ Use /tu/ and drop /h/ → I sent it to her yesterday. /tuar/ In the phrases have to, pupil to, and be point to, /u/ generally reduces to /u/, and there are often other sound changes. I didn't have to walk very far. /hafto/ You mally ought to be careful next time. / 919/ We're definitely going to take a cell phone on our next trip. /gana/ G Listen and practice. A 1. We tried to cheer him up. 6. I sent it to her yesterday. 2. They were scared to death. 7. I sent it to her yesterday. B. I didn't have to walk very far. It was starting to get me down. 4. You just need to give it a little more time. 9. You really ought to be careful next time. 10. We're definitely going to take a cell phone 5. She was trying to e-mail a message to a friend. on our next trip. Circle the words in the following sentences that you think contain sounds that will be reduced. according to what you learned about yowel reduction. 1. I'm learning to sail my ship. 2. They had sent an SOS text message from a cell phone to a friend in London. 3. They got several messages telling them to be strong. 4. The helicopters had been unable to take off because of the severe weather. 5. You ought to tell your brother that you can't talk to him right now. 6. Don't let it get to you. 7. I'm going to refuse to give up. 8. We have to keep trying, no matter how tired we are. Now practice reading each sentence aloud and listen to compare."

I

Practice reading each sentence

- . First have pairs read the sentences for content and identify the emotion each one expresses. (Possible answers: 1. concern or surprise; 2. concern; 3. regret or distress; 4. surprise or anger; 5. confusion; 6. anger or concern; 7. anger)
- Then have pairs take turns reading the sentences, using the appropriate Intonation.
- Have students read each sentence aloud and then listen for confirmation.

Challenge: Write the following emotions on the board: jny, disbaliaf, onger, gratitude, confusion. Have pairs create sentences and read them aloud, using the appropriate intonation to express each emotion.



• Pronunciation Activities

Unit 3

Vowel reduction to /a/

- * On the board, write /5/. Explain that this is the schwa, or the pronunciation symbol for the sound uh. Have students repeat the sound after you. Point out that the schwa can be represented by any vowel. On the board, write the following words and underline the vowels as shown:
 - a glaminum
 - at the
 - i: decimal
 - a introduce
 - sc medium
 - y: syringe

Read each word aloud with the appropriate schwa, and have the class repeat.

- Write /u/ on the board. Explain that this is the pronunciation symbol for the sound ook. Have students repeat the sound after you.
- Read the first explanation in the box aloud. On the board, write /tu/ and /ta/. Have students practice both pronunciations. Then call on volunteers to read the example sentences. Make corrections as needed, and have students repeat.
- Have students study the second explanation and the example sentence. Point out the schwa in the word a (in the phrase a friend). Have a student read the sentence aloud. Make any necessary corrections, and ask the class to repeat chorally.

* Tell students to study the third explanation and the example sentences. Have students practice reading the two sentences in pairs. Then bring the class together, and have volunteers read the sentence both ways. Make any necessary corrections, and ask the class to repeat chorally.

 Read the last explanation aloud. Review that have to and night to are modals. Have to means need to, and ought to means should. Be going to is a future form. Have students study the example sentences, noting the reduction of /u/ to /a/ and the additional sound changes. Then call on volunteers to read the sentences aloud. Make any necessary corrections, and ask the class to repeat chornly,

A Listen and practice.

* Refer to the procedure for Exercise A on page TP2.

Circle the words

- . Have pairs circle the words that they think have sounds that will be reduced. Refer them to the explanations in the box if they need help.
- Then have pairs practice reading the sentences aloud.

Now practice reading ...

 Have students read each sentence aloud and then listen for confirmation.

Option: Write the following sentences on the board:

- I. He wants to give the tickets to us
- Z. I forwarded the message to him yesterday.
- 3. The letter was addressed to me
- 4. They sught to go to Rome for a vacation.
- 5. We have to finish the report by tomorrow.
- 6. Jerry sent the manuscript to her house.
- 7. I'm going to look up this word in a dictionary.

Have volunteers come to the board and write the appropriate /tu/ or /ta/ above each instance of the word to and then read the sentence to the class. Tell students to explain when there are two possible ways of pronouncing to and to discuss other pronunciation changes in the sentence. (1. /tə/, /tu/; 2. /tə/ + /h/ OR /tu/ + /ə/; 3. /tə/; 4. /tə/, /tə/; 5. /tə/; 6. /tə/ + /h/ OR /tu/ + /ə/; 7. /tə/) Offer feedback as needed.

At the Track Pronunciation Activities

Unit 4

Shifting emphatic stress

- Ask a volunteer to read the explanation. Point out. that the focus of a sentence can change depending on the emphatic stress you use.
- Invite a volunteer to read the first conversation with you. Have the student read Student A's line, and you read Student B's. Then have students repeat B's line chorally.
- Have pairs read the remaining conversations, alternating parts. Circulate and offer corrections as needed.
- Bring the class together and discuss the emphatic stress and its meaning in each conversation. (Conversations 1 and 2 focus on the adverbs enough and too to show how critical each person is of other people. Conversation 3 focuses on the pronoun I'm to emphasize which speaker is too critical. Conversation 4 focuses on the verb think to show that the person isn't sure whether he or she is too critical.)

A Listen and practice.

· Refer to the procedure for Exercise A on page TP2.

Study each conversation ...

 Instruct pairs to read the conversations, alternating. parts. Tell them to use emphatic stress as shown.

Now practice reading ...

- · Have students read each response aloud and then listen for confirmation.
- For further practice, call on volunteers to read the conversations again, placing emphatic stress on different key words. Discuss how the focus of a sentence shifts when the emphatic stress is changed.

GP Option: To provide more practice, refer students to the Conversation Snapshot on page 40. Have pairs read the conversation aloud, placing emphatic stress on key words. Tell students to underline the words they put stress on. Then have them listen to the Conversation Snapshot to compare their reading. (CD 2, Track 15)



• Pronunciation Activities

Unit 5

Linking sounds

- . On the board, write /z/, /s/, and /1z/. Elicit or produce the sound of each symbol. Then call on volunteers to read the words in each column of the Remember note. Correct pronunciation as needed. If necessary, have students repeat the final sound in each word to hear the difference in the endings. Then read the explanation in the Remember note aloud.
- Have students study the first explanation and the example sentences. Read each sentence aloud, and have students repeat chorally.
- Tell students to study the second explanation and the example sentences. Read each sentence aloud, and have students repeat chorally.

Option: For additional practice in linking the /z/ sound to the first sound in the word that follows, write on the board:

Superstitions about animals are popular in this country

I recycled the bottles last night.

Have students repeat. For additional practice in linking the /s/ and /iz/ sounds to the first sound in the word that follows, write on the board:

The day slaeps on the kitchien floor My shirt motches my shoes

Have students repeat.

A G Listen and practice.

Refer to the procedure for Exercise A on page TP2.

Unit 4

	ing emphatic stress	
	A: I think I'm too critical of other people. B: Really? I don't think I'm critical ENOUGH	 A: I think I'm too critical of other people. B: I don't see you that way at all. I'M too critical.
	A: I don't think I'm critical enough. B: Really? I think I'm TOO critical.	 A: I think I'm too critical of other people. B: Really? Not me At least I don't THINK I'm too critical.
10	Listen and practice.	
	 I don't think I'm critical ENOUGH. I think I'm TOO critical. 	 I'M too critical. I don't THINK I'm too critical.
D s	tudy each conversation, paying attention to en	phatic stress
	 "You know what my problem is? I'm a RESPONSE: Well, I'M just the opposite 	
	 "You know what my problem is? I'm a RESPONSE: Not me. I'm just the OPP 	
	 "There goes Carla againyelling at Phi RESPONSE: I'm not surprised. She's A 	Management and the second s
	 "Why is Carla yelling at Phil?" RESPONSE: It's just the way she is. Sh 	's always ANGRY about something.
	 "Why was John so angry this morning? RESPONSE: I don't know. I've NEVER 	
	 "Can you believe how angry John was RESPONSE: Not really. I've never seen 	his morning?"
5		sing emphatic stress as shown. Listen to compare."
Unit	5	
Link j D	ig sounds plural noun endings to the first sound in the word th iamonds are very expensive. / damondzar/ iamonds make great gifts. / damondzmeik/	A follows.
It	third-person singular endings to the first sound in the makes an impressive gift. /mciksan/ me company promises to give you a diamond.	a ward that follows, Defeves Delets wishes dreams streams literary

🕅 🛱 Listen and practice.

- 1. Diamonds are very expensive.
- 2. Diamonds make great gifts.

- 3. It makes an impressive gift.
- 4. The company promises to give you a diamond.

Practice reading each sentence aloud, paying attention to the linking sounds you learned. Listen to compare.* (Note that your choices may differ from what you hear on the audio.)

- 1. A frog brings good luck to the house it enters.
- 2. Babies born with treth become extremely selfish.
- 3. An itchy nose means you will have a fight.
- 4. A lucky charm protects against the evil eye.
- 5. She keeps a large bowl of water near the front door.
- 6. Superstitions can be found in every culture.
- 7. A company claims to have invented a machine that allows people to talk with their pets.
- 8. Phobias are exaggerated fears.
- 9. My sister believes in ghosts, avoids black cats, and carries a lucky charm in her pocket.

١

ł

Y

ł

3

X

h

Unit 6				Voiced se	ounds A/	Volcaless sounds
Regular past partici	nie endings			10/	- M	Apr Au
There are three pronuncia the final sound of the here	tions of the past parti-	ciple ending <u>-ed</u> ,	depending on	NI tul ty	E C C	15
With voiced sounds When the base form ends moved cance			d anding as /d/. Agreed	idgi Jini Ini	ALL SOLF	10
With volceless sound When the base form ends helped asked	s with a volceless source	(1979-1979), (1979-1979),	A Martine Street		2	
With /t/ or /d/ When the base form ends the -ed ending.	with the sound /L/ or /	/d/, pronounce D	er <u>ed</u> anding as a de	ow syllable, /sd/ o	r Ind/. 1	Link /t/ or /d/ with
wai ted → /	weitid/ nporpd/		nee died			
wai ted te por ted → Reduction in perfec The auxiliary have in perf If I'd looked at the o	riporpd/ t modals ect modals is generally expiration date, 1 wo /martav/	wudov/ wid have rene	ne spon ded h/ is dropped and /æ wed my passport.	/rispandid/ / is reduced to /a *orfect mo would have	dala V 1	
wai ted te por ted Reduction in perfec The auxiliary have in perf	riporpd/ t modals ect modals is generally population date, I wo /mantav/ t I might have need /wodonav/	wudov/ auto have rene ied a visa to er	re spon ded → h/ is dropped and /æ wed my passport. der the country.	/rispandid/ / is reduced to /a ====================================	dala * *) jas	er participia)
wai ted re por ted → // Reduction in perfec The auxiliary have in perf If I'd looked at the o If I weren't Japanese	riporpd/ t modals ect modals is generally expiration date, I we /martav/ t. I might have need /wodonav/ We wouldn't have	wudov/ auto have rene ied a visa to er	re spon ded → h/ is dropped and /æ wed my passport. der the country.	/rispandid/ / is reduced to /a *Prfect mo would hav could hav should hav ingent have	dala * *) jas	er participia)
wai ted te por ted → // Reduction in perfec The auxiliary have in perf If I'd looked at the o If I weren't Japanea If we'd left on time.	riporpd/ t modals ect modals is generally expiration date, I we /martav/ t. I might have need /wodonav/ We wouldn't have	wudov/ auto have rene ied a visa to er	re spon ded → h/ is dropped and /æ wed my passport. der the country: ht	/rispandid/ / is reduced to /a Perfect me Woold have Should have Inspir have May have	dala * *) jas	est participia)
wai ted re por ted Reduction in perfec The auxiliary have in perf If I'd looked at the o If I weren't Japanea If we'd left on time. If we'd left on time. If we'd left on time. 1, moved 2, canceled	riporpd/ t modals ect modals is generally / partiav/ t might have reed /wodonav/ we wouldn't have ice. 5. agreed 5. helped	wudov/ ould have rene led a visa to er missed our flig 9. watche 10. waited	re spon ded → h/ is dropped and /æ wed my passport der the country: ht. d 12. need 13. resp	/rispandid/ / is reduced to /a **erfect mo would have could have might have may have	dala * *) jas	mf participiaj
wai ted re por tod Reduction in perfec The auxiliary have in port If I'd looked at the o If I weren't Japanese If we'd left on time, If we'd left on time, Listen and pract 1, moved	riporpd/ t modals ect modals is generally / population date, I wo /martav/ t might have need /wodonav/ we wouldn't have ice. 5. agreed	wudov/ ould have rene led a visa to er missed our flig 9. watche	re spon ded → h/ is dropped and /æ wed my passport der the country: ht. d 12. need 13. resp	/rispandid/ / is reduced to /a **erfect mo would have could have might have may have	dala * *) jas	mf participia)

O Practice reading each sentence ...

 First have students scan the sentences and underline the plural nouns and third-person singular verbs. Tell students to circle the sounds in each sentence that should be linked and then practice reading the sentences with a partner. (Linking sounds are indicated by underlining, 1. brings good; 2. bables born: 3. means your 4. protects against: 5. keeps a; 6. superstitions care; 7. claims to, allows people; 8. phobias are; 9. believes in, avoids black, carries a)

 Have students read each sentence aloud and then listen for confirmation.

Challenge: On the board, draw the following chart:

/z/, /s/, /iz/ + consonant

Assign pairs one or more of the following exercises from Unit 5: page 52, Exercise A: page 53, Exercises D and E: page 54, Exercises A and C: page 56, Exercise B. Have pairs find examples of linking sounds and write them in the chart. Tell students to circle the sounds that are linked. Circulate to offer help and check accuracy.

Pronunciation Activities

Unit 6

Regular past participle endings

· Write the following on the board:

2222222

1551655

Tell students to put their fingers on their Adam's apple at the front of their throat and repeat the arrange and assess sounds after you. Ask What difference do you notice between the two sounds? (There is vibration with the azzzzzt sound.) Tell students that the azzzzzz sound is called a voiced sound and the sessess sound is called a voiceless sound. Clarify the difference between voiced and voiceless sounds: Your vocal cords vibrate for voiced sounds but don't vibrate for voiceless sounds.

- Read aloud the example verbs in the box whose base form ends with a voiced sound, and have the class repeat with their books closed. Make sure students hear the /d/ sound of the -n/ ending and feel the vibration of the voiced sound. Then read aloud the example verbs whose base form ends with a voiceless sound, and have the class repeat. Make sure students hear the /t/ sound of the -n/ ending and notice the absence of vibration with the unvoiced sound.
- Have students open their books and read the first explanation in the box. Then ask a volunteer to read the second explanation about voiced sounds. Call on students to pronounce the voiced sound at the end of each base form. Then have them repeat each verb after you.

- Ask a volunteer to read the third explanation about voiceless sounds. Call on students to pronounce the voiceless sound at the end of each base form. Then have them repeat each verb after you.
- Read the final explanation aloud. Have students repeat each word after you. Focus on the linking of the /t/ or /d/ sound with the -of ending.
- Have students look at the chart of Voiced sounds and Voiceless sounds. Suggest or ask pairs to suggest a regular verb whose base form ends in each sound. Point out that the list of voiced vowel sounds does not include all the voiced vowel sounds. (voiced consonant sounds: rob, rig, breathe, love, raise, rouge, change, larm, clean, ring, fire, call; voiced vowel sounds: There are few high-frequency verbs that end in the short vowel sounds. /1/ ski, /e1/ play, /3/ thaw, /o0/ veto, /u/ view; voiceless sounds: http, like, tooth, roof, kiss, finish, match) Then have pain say the past participles aloud to each other, making sure their partner can hear the difference between the voiced and voiceless sounds at the end of each base form.
- To check students" understanding, write the following words on the board:

loughed stated yelled tarned missed loaded

Read the words with the correct pronunciation of the -sl ending, and have students repeat. (laughed: /t/, stated: /td/, yelled: /d/, tamed: /d/, missed: /t/, loaded: /td/) If students are unsure, have them focus on the final sound of each base form. Review that the final sounds in the base forms of *yelled* and *tamed* are voiced, and the -nl ending is pronounced /d/. The final sounds in the base forms of *laughed* and *tamed* are unvoiced, and the -nl ending is pronounced /t/. The final sounds in the base forms of *stated* and *lauded* are pronounced /t/ and /d/, and the -nl ending is pronounced /t/ and /d/, and the -nl ending is

Reduction in perfect modals

- Have students study the explanation and the example sentences. Call on volunteers to read the sentences aloud, reducing the perfect modals. Tell students to pay attention to the pronunciation of the past participles as well, distinguishing among -nf endings pronounced as /d/, /t/, or /td/. If necessary, review that the final sound in the base form of renewed is voiced, so the -nl ending is pronounced /d/. The final sound in the base form of nembra is /d/, so the -en ending is pronounced /td/. The final sound in the base form of missed is voiceless, so -nl ending is pronounced /t/. Make corrections as needed.
- Exect attention to the Perfect modals note. Read each perfect modal aloud to show reduction of the auxiliary have. Ask students to repeat.
- Elicit sentences using the perfect modals listed
 a past participle. Encourage students to use regular past participles with -nf endings (rather than irregular verbs like gone) for additional pronunciation practice. As an example, write the following sentence on the board;

I could have welked home, but I was too lute.

G Listen and practice.

Refer to the procedure for Exercise A on page TP2.

🖸 😡 Listen and practice.

· Refer to the procedure for Exercise A on page TP2.

Circle the correct pronunciation ...

- First have students focus on the sound at the end of each base form. Then have them circle the correct pronunciation of the -ed ending.
- After pairs practice saying each word, bring the class together and answer any questions. If necessary, refer students to the box on page P6 to review the pronunciation of the -of ending following the sounds /t/ and /d/ and voiced and voiceless sounds.

Now practice saying ...

 Have students say each word aloud and then listen for confirmation.

Practice saying each sentence ...

- Have students scan the sentences and underline the perfect modals. (1. wouldn't have; 2. might have; 3. could have; 4. wouldn't have; 5. might not have) Then have them look at the past participle that follows each perfect modal and circle the past participles that end in -ed. (2. avoided, 4. missed)
- Tell pairs to practice saying the sentences aloud, paying attention to the reductions and the pronunciation of the -ed endings.
- Have students read each sentence aloud and then listen for confirmation.

• Pronunciation Activities

Unit 7

Intonation of sentences ...

- Tell students to study the explanation and the example statements. (The word statement is used because these intunation patterns do not include questions.) Then have pairs practice reading the two statements to each other, using correct intonation. Explain that the rising arrow indicates rising intonation, and the falling arrow indicates falling intonation. Remind students to pause slightly between clauses.
- Bring the class together, and have volunteers read the statements. Make any necessary corrections, and ask the class to repeat chorally.
- Elicit additional statements with subordinating conjunctions and write them on the board. (Possible answers: Because she has a knack for languages, she became a translator. Unless you have an ear for music, I don't think you'll enjoy tonight's concert.) Have students practice reading the statements, using correct intonation.

Intonation of sentences with transitions

- Have students study the explanation and the example statements. Then have pairs practice reading the two statements to each other, using correct pitch and intonation. Remind students that the failing line indicates lower pitch.
- Bring the class together, and have volunteers read the statements. Make any necessary corrections, and ask the class to repeat chorally.

Challenge: Write the following transitions on the board:

canoaquantly	otherwise
therefore	nonathulazz
never theless	however

Have pairs create statements that include these transitions. Then have volunteers write their statements on the board for the class to read. Make corrections as needed, and have students repeat.

LESSON PLAN

- E G Listen and practice.
 - 1. If I'd looked at the expiration date, I would have renewed my passport.
 - 2. If I weren't Japanese, I might have needed a visa to enter the country.
 - 3. If we'd left on time, we wouldn't have missed our flight,

Circle the correct pronunciation of each _ed ending.

1. avoided	(1d) /1/	/d/	9. promised	/id/	(II)	/d/	
2. looked	/11/ (11)	10/	10. covered	/id/	11/	(10)	
3. summarized	/id/ /t/	(d)	11. added	(Id)	/07	/d/	
4. arrived	/id/ /1/	(d/)	12. changed	/1d/	7.02	(d/)	
5. owed	/id/ /t/	(10)	13. reported	(Id)	70	/d/	
6. ruined	/1d/ /1/	(101)	14. discussed	/1d/	(III)	/d/	
7. kicked	/1d/ (11)	(d/	15. investigated	(bi)	/1/	/d/	
 mfunded 	(1d) 111	18/	enjoyed	/1d/	117	(107)	

Now practice saying each word aloud and listen to check.*

Practice saying each sentence aloud, paying attention to reductions. Listen to compare."

- 1. If I'd put the film in my carry-on, it wouldn't have gotten damaged.
- 2. If you'd checked the luggage limits, you might have avoided extra charges.
- If my friend's luggage hadn't gotten stolen, he could have gone on the sightseeing tour.
- 4. I probably wouldn't have missed my flight if I had come on time.
- 5. If they'd taken a few simple precautions, their luggage might not have gotten stolen.

Unit 7

Intonation of sentences with subordinating conjunctions

In statements with subordinating conjunctions, it is common to use rising intenation in the first clause and falling Intenation in the second clause. Pause slightly between clausos.

One's EQ can be high


even if one's RI is low.

Even if one's IQ is low.

one's EQ can be high.

Intonation of sentences with transitions

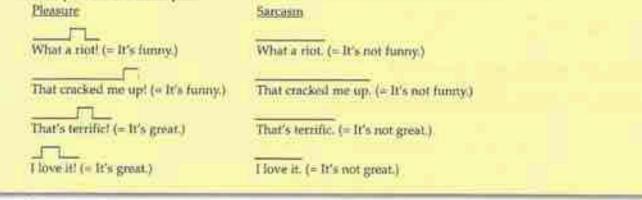
is statements with transitions, it is common to lower pitch after the last stressed syllable of the transition word and pouse after it. Use failing infonation in the rest of the sentence.



She achieved success. However, she doesn't do well on EQ tests.

A	G Listen and practice.	
	 One's EQ can be high even if one's IQ is low. 	
	2. Even if one's IQ is low, one's EQ can be high.	
	 He must have a high IQ. Otherwise, he wouldn't have gotten that job. 	
	 She achieved success: However, ahe doesn't do well on EQ tosts. 	
8	Practice reading each sentence aloud, using the intonation you learned for sentences with subordinating conjunctions. Listen to compare.*	
	 You'll be given an interview as long as you get a high score on the test. 	
	 Unless a new theory emerges, our abilities will continue to be measured with IQ and EQ tests. The IQ test can be an accurate measure of intelligence only if there is such a thing as general intelligence. 	
	 Because the science of investigating the brain is quite new, no theory of intelligence has yet been proved. 	
	 Some people have achieved extraordinary successes, although they didn't have high IQs. 	
	Intelligence is not easy to measure since there isn't just one kind of intelligence.	
	 Although good memory and creativity show intelligence, common sense is important, too. 	
C	Practice reading each sentence aloud, using the intonation you learned for sentences with transitions. Listen to compare.*	
	 No theory of intelligence has yet been proved. Nevertheless, many people believe success depends on high IQs. 	
	 She has a low IQ score. However, her EQ could be high. 	
	 The science of investigating the brain is quite new. Consequently, no theory of intelligence has yet been proved. 	
	 He has a high IQ score. Nonetheless, he didn't get the job. 	
	There isn't just one kind of intelligence. Therefore, intelligence is not easy to measure.	
	Good memory and creativity show intelligence. However, common sense is important, too.	
Un	it 8	
	onation of sarcasm	l

Saying the opposite of what you mean in order to show that you don't think a joke is funny is a type of sarcasm. When someone thinks a joke is funny, the response is usually said with raised pitch. The same response can convey sarcasm if it is said with flattened pitch and at a slower pace.



🛱 Listen and practice.

- 1. What a riot! / What a riot.
- 2. That cracked me up! / That cracked me up.
- 3. That's terrific! / That's terrific.
- 4. I love it! / Flove it.

ਿ

🖾 😡 Listen and practice.

· Refer to the procedure for Exercise A on page TP2.

Practice reading each sentence ...

- First have students circle the subordinating conjunction in each sentence. (1, as long as;
 2. Unless; 3. only if; 4. Because; 5. although; 6. since;
 7. Although)
- Then have pairs practice reading the sentences, using correct intonation. Remind them to pause slightly between clauses.
- Have students read each sentence aloud and then listen for confirmation.

Option: For further practice, have pairs read each sentence again, reversing the subordinate clause and the main clause.

Practice reading each sentence ...

- First have students circle the transition in each sentence. (I. Nevertheless, 2. However, 3. Consequently, 4. Nonetheless, 5. Therefore, 6. However)
- Then have pairs practice reading the sentences, using correct pitch and intonation.
- Have students road each sentence aloud and then listen for confirmation.

• Pronunclation Activities

Unit 8

Intonation of sarcasm

- On the board, write sorcosm. Ask What is the maning of sarcasm? (saying the opposite of what you mean)
- Write on the board Nice shirt. Read it aloud two ways, first with raised pitch to convey pleasure and then with flattened pitch and at a slower pace to convey sarcasm. Ask Hoto can you tell if a comment is surcastic? (Flattened pitch and a slower pace convey sarcasm.)
- Have a volunteer read the explanation aloud. Then have pairs practice reading the sets of example sentences, contrasting their pitch and pace to convey pleasure and sarcasm. Circulate and offer suggestions if students have difficulty.
- Ask pairs of volunteers to read their contrasting sentences to the class.

Language note: Point out that, while there are tips for the intonation of sarcasm, there is no one correct way to communicate a sarcastic remark. While one person may be overtly sarcastic, another may be much more subtle, possibly to the point of leaving the listener uncertain whether or not the speaker is being serious.

Culture note: Body language such as rolling one's eyes or making a facial expression may also accompany a sarcastic remark. In addition to pitch, body language helps the listener interpret sarcasm.

🖾 😡 Listen and practice.

Refer to the procedure for Exercise A on page TP2.

Practice saying each statement ...


- Have partners practice reading the pairs of statements, using the appropriate intonation for pleasure and for sarcasm.
- Have students read each pair of statements aloud and then listen for confirmation.

Option: For more practice, have pairs tell each other jokes. Students can tell their own jokes or the joke in Exercise A on page 90, or the jokes in Exercise D on page 93. Have students respond with one of the senfences from Exercise B. The intonation of the response should indicate whether the listener thought the joke was furny or not.

Challenge: Have pairs create short conversations using the intonation of sarcasm. For example,

- A: Nice job on that presentation. [sancastic tone]
- B: I know. It was horrible, wasn't it? I really had no time to prepare.

Invite pairs to present their conversations to the class. After each presentation, ask students to use a different intonation to make the sarcastic remark express pleasure.



Unit 9

Formal pronunciation, rhythm, . . .

- To introduce the topic, ask: What's the difference between as
 - What's the difference between reading aloud to an autience and reading to oneself? (Possible answer: When you read to yourself, you focus on understanding the text rather than on making sure others understand it.)

Do you profer to read or listen to someone read? Why?

- Read the explanation to the class. Then have students read it to themselves. Ask Did you understand more when you read the explanation to yourselves or when I read it to you? Why do you think that is?
- Have pairs practice reading the example selection to each other, using a regular rhytlun, making fewer reductions, pausing at all punctuation, and separating thought groups. Point out that the single slash (/) in the selection indicates a pause within a sentence or between sentences.
- Bring the class together, and invite a volunteer to read the selection. Ask students to give feedback on the clarity of the reading. Suggest corrections, and have students repeat after you.

G Listen to the selection ...

 After listening to the selection, have pairs practice reading it to each other.

Practice reading each selection ...

- First have students use single slashes (/) to mark necessary pauses in the selections, following the example in the box.
- Then have pairs practice reading the selections to each other. Remind students to use a regular rhythm and to make appropriate pauses.
- Have students read the first selection aloud. Then play the selection so students can listen for confirmation. Repeat with the second selection.

G Challenge: For more practice reading aloud, have pairs choose either the reading on Jules Verne on page 100 or "World's First 'Green' Dealership" on page 106. Tell pairs to read the article aloud to each other, pausing at all punctuation and between thought groups. Remind students to state the title separately with falling intonation. Circulate and assist as needed. Then have students listen to each article, to compare with their reading. (CD5, Tracks 3, 14) If there is time, create groups of four and have pairs read their articles to each other.



Pronunciation Activities

3

Unit 10

Intonation in tag questions

 Tell students to study the explanation and example sentences at the bottom of the page. Then have pairs practice reading the sentences to each other, using correct intonation. Explain that the falling arrow indicates falling intonation. Circulate and offer feedback as needed.

Note: The chart continues on page P10.

LESSON PLAN

- Practice saying each statement two ways, first with intonation showing pleasure and then sarcasm. Listen to compare after you say the statement each way.* (Note that your choices may differ from what you hear on the audio.)
 - 1. That's hysterical! / That's hysterical.
 - 2. That's so funny! / That's so funny.
 - 3. What a scream! / What a scream.
 - 4. What a hoot! / What a hoot.

- 5. That's hilarious! / That's hilarious:
- 6. That's too much! / That's too much.
- 7. That really tickled me! / That really tickled me.

Unit 9

Formal pronunciation, rhythm, and intonation for reading aloud

Because It's more difficult to understand language when it is read rather than spoken in conversation, read with a regular rhythm and use fewer reductions. If there's a title, state it separately with failing intensition. Pause at all punctuation, and separate sentences into thought groups.

Rocket-delivered mail

On June 8, / 1959, / a rocket / carrying three thousand letters / was launched from a submarine in the ocean / and delivered to a U.S. naval station in Florida. / Some people believed / the age of rocket-delivered mail had begun. / But rocket-delivered mail / was a bust.

🔝 💭 Listen to the selection. Then practice reading it aloud.

Rocket-delivered mail

On June 8, 1959; a rocket carrying three thousand letters was launched from a submarine in the ocean and delivered to a U.S. naval station in Florida. Some people believed the age of rocket-delivered mail had begun. But rocket-delivered mail was a bust.

Practice reading each velection aloud. Then listen to compare. (Note that your choices may differ from what you hear on the audio.)

1. Smell-O-Vision

In 1960, the movie Scent of Mystery combined visual images with releases of odors into the theater. The movie-maker predicted this technology would be used in all movies of the future. Smell-O-Vision was a flop.

2. Cryonics for immortality

In the 1960s, Robert Ettinger's book The Prospect of Immortality argued that people with fatal illnesses could have their bodies frozen before death and, once a cure for the illness was found, could then be thawed and cured. This would permit us to live beyond our natural life. This technology never took off.

Unit 10

Intonation in tag questions

When a tag question follows a statement to which a speaker anticipates agreement, both the statement and the tag question are said with falling intonation. The main stress in the tag question talls on the auxiliary verb and not on the pronoun. Note that there is generally no pause at the comma.

It's really shocking, but't it?

It's not welly surprising, is it?

They'll come up with a solution, won't they?

She didn't speak out against that project, did she?

It really makes you feel angry, doesn't it?

	It's really shocking, isn't it? The	y'll come up s	with a solution, y	won't they?
	It's not really surprising, is it?	didn't speak i	sit against that	project, did she?
ĺ	 Listen and practice. (Each sentence is said two ways.) 1. It's really shocking, on't it? 2. It's not really surprising, is it? 3. It really makes you feel angry, doesn't it? 4. They'll come up with a solution, won't they? 5. She didn't speak out against that project, did she? 			
l	Listen to the following tag questions. Check to indicate expects an answer.	if each one an	ficipates agreem	ent or
		Anticipa	tes agreement	Expects an answer
	 That's really appalling, isn't it? He's worried about his children, isn't he? It really makes you feel good, doesn't it? 		0	0 0
	 It wasn't really true, was it? They're going to do something about that problem, It's not really important, is it? 	aren't they?	0	0
	 You heard that on TV, didn't you? You'll support us, won't you? Now practice saying each tag question aloud and listen to 	to compare.*	0	0
3	Practice saying each tag question two ways, first to expret to express a genuine question. Listen to compare after you s	ss anticipated		then
	1. It really makes you stop and think, doesn't it?	and the second sec		
	2. They're concerned about global warming, aren't the	iý?		
	3. It won't be easy to talk them into dropping trade to	riffs, will it?		
	4. The president's economic policy is effective, isn't it	20		
	5. The benefits of globalization are very clear, aren't th	wy?		
	6. The benefits of globalization aren't very clear, are ti	1.1		
	7. There's no turning back, is there?			

LESSON PLAN

languagedownload.ir

- Have students study the explanation and example sentences at the top of the page. Then have pairs practice reading the sentences to each other, using correct intonation. Explain that the rising arrow indicates rising intonation. Circulate and offer feedback as needed.
- Write the following sentence on the board: Thot's really wonderful, an't W1

Read the sentence two ways: First say both the statement and tag question with falling intonation, and then say the statement with falling intonation and the tag question with rising intonation. Ask What does each intonation convey? (The first intonation pattern anticipates agreement, and the second expects an answer.)

 To check understanding, read the example sentences to the class, varying intonation for anticipated agreement and for an expected answer. Have students identify the meaning each intonation expresses.

A Listen and practice.

Refer to the procedure for Exercise A on page TP2.

📴 😡 Listen to the following tag questions ...

· To neview, ask:

- What intention do you use in a tag question to anticipate agroement? (Both statement and tag question are said with falling intonation.)
- What intention do you use when you expect an answer to a tag question? (The statement is said with falling intonation, and the tag question is said with rising intonation.)
- Before students listen, have them read the items and note the check baces.
- Then have students listen to the tag questions and check the correct boxes.
- Tell students to compare answers with a partner. Then go over the answers as a class.

Now practice saying ...

 Have students say each tag question aloud and then listen for confirmation.

Practice saying each tag question ...

- Have pairs practice saying each tag question two ways, using appropriate intonation.
- Then have students read each tag question aloud two ways and then listen for confirmation.

O Option: Refer students to the Conversation Snapshot on page 114. Have them read the two conversations and decide what type of intonation is recessary for each tag question. (In both cases the speaker anticipates agreement, so both the statement and the tag question should be read with falling intonation.) Then have pairs practice reading the conversations together. Have students listen to compare their intonation, with the Conversation Snapshot. (CD 5, Track 19)

Challenge: Have pairs create short conversations using Ways to react to world issues and news on page 114. Tell students to use intonation in two ways, both to show that the speaker anticipates agreement and to represent a question to which the speaker expects an answer. Invite pairs to read their conversations to the class. Have students decide from the intonation whether the speaker anticipates agreement or expects an answer.

Pronunciation Activities

Grammar Booster

Note about the Grammar Booster

Many will elect to do the Grammar Booster as selfstudy. However, if you choose to use the Grammar Booster with the classroom activity instead, teaching notes are included here.

Unit 1

Stative verbs

- On the board, write 1.1 love chocolatel Z.1 am loving chocolatel To check student knowledge, ask Which sentence is preferred? (1) Why? (Love is a stative or non-action verb and is not usually used in the continuous.)
- Have a volunteer read the first explanation and example sentences in the Grammar box. Write on the board believe, understand, Ask What does each statice out express? (They both express a mental state.) Then elicit additional stative verbs and what they express. (Possible answers: amaze: emotion or mental state; exist: description; please: emotion or mental state; suppose: mental state)
- Call on a student to read the second explanation. Then have pairs take turns reading the sets of example sentences with Non-action and Action meanings.
- Read the Note, and call on volunteers to read the example sentences. Stress that continuous forms of certain stative verbs are common in spoken English but should not be used in formal writing.

Option: Write the following sentences on the board, or photocopy and distribute them. Tell pairs to decide if the stative verb in each sentence shows a non-action or an action meaning.

- 1. I have been seeing John for over a year now.
- 2. We have a problem with flooding in our basement.
- 3. This material feels nice and soft.
- 4. You look really good in that jacket.
- 5. Kerry is appearing in a new feature film.
- 6. The kids are looking at the elephants in the zoo-

(Answers: 1. action, 2. non-action, 3. non-action, 4. non-action, 5. action, 6. action) Then have students use the verbs to write sentences that depict the alternate meaning. Have students share their sentences with the class. (Fossible answers: 1. I saw John yesterday, 2. They're having a discussion about which course to sign up for. 3. I'm feeling the sweater to see if it's dry, 4. She was looking for a way to realize her childhood dream. 5. Jim's long-term goat appeared difficult to achieve. 6. The weather for tomorrow looks cold and windy.)

Challenge: Have students reread the second explanation. Then refer students to the list of stative verbs in the Appendices, page A4, and have them choose three starred verbs. Have students work together to write three pairs of sentences — one using the verb with a non-action meaning and one using the verb with an action meaning. Cinculate and assist as needed.

Decide if each stative verb ...

- Have students check the correct boxes and complete the sentences individually.
- Then have students compare answers with a partner.
- . Bring the class together and ask:
 - Which non-action verbs express a mental state? (1. doubts, 6. doesn't remember)
 - What does the non-action perb costs express? (measurement)
 - Which non-action verb expresses possession? (2. has)
- . Go over any questions.

Note: If students are unsure which stative verbs have an action meaning, have them consult the list in the Appendices, page A4.

Challenge: Have students use the stative verbs in items 1–3 and 5–8 to create sentences with the alternate action or non-action meaning. (Note that cost, item 4, does not have an active meaning.) Have students share sentences with a partner. (Possible answers: 1. We were doubting her ability to get the job done on time. 2. They're not having lunch at home today. 3. Philip thinks the rule will be hard to enforce. 5. The bookstore has two copies of the book you ordered. 6. I was remembering the old songs I used to sing as a child. 7. I included my cell phone number on the application. 8. Ellen saw immediately how the movie would end.)

Grammar Booster

The Grammar Booster is optional. It provides more explanation and practice, as well as additional grammar concepts and review.

Unit 1

Stative verbs

Stative (nen-action) verbs express mental states, emotions, perceptions, descriptions, relationships, possession, misasiarements, and other conditions, rather than actions. They are not usually used in the continuous or perfect continuous, even when they describe a situation that is in progress.

Many people believe the environment should be the government's top projecty.

NGT Many people are believing the environment should be the government's top priority.

She has aways understood that job satisfaction was important to the employees.

NOT She has always been unnerstancing that job satisfaction was important to the employees.

Some stative verbs have both non-action and action meanings. A stative verb that has an action meaning may be used in the continuous.

Non-action steaning

That's ridiculous! (description) She has two children (possession) Do they have my fish? (possession) We think litese laws are unfair, intental state: opinion)

That perfume smells beautiful! (perception)

How does the soup taste? (perception)

This garden looks intelected, (description)

He's very thin. How much does the weigh? (measurement)

Action meaning

You're being ridiculous! (act in a hidroutous wity) Site's having another baby soon. (act of giving term) What are we having for dineer? (act of eating) We're thinking of organizing a protect, (act of planning) The customer is smelling the performes. (act of amelling) I'm tasting the soop to bee if it needs salt, (act of tasting) The customer is fooking at the howers. (act of looking) The nume is weighing the patient, (act of weighing)

NOTE: In informal spoken English, certain stative verbs, especially want, need, and have to, and becoming common in the continuous:

Fin really wanting it cup of good coffee. Let a go into that coffee bar John called. He says he's needing to talk to you. Please give him a call, We're so busy! We're having to rewrite all these reports before tomorrow.

For a complete list of stative verbs, see the Appendices, page A4.

Decide if each stative verb in parentheses has an action or a non-action meaning. Then complete each sentence with the simple present tense or the present continuous.

	\$2.5mm	249-41500	
1.	П	×	Sara doubts (doubt) that she'll get a promotion since she's been here less than a year.
2,	U.	8	Ms. Linder's skills are excellent, and she has (have) experience working in the field.
3.	Ø.		Philip is thinking (think) about moving abroad to teach for a year.
4,	0	R	The training she needs to achieve her goal costs (cost) more than she was planning to spend.
5.	N.		We 're having (have) dinner at 6:00 today so we can go to Jane Goodall's lecture on changes at Gombe.
6,	11	12	Michael doesn't remember (not remember) where the meeting will take place.
7.	2	0	1 'm including (include) some diagrams with my paper to explain my theory.
8.	¥.	10	The doctor is seeing (see) another patient now.

Unit 2

Adjective clauses: overview

Adjective clauses	Examples			
to identify or give additional information about a person	The physicist	who made that discovery that	teachers at my university.	
 relative pronoun can be subject or object of clause 	The psychologist	whom that he interviewed who	did a study about lying.	
to identify or give additional information about a place or thing	The building	that is on your left	was formerly a private palace.	
 relative pronoun can be subject or object of clause 	The article	(that) (which) I read yesterday	is fascinating.	
to show possession	Paris, whose mose	n house you admired is a famous sums hold so many treasures, is whose origin is unknown, was	a favorite destination for tourists	
to modify a noun of place	The town white	re they live hich they live in they live in	tiful parks and squares.	
to modify a noun of time	i car() remember the year (when) (that) we visited them for the first time. (in which)			

Underline the best word or words to complete each sentence.

- 1. Parents (who / which) spond time with their children give them a sense of security.
- 2. The city (that / in which) my father grew up was destroyed during the war.
- 3. The Miller family, (whose / who) house is for sale, hopes to find a buyer soon.
- 4. [want to buy a cell phone (who / that) has a digital camera function.
- 5. The star of the film, (whom / which) we had hoped to meet, didn't come to the reception.
- 6. I will never forget the time (when / who) I told the truth and was punished for it.
- 7. The woman (who / which) used to teach English at my school is now the director there.
- The Sun Times, (whose / which) is the best newspaper in town, recently
 published an article about the social uses of lying.

Adjective clauses with quantifiers

Some adjective clauses may include a quantifier that refers to a previously mentioned noun or noun phrase. These clauses are constructed as follows: quantifier + of + relative pronoun (whom, which, or whose).

- He consulted three doctors, all of whom confirmed the original diagonals.
- I can think of several possible explanations, none of which justifies their behavior.

The reporters questioned the president, one of whese strengths is his ability to remain calm under pressure.

Adjective clauses that include quantifiers appear more often in written than spoken English.

Unit 2

Adjective clauses: overview

- Have students skim the information in the first. column of the chart to review the uses of adjective clauses.
- · Focus on each horizontal section of the chart. Have volunteers read the example sentences. If appropriate, elicit additional example sentences for each section.
- · After the class has gone through each section, point out that adjective clauses can be divided into restrictive and non-restrictive clauses. (Note that restrictive and non-restrictive clauses are taught on the Writing page.) Ask:
 - What does a restriction clause do? (it gives information that is needed to identify the noun or pronoun it modifies.)
 - What does a non-restrictive clause do? (It gives additional information that is not necessary to identify the noun or pronoun it modifies.)
 - Which of the two types of clauses can be omitted from a sentence without affecting its meaning? (a nonrestrictive clause)
- Have students skim the example sentences in the chart and note the restrictive clauses and nonrestrictive clauses. [Only the example sentences in section 3 - to show possession - that begin Paris and The precious shore are non-restrictive.)
- Tell students that the relative pronoun that cannot be used with non-restrictive clause. Also remind students that a non-restrictive clause requires a comma before and after (or a comma before and a period after when the clause comes at the end of the sentence).
- · Write the following on the board and have students note the commas in sentence 1 and the comma and period in sentence 2;
 - 1. Tom who has worked for our company for eight years, liad to his bass.
 - Z. Tom lind to his bass, which was a surious mistake.

Option: Write the following sentences on the board. Call on students to add commas to the sentences where they are necessary.

- 1. The person that we are folking about is standing ovar tharm
- I. My mother who had never used a computer learned to surf the Internet.
- 3. The banch that is in front of the library was donated by the class of 1987.
- 4. Tabor wheth fown square is 100 years old is a popular tourist distinction.
- 5. This summer we are going to Vienno which a where my husband was horn.

(Answers 2. My mother, who had never used a computer, learned to surf the Internet. 4. Tabor, whose town square is 100 years old, is a popular tourist destination. 5. This summer we are going to Vienna, which is where my husband was born.)

Challenge: Have pairs write five sentences with adjective clauses, one for each category in the chart. Tell students to include both restrictive and nonrestrictive clauses. Circulate and check as students work. Then have pairs swap sentences and identify the restrictive and non-restrictive clauses.

Underline the best word ...

- Have students look at the noun before each parenthetical choice of words. Have pairs decide. whether the noun is a person, place, or thing, (1. person, 2. place, 3. person, 4. thing, 5. person,

 - thing [time], 7. person, 8. thing) Ask: Which works introduce an adjective chause about people? (who, whom, that, whose)
 - Which words introduce an adjective chuse about place? (which, that, where, in which)
 - Which words introduce an adjective clause about things? (which, that)
 - Which words introduce an adjective clause about time? (when, that, in which)
- Have students complete the exercise individually and then compare answers with a partner.
- Bring the class together and go over any questions. Then ask:
 - How is the adjusting clause used in each sentence? (1. to identify people; 2. to identify a place; 3. to give additional information about people; 4. to give additional information about a thing; 5. to give additional information about a person. 6. to identify a time; 7. to identify a person; 8. to give additional information about a thing)

Adjective clauses with quantifiers

- Have a volunteer read the explanation in the Grammar box. Then have students read the example sentences to themselves. Ask:
 - in the first sentence, what does all of whom refer to? (three doctors)
 - In the second sentence, what does none of which refer to? (several possible explanations)
 - In the third sentence, what does one of whose refer to? (the president)
- Ask Are the adjective clauses in these sentences restrictive or non-restrictive? (non-restrictive) Point out that quantifiem can be used only with non-restrictive. clauses.
- Have students skim Some expressions of quantity used with of. Elicit additional example sentences. (Possible answer: I spoke to both managers, neither of whom was willing to take romponsibility for the mistuke.)
- Read aloud the last explanation about adjective. clauses with quantifiers. Add that students might also hear quantifiers used in formal spoken contexts.

Complete each sentence ...

- Have students decide whether each adjective clause refers to a person or a thing. (1, thing: products;
 2. person: children: 3. person: students; 4. thing: articles; 5. person: parents) Review the construction quantifier + of + union, which, or whose. Then ask:
 - Which rolation pronoun can you use with a quantifier that refers to things? (which)
 - Which relative providents can you use with a quantifier that refers to people? (whom, whose)
- Have students do the exercise in pairs. Circulate and assist as needed. If students have difficulty, tell them to make sure the verb in the sentence agrees with the quantifier. Explain that both of and writher of are used when talking about two people or things.
- Bring the class together and go over the answers.

Challenge: Have pairs rowrite items 1, 2, and 4, using different expressions of quantity from the list on page G2. (In items 3 and 5, no other quantifier retains the same meaning.) Tell students to make any necessary changes. Ask volunteers to read their sentences to the class. (Possible answers: 1.... only some of / half of which work, 2.... all of / some of whom always make4.... each of which deals....)

Grammar for Writing: adjective clauses ...

- Read the first explanation in the Grammar box. Then have students review the definitions of a clause and a phrase in the Remember note. Focus on the example sentences. Ask:
 - In the clause in the first sentence, what is the subject? What is the verb? (The subject is the relative pronoun which. The verb is is.)
 - Does the phrase in the second sentence have a subject and a verb? (No. A phrase doesn't have both a subject and a verb.)
- Tell students that there are two ways to reduce an adjective clause to an adjective phrase. Ask a volunteer to read the first way. Then have students look at the example sentences and notice that the relative pronoun who and the verb was were dropped. Tell students that this kind of adjective phrase can also start a sentence. <u>The first Greek histories</u>, *Heroletus wrote about the wars between ancient Greece* and Persia.
- Write on the board Rome, which is the copital of Italy, is one of the world's oldest cities. Have students identify the adjective clause, (which is the capital of Italy) Tell the class to rewrite the sentence, changing the clause to a phrase. (Rome, the capital of Italy, is one of the world's oldest cities.) Write the sentence on the board for confirmation.
- Ask a volunteer to read the second way to reduce an adjective clause to an adjective phrase. Review that a present participle is the base form of a verb + -ing. Have students study the two pairs of sentences and notice that the relative pronouns (which, who) and verbs (contains, tamper) were replaced by present participles (containing, tampering). Tell students that this type of adjective clause can be placed at the beginning or end of a sentence as well as in the middle. Containing 206 sentrate bases, the finanan skeleton is a strong and flexible structure. The human skeleton is a strong and flexible structure, containing 206 sentrate bases.

- Ask a volunteer to read the last explanation in the Grammar box. Point out that when an adjective phrase such as a very practical and hardworking woman appears in the middle of the sentence, it must follow the noun or pronoun it gives additional information about—in this case, My grandmather.

Reduce the adjective clause

- . To introduce the exercise, ask:
 - In which sentences does the adjective classe include a relative protector and a form of the terb bo? (1. who is; 2. which are; 5. which is)
 - How can these adjective clauses he valuend to adjective phrases? (Drop the relative pronoun and the verb bc.)
 - How can the adjective clauses in the other sentences be reduced to adjective planses? (Drop the relative pronoun and use the present participle of the verb.)
- After students complete the exercise individually, have them compare answers with a partner.

Option: To provide more practice reducing adjective clauses to adjective phrases, write the following sentences on the board, or photocopy and distribute them. Have pairs reduce the adjective clauses to adjective phrases.

- Tucker College, which is fanyous for its football team, has 5,000 students.
- Yoga, which reduces stress for many people, is a popular form of exercise.
- Versace, who is a well-known Italian clothing designer, often lends clothing to celebrities.
- The Internet, which allows people to send each other messages instantaneously, has changed the way we communicate.

(Answers: 1. Tucker College, famous for its football team,; 2. Yoga, reducing stress for many people,; 3. Versace, a well-known Italian clothing designer,; 4. The Internet, allowing people to send each other messages instantaneously,)

TG3

2020

Complete each sentence with a quantifier from the box and the correct re Use each quantifier only once.	lative pronoun.
all of each of neither of one of both of	
 I know many commercials make false claims because I've bough one of which works. 	ht many advertised products, only
 He's upset with his three children, each of whom always sharing chores at home. 	s makes up a different excuse to avoid
3. The teacher punished the six students, all of whom we	tre caught cheating on the same exam.
	nonesty in the workplace, should be
Grammar for Writing: adjective clauses reduced to adjective phrases	REMEMBER
Adjective clauses can be reduced to adjective phrases. clause Hawaii, which is known for its beautiful topogtaphy and climate, lies in the middle of the Pacific Ocean. <u>phrase</u> : Hawaii, known for its beautiful topogtaphy and climate, lies in the middle of the Pacific Ocean.	A clause is a group of words that has both a subject and a verb. A phrase is a group of words that doesn't have both a subject and a verb.
There are two ways to reduce an adjective clease to an adjective phrase:	
 When the adjective clause contains a form of the verb be, drop the relative pronour Herodotus, who was the first Greek historian, wrote about the wars between ancien Herodotus, the first Greek historian, wrote about the wars between ancient Greece a 	t Groece and Persia
2. When the adjective clause does not contain a form of the verb be, drop the relative participle of the verb. The human skeleton, which contains 206 separate bones, is a strong and flexible structure. The human skeleton, containing 206 separate bones, is a strong and flexible structure. Those who tamper with the smoke detector will be prosecuted	pronoum and use the present
Adjective phrases are common in writing. They often begin with an article or with work type of, the kind of. My grandmother, a very practical and hardworking woman, made clother for the entire The largest city in Turkey, intental is at the point where Europa joins Asia. They're looking for a quiet place to tive, preferably one in the suburbs. Champelies, a type of edible musthroom with a rich yellow color, are very expensive.	
These plants are in the caches family, the kind of vegetation with the most tolerance for	or a hot, dry climate

Reduce the adjective clause in each sentence to an adjective phrase.

- James Bond, who is one of the best-known movie characters, often uses a fake identity when he is on a mission.
- 2. LaFontaine's Fables, which are short tales of animals behaving like people, comment on human nature.
- 3. Executives, who fail to accept responsibility for their mistakes often lose the trust of their employees.
- "The Boy Who Cried Woll," which teaches the moral that liars are never believed even when they tell the truth, is a fable by Aesop.
- Compassion, which is believed to be the source of moral behavior, develops in children at a very young age.

On a separate sheet of paper, combine each pair of sentences. Use the second sentence as an D adjective phrase. 1. Aesop wrote a lot of fables using animal characters. (Aesop was a Greek writer living in the sixth century B.C.) Assos, a Greek writer living in the sisth sentury &C, write a list of Fables wing animal characters 2. My nephew Brian enjoys volunteering in a local hospital. My nephew Brian, a man of great compassion and (My nephew Brian is a man of great compassion and integrity.) integrity, enjoys volunteering in a local hospital 3. Margo Farmer is an honest and independent legislator. Margo Farmer, one legislator never influenced by any (Margo Farmer is one legislator never influenced by any special interest groups,)special interest groups, is ar 4. The morality play offers moral instructions by presenting good and evil as human characters. (The morality play is a type of play once popular in the fifteenth and sixteenth centuries.) (See below for answer to items 4, 5, and 5. Making up an excuse for being late can get a person into trouble. (Making up an excuse for being late is the kind of mistake most common among office workers.) 6. A lot of money was raised at last night's concert. (Last night's concert was the biggest charity event of the year.) Unit 3 Describing past actions and events: review The past of be and the simple past tense lise for completed actions and states and for those that occurred at a specific time in the past. He was here at 10:00 and left this message. The past continuous Use for one or more actions in progress at a specific time in the past. The baby was sleeping and the older children were eating dinner when we anwed. The present perfect Use for actions completed at an unspecified time in the past. She has already informed her munager about the problem. I've stayed at that hotel three times. The past perfect Use for an action that occurred before another past action. They had already made a decision when we called to discuss the matter. The past perfect continuous Use for a continuous action that had occurred before another past action, We had been working in the garden for two hours when the storm began. Used to / would Use used to far past aituations and habits that no longer exist. Use woold or used to for actions that were repeated regularly in the past. When she was younger, she never used to be afraid of anything. in those days, we would take a long walk every evening after supper. The future as seen from the past lise was / were going to + the base form of a verb to express future plans someone had in the past.

Hit was going to start his own business, but he couldn't get a loan.

Would + the base form of the verb can also express the future as seen from the past, but only after statements of knowledge or belief.

We always thought that she would become an actress, but she decided to strary law

Answers for Exercise D, continued:

4. The morality play, a type of play once popular in the fiftmenth and sixteenth conturies, ofters moral instructions by presenting good and evil as human characters. 5. Making up an excuse for being late, the kind of mistake most common among office workers, can get a person into trouble. 6. A lot of money was raised at last night's concert, the biggest charity event of the year.

On a separate sheet of paper, ...

- Have students scan the pairs of sentences. Tell them to note the noun phrase that each adjective phrase will modify. (1. Aesop; 2. My nephew Brian; 3. Margo Farmer; 4. The morality play; 5. Making up an excuse for being late; 6. last night's concert)
- Have students do the exercise in pairs. Then go over any questions as a class.

Option: Have pairs take turns reading the sentences, changing the adjective phrases to adjective clauses. Remind students to choose the correct relative pronoun. (1. Aesop, who was a Greek writer ...; 2. My nephew Brian, who is a man ...; 3. Margo Farmer, who is one legislator ...; 4. The morality play, which is a type ...; 5. Making up an excuse for being late, which is the kind ...; 6.... last night's concert, which was the biggest charity event ...)

Unit 3

Describing past actions and events: review

- Give students a few minutes to read the seven headings and explanations in the review. Point out that most of the material reviews the grammar points covered in units 1 and 3.
- Focus on used to and would. Explain that it is common in writing to use used to at the beginning of a paragraph and then continue with would in the following sentences that provide further details. Write the first sentence on the board When I wou youngar, I used to exercise a lot—and have students suggest additional details. (Possible answers: I would take an aerobics classes every morning, I would go dancing a couple of times a week. I would also play volleyball with friends on the weekend.)

- Call on a volunteer to read the first explanation and example sentence under The future as seen from the past. Have students suggest additional sentences describing things fivey had planned to do but didn't for some reason. (Possible answer: I was going to take a translating course, but it wasn't offered in the spring.)
- Have a student read the second explanation and example sentence. Point out that the future as seen from the past is also used after such verbs as understood, believed, and claimed. Write these verbs on the board for reference, and have students suggest sentences using them. (Possible answer: She claimed that she would learn how to drive, but she never did.)

Challenge: Have students write a paragraph describing. five activities they used to do regularly. Instruct students to use used to and would appropriately in their paragraph. Collect the papers and give feedback.

Correct the errors

- Have students do the exercise individually. Refer them to the review of past actions and events on page G4 if they need help.
- Bring the class together and go over the answers. Call
 on students to explain each error and the best way to
 correct it. Note that for item 2 there are two possible
 corrections.

Unit 4

Infinitive and gerund phrases ...

- · Have students read the first explanation in the
- Grammar box and the example sentences. Aak: Which sentence includes the subjunctive form? (the first one)
 - What is the expression of urgency, obligation, or advisability? (It is essential)
 - What is the verb? (find)
 - What is the infinitive plurese in the second sentence? (to find)
- Write the following sentences on the board. Have students rewrite them, using an infinitive phrase instead of the subjunctive.
 - It is crucial that Sarah net forget the concert tickets.
 - It is necessary that we arrive at the airport two hours before our flight.
 - 3. It is desirable that you bring a gift to the party.

(Answers: 1. It is crucial for Sarah not to forget; 2. It is necessary for us to arrive; 3. It is desirable for you to bring)

- Have students read the second explanation and the example sentences. Ask:
 - Which sentence includes the subjunctive form? (the first one)
 - What is the expression of urgency, obligation, or advisability? (Dr. Sharpe recommends)
 - What is the verb? (spend)
 - What is the gerund plantse in the second sentence? (spending)
- Write the following sentences on the board. Have students rewrite them, using a gerund phrase instead of the subjunctive.
 - The directors proposed that the sity build a new stadium.
 - The professor suggests that students not postpone studying for the exam.
 - He recommends that you meditate at least four hours a week.

 Read aloud the final explanation, and have students skim the example sentences.

On a separate sheet of paper, ...

- Have students scan the verbs and adjectives of urgency, obligation, and advisability and determine which ones will be followed by a gerund and which will be followed by an infinitive, (1. infinitive, 2. gerund, 3. gerund, 4. infinitive, 5. object before an infinitive OR gerund, 6. infinitive) If necessary, refer students to page A3 in the Appendices to review which verbs can be followed by a gerund or an infinitive.
- Then have students rewrite the sentences. Have students focus on items 4 and 6, and remind the class to change the pronoun as appropriate. (4. for us; 6 for her)
- Go over the answers as a class. Point out that items 1, 4, and 6 can be rewritten both with and without a pronoun. Remind students that infinitive or gerund phrases used without a pronoun refer to people in general. Note that it is also correct to use a possessive pronoun before a gerund phrase. See items 2, 3, and 5.

Unit 5

More phrases that make non-count nouns ...

 Have students read the heads in the chart and skim the phrases. Divide the class into four groups and assign a category to each group. Tell students to create pairs of sentences—one sentence using a phrase + non-count noun, and another sentence using just the non-count noun. For example, I would like to order a cup of coffee. If I drink coffee after dimer, I can't aleep. Have groups share their sentences.

Note: The chart continues on page G6.

- Correct the errors with past forms.

 - Fionence has been walking for several hours before she realized that her wallet was missing. ased to practice OR would practice
 As a child, huwes practicing the plano for hours every day. Then he stopped taking lessons.
 - 3. Eleanor's neighbor was here at noon and had left some flowers for her.
 - 4. "Lhave seen that movie last year, and I thought it was great," Frank exclaimed.
 - 5. When the power went off, bead an article in this morning's paper.
 - 6. Before this morning, I surver look a yoga class.
 - 7. [am going to travel to Venice this summer, but I can't take time off from work.
 - 8. He working on the problem all morning when he finally found the solution.

Unit 4

Infinitive and gerund phrases in place of the subjunctive

It is often possible to use an infinitive phrase after adjectives of urgency, obligation, or advisability with almost the same meaning as the subjunctive.

It is essential that John find the time each day to relax. = it is essential for John to find the time each day to relax.

It is also often possible to use a gerund phrase after verbs of urgancy, obligation, or advisability with almost the same meaning as the subjunctive.

Dr. Sharpe recommends (Inst) you spend a few moments relating = Dr. Sharpe recommends spending a few moments relaxing.

Note that when an infinitive or gerond phrase is used without a pronoun, it usually refers to people in general. It is essential to find the time each day to celas.

Dr. Sharpe recommends spending a few moments relaxing

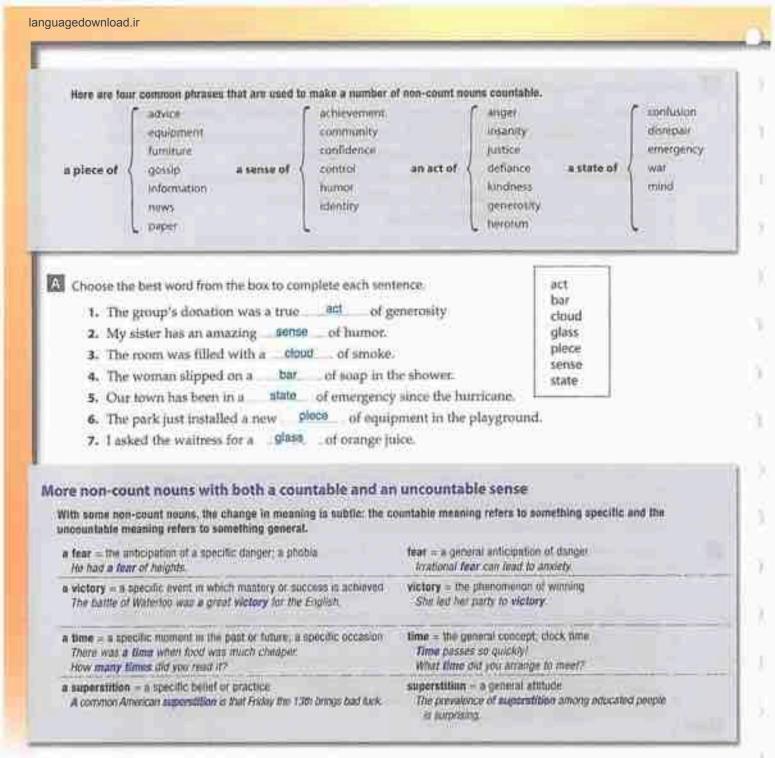
On a separate sheet of paper, rewrite each sentence with an infinitive or a gerund phrase. Make any necessary changes.

- 1. It is crucial that you practice feng shui. It is trustal to practice OR It is crucial for you to practice
- The article suggests that you carry several lucky charms. The article suggests your carrying ... OR The article suggests your carrying ... OR The article
- 3. The manager recommended that they finish the project before the holiday. The manager recommended
- 4. It is important that we get enough sleep every night it is important to get OR it is important for us to get
- 5. The directions advise that you throw sait over your shoulder. The directions advise throwing OR The
- directions advise your throwing . CB The strentions advise you to throw It is necessary that she arrive at the theater by 4.00 PM. 6.
- It is necessary to arrive GR It is necessary for her to arrive

Unit 5

More phrases that make non-count nouns countable

Natural phenomena	Foods	Drinks and liquids	Housebold products
a bolt of lightning	a bar of chocolate	a bottle of water	a bar of soap
a breath of air	a clove of garic	a carton of milk	a tube of toothpaste
a dap of thunder	a cup of sugar	a cup of colles	a box of detergent
a cloud of smoke	a teaspoon of salt	a glass of juice	a can of cleanser
a drop of rain	a loaf of bread	a liter of gasoline	
a gust of wind			
a ray of sun			



Complete each pair of sentences. Write a before a noun where necessary. Write X if a noun should not have an article.

a. Will people ever learn to control their phobias? Only 8... time can tell.

b. There has never been <u>a</u> time when people didn't try to interpret their dreams.

- a. If you have __8__ fear of flying, you shouldn't take a job that requires overseas travel.
 b. Psychologists agree that __X__ fear is a universal emotion.
- 3. a. Ignorance and fear may sometimes lead to X superstition.

b. There is _ ₽__ widely held superstition that knocking on wood brings good luck.

4. a. The coach's tactics helped the team win _____ major victory in last night's game.

b. Everyone cannot always experience the joy of ... X ... victory; someone has to lose.

LESSON PLAN

languagedownload.ir

- Read the explanation in the Grammar box. Have students skim the phrases and nouns. Elicit an example sentence for each phrase and write them on the board. (Possible answers: He gave his son a piece of advice about paying his bills on time. I think it's important to have a sense of humor, don't you? His offer was an act of kindness. The country is in a state of confusion.)
- Have students suggest sentences using the same noun in an uncountable sense. Write them on the board to compare. (Possible answers: It's easy to give advice and hard to follow. Humor has health benefits. The whole town talks about his kindness. The doctor said I might experience confosion after taking the medication.)

Option: Tell students to keep their books closed. Divide the class into two teams. Alternate giving teams a non-count noun from one of the charts. Have students use the noun with a phrase to make it countable. (Possible answer: sugar, a box of sugar) Use a selection of 15 to 25 nouns, depending on available time. Give one point for each correct phrase + noun. The team with the most points wins.

Choose the best word ...

- Have students cover the sentences with a ploce of paper and scan the list of words in the box. Ask Which non-count nouns might these words be combined with? (Possible answers: an act of insanity; a bar of chocolate; a cloud of dust; a glass of water; a piece of candy; a sense of danger; a state of innocence)
- Then have students complete the exercise individually. Have them compare answers with a partner.

Challenge: Elicit sentences using the phrases from the exercise with other nouns. (Possible answer: The house was surrounded by a cloud of dust.)

More non-count nouns with both a countable ...

- Read the explanation in the Grammar box aloud. Then have partners take turns reading the pairs of example sentences.
- Elicit other non-count nouns that have both a countable and an uncountable sense, such as noise, room, and work. Ask partners to create sentences for each sense. (Possible answers: 1. <u>A noise</u> from the kitchen interrupted my studying. Too much <u>noise</u> can lead to hearing damage. 2. It's relaxing to sit in a room with a view of the ocean. There's no more <u>noom</u> in this closet. 3. The museum has many <u>works</u> of art. <u>Work</u> takes up most of my day.)
- Bring the class together and have students share their sentences.

Option: Write these sentences on the board, and have students indicate whether the underlined non-count noun has a countable or an uncountable sense.

- 1. The team celebrated vistory over its opponents
- 2. I remember a time when I had fewar worries.
- 2 It's very difficult to overcome four.
- 4 A college education was once more affordable.
- 5. Superstition used to be more common

(Answers: 1. uncountable, 2. countable, 3. uncountable, 4. countable, 5. uncountable)

Complete each pair of sentences ...

 After students complete the exercise individually, have them compare answers with a partner.

Bring the class together and go over any questions.

Challenge: For more practice, have pairs write one sentence for each non-count noun in the Grammar box. Have them use either a countable or an uncountable sense and leave a space before the noun. Then have pairs swap papers and add articles where needed. Circulate and assist as needed.

Article usage: overview

- Before atudents open their books, ask: What is the definite article? (the) What are the indefinite articles? (a, an)
- Focus on the use of articles in general statements. Call on a volunteer to read the explanation and example sentence under the heading Indefinite article. Then have another student read the explanations and the example sentences under the heading Definite article. Point out that, unlike the indefinite article, the definite article can be used with both count and non-count nouns. Finally, read aloud the explanations and example sentences under the heading No article.
- Have students look at the second row of the chart. Then ask Woodd you use the indefinite article, the definite article, or no article for the first mention of a noun? (the indefinite article or no article)
- On the board, create a chart like the one following. Have a student read aloud the explanations and example sentences, and write the example sentences in the first row on the board.

Singular count nouns	Plural count nouns	Non-count noune
l found a lucky charm.	I have lucky charma	I haught shamped
The locky charm was in a box	The lucky charms ore in a box	The shampoo is in the closef.

- Have students look at the third row of the chart in their book. Then ask Would you use the indefinite article, the definite article, or so article for the second mention of a noun? (the definite article) Ask a student to read the explanations and example sentences aloud, and write the example sentences in the second row on the board.
- Pointing to the chart on the board, review that singular count nouns use a for the first mention and the for the second mention. Plural count nouns use no article for the first mention and the for the second mention. Non-count nouns use no article for the first mention and the for the second mention.

Challenge: Bring English-language magazines to class (or print out appropriate materials from the Internet) and have pairs choose one article to focus on. Tell students to find examples of the article usage outlined in the chart. Have them highlight the examples and then share them with the class.

Read the paragraph ...

- Tell students to read the paragraph through once before making the corrections. Then have students compare answers with a partner.
- Bring the class together, and have students explain the reasons for the corrections. (Homes: no article, general statement, plural count noun; a small house: article a, first mention, singular count noun; The house: article the, second mention, singular count noun; a large kitchen, a living room: article a, first mention, singular count nouns; the living room: article the, second mention, singular count noun; The helrooms: article the, second mention, plural count noun; belp: no article, general statement, non-count noun; the house: article the, second mention, singular count noun; the house: article the, second mention, singular count noun; the house: article the, second mention, singular count noun; furniture: no article, general statement, non-count noun; furniture: no article, general statement, non-count noun;

Definite article: additional uses

- Have pairs read through the chart of additional uses of the definite article and the example sentences. Circulate and answer questions as needed.
- Then bring the class together. Elicit examples as follows:
 - Give some other examples of a noun that represents a unique thing. (Possible answers: the equator; the universe; the sky; the president)
 - Give some other examples of a superlative adjective that makes a noun unique. (Possible answers: the furniest joke; the oldest person; the most advanced computer)
 - Give some other examples of a context that makes a noun specific. (Possible answers: the ideas in this essay) the food on this table)

Note: The chart continues on page G8.

Article usage: overview

Note where indefinite or definite articles are used or omlited.

	Indefinite article	Definite article	No article
General statement	Use with singular count nouns: A cot may symbolize good or bad fortune	Use with singular count nouns: The cat may symbolize good or bod fortune. The telephone was invented by Bell. The guitar is a string instrument. Use with non-count nouns. Freud colled attention to the importance of dreams.	With plural count nouns Cats may symbolize good or bad fortune With non-count nouns: Misfortune may strike or any time
First mention	Use with singular count nouns: I found a lucky charm.		With plural count nouns: Thave (some) lucky channs. With non-count nouns Tbought (some) shampon.
Second mention		Use with singular count nouris The locky charm was in a bax. Use with plural count nouns: The locky charms were in a bax. Use with non-count nouns: The shampoo is in the closer.	

Read the paragraph. Then correct eleven errors in article usage. Make any necessary changes.

The homes are expensive these days, but Peter got lucky and bought small house last week. A house has two bedrooms and one bathroom. It also has large kitchen and the living mom. Peter will use a living room as his home office. Bedrooms are in bad condition, and Peter will need a help painting them. Then he wants to have the party so his friends can admire house. Later Peter will buy furniture-when he saves some money!

Definit article: additional uses

	Definite article
When a noun represents a unique thing	Use with singular count nouns: The sun rises in the east.
With a comparative or superiative adjective to make a noun unique (or with right, wrong, first, only; same)	Use with singular count nouns: Telling the truth is the best course of action. It's always the right thing to do. The robin is the first sign of spring. Use with plural count nouns: People in different places often have the same superstitions. Use with non-count nouns: That's the only information I was able to find on the internet.
When context makes a noun specific	Use with singular count nouns: The hospital in this town has an excellent entergency room. Use with plural count nouns: The buildings in this town are no higher than ten stories. Use with non-count nouns: The ale in this city is polluted.

languagedownload.ir

	Definite article
When an adjective clause makes a noun specific	Use with singular count nouris: The mirror that you broke will bring you bod luck.
	Use with plural count nours: The mirrors that you broke will bring you bad luck. Use with non-count nours: The progress that she made was due not to good lock but to hard work.
When an adjective represents a certain group of people	Use with a noun derived from an adjective, such as the blind / the deaf / the dead / the living / the young / the old / the poor / the tich / the unemployed / the privileged / the underprivileged. The unemployed must often learn new job skills.

Complete the paragraphs with words from the box. Use a definite article when appropriate.

tourists	gasoline	view	world
wealthy	sky	ballooning	first men

On March 20, 1999, Bertrand Piccard of Switzerland and Brian Jones of Britain were the first mon (1) to travel around the world in a balloon. The numerous balloonists who had been attempting this (2) journey for decades beforehand ran into various problems with weather and equipment.

ì

In the past sever	al years,	ballooning	has become a popular a	dventure spo	nrt. Due to the
high cost of balloor	us and	gesoline	, however, it is a sport rese	erved for	the wealthy
Tourista	can get	a taste of ballo	oning during their travels.	The view?	of a city or
landscape from	the sky	is alw	ays breathtaking	m	1 min - 00 f 1 0 min -

Unit 6

The conditional: overview

Туре	Use.	If clause (states the condition)	Result clause (states the result)	Examples
conditional sci To will fut	To express a general or scientific fact	simple present Note: In this type of conditional, <u>if</u> can be replaced by <u>when</u> or whenever.	simple present	If it rains, the gardens close early. Water freezes if the temperature fulls below zero degrees Celsius.
	To talk about what will happen in the future under certain conditions	simple present Note: Don't use a future form in the lf clause.	will / be going to + base form of the verb Note: Use <u>can may</u> , might, <u>should</u> if the result is not certain.	If you plan your trip corefully, things will go smoothly. If we arrive late, they're going to start without os. If we hurry, we may be able to catch the train.
Present unreal conditional	To talk about present unreal or untrue conditions	simple past or <u>were</u> Note: Don't use <u>would</u> in the <u>if</u> clause	would + base form of the verb Note: Use <u>could</u> or might if the result is not certain.	If I had the time, Iwoold explain the problem to you. If hewere here, hemight make a lot of changes.

LESSON PLAN

languagedownload.ir

- Continue eliciting examples from the class, as follows:
 - Gipe some other examples in which an adjective clause makes a noun specific. (Possible answers: the report that's on the copier: the woman who came to the door)
- Have students suggest example sentences for the adjectives in the chart that represent a certain group of people. Remind them to use the definite article. (Possible answer: The unemployed in this city are eligible for food stamps.)

Complete the paragraphs ...

- After students complete the exercise individually, have them compare answers with a partner.
- Then bring the class together and go over the uses of the definite article. (1. the first men: adjective makes a noun unique; 2. the world: unique thing; 5, the wealthy: adjective represents a ortain group of people; 7. The view: context makes the noun specific; 8, the sky: unique thing)

Unit G

The conditional: overview

- Have students scan the first column to noise the different types of conditionals. Note that the chart continues on page G9 with the past unreal conditional and the mixed conditional.
- Focus on the factual conditional. Tell students to read the explanation about factual conditions that express a general or scientific fact. Elicit additional examples. (Possible answers: Classes are canceled if it snows heavily. If a pot is made of aluminum, a magnet doesn't stick to its surface.) Check that students use the simple present in both the if clause and the result clause. Then have students restate these sentences, replacing if with ulien or ulemmer. (... when OR whenever it mows heavily. When OR Whenever a pot is made)

- Have a volunteer read the explanation for the second use of the factual conditional. On the board, write *H* you will help me study, *I* will pass the annual Ask in this sentence correct? (no) Have students correct the mistake. (If you help me study) Point out that you cannot use a future form in the <u>H</u> clause.
- Next write on the board: If I know the answer, I would help you

If I had known the answer, I would have belowd you. Ask:

Are these sentences examples of the factual or the minual conditional? (unreal)

Which sentence contains the present surrol conditional? (the first one)

Keep the sentences on the board for use with discussion of the past usual conditional on page TG9.

 Tell students to read the explanation and example sentences for the present unreal conditional. Refer students to the first example sentence and ask: Do Llare the time to explain the problem to you? (no) Under what condition would I explain the problem to you? (if I had the time)

Note: The chark continues on page G9.

languagedownload.ir

- Continue referring to the two sentences on the board. Ask Which sentence contains the past unreal conditional? (the second one)
- Tell students to read the explanation and example sentences for the past unreal conditional.
 - Refer students to the first example sentence and ask: Did they know about the storm? (no) Under what condition would they have taken a different flight? (if they had known about the storm)
- Finally, have students read the explanations for the missed conditional. Ask students to create statements using the mixed conditional in relation to the present or to the past. (Possible answers: If I had understood the directions, I wouldn't get lost. If I knew how to repair my car, I wouldn't have called the service station.)
- Focus on the Special cases. Ask a student to read the first explanation. On the board, write *II Notolie calls*, *tell har the good news*. Have volunteers restate the <u>II</u> clause three different ways. (If Natalie should call; If Natalie happens to call; If Natalie should happen to call)
- Ask a volunteer to read the second explanation and example sentences. Ask Which sentence expresses regret and which one expresses relief? (The first expresses regret and the second expresses relief.) Efficit additional sentences following the models. (Possible actswers: If it weren't for rain, we would be able to take a walk. If it hadn't been for my lucky charm, I wouldn't have won the contest.)
- Read the third explanation and example sentences to the class. Make sure students understand that inferences are deductions. Discuss the context of each situation. (Possible answers: Julie probably went to the party, so she saw what happened. Since you don't know the answer, I can tell you didn't do the homework. The results didn't come out yesterday, so they'll come out today. Since you haven't finished packing, you're going to miss your flight.)

Option: Write the following if clauses on the board. To review the factual, present unreal, and past unreal conditional, have students write a result clause for each clause. Then have them identify the type of conditional.

- I. If Phil leaves of 11:00
- 2. If I were you
- 3. If you put sugar in water, ...
- 4 If they had sailed as

(Possible answers: 1, he will come to class on time factual; 2. I wouldn't buy that coat—present unreal; 3. the sugar midta—factual; 4, we would have picked them up—past unreal)

Underline the correct word

- Have students scan the if clauses and think about the possible verb forms that could be used in the result clauses. Then have students complete the exercise individually. Refer them to the chart if they have difficulty.
- Have students compare answers with a partner. Bring the class together and have students identify each type of conditional sentence. (1. factual: 2. factual scientific fact; 3. factual—the condition is less likely; 4. past unreal—to express relief; 5. past unreal; 6. conditional expressing inference; 7. present unreal; 8. mixed)

Challenge: For more practice, have pairs make up different result clauses for the if clauses in the exercise, and different if clauses for the result clauses. Have students share their sentences with the class. i S

0 0

A.

Present unreal conditional	To talk about present unreal or untrue conditions	simple past or were Note: Don't use <u>would</u> in the if clause.	would + base form of the verta Note: Use <u>could</u> or might if the result is not certain.	If I had the time. I would explain the problem rayou. If he were time, he might make a lot of changes.
Туре	Use	(f clause (states the condition)	Result clause (states the result)	Examples
Past unreal conditional	To talk about past unreal or untrue conditions	past perfect Note: Don't use <u>would</u> have in the if clause.	would have + past participle Note: Use could have or might have if the result is not certain.	If they had known about the storm, they would have taken a different light. If you had told in about the delay, we could have made other arrangements
Mixed conditional	To talk about past unreal or untrue conditions in relation to the present	past perfect Note: Don't use would in the <u>if</u> clause	the verb Note: Use could or might if the result is not certain.	If I had prepared for the interview, i wouldn't be so rervous. If our had left conten, we might be on hime now.
	To talk about present unreal or untrue conditions in relation to the past	simple past or were Note: Don't use would base in the if clause.	would have + past participle Note: Use <u>could have</u> or <u>might have</u> if the result is not certain.	If the were honest, the would have told in the truth. If I spake Russian, I might have understood the guide.

Special cases

1. Use should, happen to or should happen to in the if clause in factual conditionais when the condition is less likely.
I should 1

If you happen to

are Peter, tell him to call me.

L should happen to J

(= Without the traffic, we would be at the arport by now.)

If it hadn't been for your help this morning, we wouldn't have been able to meet the deadline.

(= Without your belo this morning, we wouldn't have been able to meet the deadline.)

3. To express interences in conditional sentences, different combinations of tenses can be used.

If June went to the party last right, she definitely new what happened.

If you don't know the answer to this question, you didn't do your homework.

If the results didn't come out restorday, they'll definitely come out today.

If you still haven't finished packing by now, you're not going to catch your tright.

A Underline the correct word or words to complete each sentence.

- 1. If Sam (does / will do) well this year, he will apply to medical school.
- 2. Water (boils / is going to boil) when the temperature reaches 100° Celsius.
- 3. If you (will / should) find my scarf, please hold it for me.
- If it (wouldn't have been / hadn't been) for her savings. Anna wouldn't have been able to attend university.
- If we (would have known / had known) that car insurance was so expensive, we would not have bought a car.
- 6. If you didn't get a reply today, you (would definitely hear / will definitely hear) from us tomorrow.
- 7. If I (had / would have) a garder, J would grow several types of flowers.
- 8. If I (would have practiced / had practiced) my speech a bit more, I might not be so worried now.

REMEMBER

A constituting continuation links two independent clauses in a sentance, it is preceded by a commut.
 A subordinating continuation introduces a dependent clause in a sentance.

Unit 7

- When a dependent clause starts a sentence, the clause is followed by a comma. A transition links dues between sentences or paramaphs, it is followed to:
- A transition links ideas between sentences or paragraphs. It is followed by a comma. A transition can be preceded by a semicolon.

Grammar for Writing: more conjunctions and transitions

Parpose	Coordinating conjunctions	Subordinating conjunctions	Transitions
To add information More is working as a photographes, and he has experience in graphic design In addition to working as a photographers Alors has experience in graphic design	and	lin addition to besider	m addition furthermicke moreciver besides
To clarify information Smaller cars dee more afficients in other words, shey use less fuel.			mat is in other words in fact
To illustrate or exemplify information Many Loropeon cities are found along waterways. For example, London, Pans, Vienna, and Buddpest all fie on major rivers.			for instance for example to illustrate
To shire contrast Meg does not vavaily perform well under pressure, but who gave a brilliant recital. Meg does not vavaily perform well under pressure. Despite this, she gave a brilliant recital.	bill	even though atthough though while whereas	however revertheless ponetheless us contract even so still deptie thit / that
To express cause or result. They have a result boby, an only rarely get a good might's sleep! Now that they have a new boby, they rarely get a good night's sleep!	sé for	because since due to the fact that now that so that	therefore convequently accordingly as a result
To express a catidition Pollution can be reduced provided that cat manufacturers mater-produce can with greater had efficiency: Car manufacturers should mass-produce can with greater had efficiency. Otherwise, pollution will no be reduced.	ar (#15#)	Lonly) if provided that as fong as success even if whether (or not)	cither write 1
To show similarity Water is necessary for life. Similarly, oxygen is required by all living things.			senilarly likewise

Grammar for Writing: more conjunctions ...

- Have students read the Remember note to review the uses and punctuation of coordinating conjunctions, subordinating conjunctions, and transitions. Have students scan the chart vertically to see examples of each conjunction or transition.
- Then tell pairs to read through the clurt horizontally and create example sentences with the conjunctions and transitions that are not already used in the examples in the chart or on pages 78 and 84. If students have difficulty, write one or more of the following example sentences on the board for reference.

Note: In the following example sentences, SC stands for subordinating conjunctions, T stands for transitions, and CC stands for coordinating conjunctions.

- To add information:
- SC <u>Besides</u> working from 9:00 to 5:00, the job requires a lot of travel.
 - The new cafeteria has a wonderful menu; in addition, it's right around the corner.
 - The project still requires a lot of research. Furthermore, we need more funding. Public School 67 desperately needs more
 - Public School 67 desperately needs more textbooks and school supplies. <u>Moreover</u>, we need volunteers to help run the lunch program.
 - I really don't want to go skiing this weekend: besides, it's supposed to rain on Saturday.

To clarify information:

- T I will be doing research on my paper all day today; that is, if the library is open.
 - The job fair is open to all students at this university. In fact, we hope all students will participate.

To illustrate or exemplify information:

- We're having serious problems with the car. Eur instance, when I try to start it, it makes a coughing noise.
 - This is a good neighborhood for young families. To illusirate, there are many parks, and the school system is excellent.

To show contrast:

- CC She had followed all the instructions, yet she couldn't get the camera to work.
- SC <u>Though</u> the location of the apartment is convenient, the rent is too high.
 - While King Food is closer to our home, the groceries are much more expensive than at Shop Cheap.
 - Whereas I had hoped to make more money at this job, I didn't expect to work every weekend.
 - My old MP3 player can hold only 50 songs; in contrast, my new one can hold 200!
 - left for the airport late. Even so, I was on time for my flight.
 - Train tickets have increased in price by 25 percent. Still, train travel is cheaper than flying.

To express cause or result:

- CC Spring must be approaching, for the days are getting longer.
- SC I'm giving you this calendar so that you don't keep forgetting everyone's birthday.
- T There has been a problem with theft at the office; <u>accordingly</u>, security cameras have been installed.
- Note that the use of the coordinating conjunction for often requires a shift in word order. They have a new huby, so they rarely get a good night's sirep! They rarely get a good night's sleep. for they have a new baby!

To express a condition:

- CC Be on time, or else Richard will be very angry.
- SC Whether or not the plane leaves on time, if will arrive late because of the weather.

To show similarity:

T Angela has a degree in fine arts; <u>likewise</u>, her sister hopes to become an artist.

On a separate sheet of paper, ...

- Have students scan the connecting words in the exercise and identify which are subordinating conjunctions and which are transitions. (1. while: SC, in contrast: T; 2. although: SC, despite that: T; 3. in addition to: SC, furthermore: T; 4. unless: SC, otherwise: T; 5. now that: SC, as a result: T;
- · To review, ank:
 - What punctuation is used with subordinating conjunctions? (When a subordinating conjunction introduces a dependent clause that starts a sentence, the clause is followed by a comma.) What punctuation is used with transitions? (A transition is followed by a comma. It can be preceded by a semicolon.)
- Have students rewrite the sentences individually. Then have them compare answers with a partner.

Answers for Exercise A

 a. While the ability to think logically is essential for making plans, the ability to think creatively is important for brainstorming new ideas. OR While the ability to think creatively is important for brainstorming new ideas, the ability to think logically is essential for making plans.
 b. The ability to think logically is essential for making plans; in contrast, the ability to think creatively is important for brainstorming new ideas. OR The ability to think creatively is important for brainstorming new ideas; in contrast, the ability to think logically is essential for making plans.

 a. Although Nicole has been under a lot of pressure lately, she still manages to stay calm and pleasant. OR Although Nicole still manages to stay calm and pleasant, she has been under a lot of pressure lately. b. Nicole has been under a lot of pressure lately; despite that, she still manages to stay calm and pleasant.

3. a. In addition to needing to know the products very well, satespeople need to have strong interpersonal skills. OR In addition to needing to have strong interpersonal skills, satespeople need to know the products very well.

b. Salespeople need to know the products very well; furthermore, they need to have strong interpersonal skills. OR Salespeople need to have strong interpersonal skills; furthermore, they need to know the products very well. 4. a. Unless we stay focused on the roots of the problems, we can't come up with effective solutions. OR We can't come up with effective solutions unless we stay focused on the roots of the problems; otherwise, we can't come up with effective solutions.

 a. Now that Charlie realizes that he is mechanically inclined, he wants to become a mechanical engineer.
 b. Charlie realized that he is mechanically inclined; as a result, he wants to become a mechanical engineer.

Unit 8

Indirect speech: review

Optional tense changes

- Read aloud the statement about backshifting, the first numbered explanation, and the example sentences. Have pairs take turns creating statements such as I know a great jake. Then bring the class together and have students tell what their partner just said: Hanna and that she knows a great joke.
- Ask a student to read the second numbered explanation and the example sentences. Again, have pairs take turns creating statements that are still true.

- such as I need a new jacket. Then bring the class together and have students tell what their partner just said: John said that he needs a new jacket.
- Finally, ask a volunteer to read the third numbered explanation and the example sentences. Elicit additional factual statements such as There are 24 hours in a day. After each statement, call on another student to rotell the fact: Wendy said that there are 24 hours in a day.
- . Then read the Be Carefull note to the class.

Changes in pronouns and possessives

- Have students read the explanation and then study the pairs of sentences, focusing on the pronouns.
- · Write the following chart and sentences on the board:

Direct speech	Indirect speech
 Nancy said. "I'm naver too bury to conviluin to you about how busy I am." 	
2	He said he hoped I understood and that he didn't want to repost the ussignment.

Have students change the first sentence from direct to indirect speech, and the second from indirect to direct speech. (1. Nancy said abg's never too busy to complain to me about how busy abg is. 2. He said, "I hope you understand. I don't want to repeat the assignment.")

Questions in indirect speech

- Tell students to keep their books closed. To check their knowledge, write on the board "Did you read Course's book? Write the beginning of the sentence on the board: The teacher osked me ... and ask a volunteer to write the question in indirect speech. (The teacher asked me if / whether / whether or not I had read Cousins's book.) Then write on the board "What day of the week is it?" Call on a volunteer to write the question in indirect speech, beginning with The teacher esked me ... (The teacher asked me what day of the week it is / was.) Leave both indirect questions on the board.
- Read the explanation in the Grammar box aloud. Point out how each indirect question on the board follows statement word order, not inverted word order.
- Have students study the example sentences in the book. Tell them to note the changes in verb forms and the statement word order. Point out the use of if or whether (or not) in the first sentence.
- Finally, call on a student to read aloud the information in the Remember note.

Imperatives in Indirect speech

 Have a volunteer read the explanation. Then have pairs take turns reading each example, first in direct speech and then in indirect speech. On a separate sheet of paper, combine each pair of sentences two ways, once with the connecting word(s) in a and once with the connecting words in b. Use a semicolon before a transition. Change the wording as necessary to retain the meaning. (See page TG11 for answers.)

- The ability to think logically is essential for making plans. The ability is think creatively is important for brainstorming new ideas. (a. while b. in contrast)
- Nicole has been under a lot of pressure lately. Nicole still manages to stay calm and pleasant. (a. although b. despite that)
- Salespeople need to know the products very well. Salespeople need to have strong interpersonal skills. (a. in addition to b. furthermore)
- We have to stay focused on the roots of the problems. We can't come up with effective solutions.
 (a. unless b. otherwise)
- Charlie realized that he is mechanically inclined. Charlie wants to become a mechanical engineer.
 (a, now that b, as a result)

Unit 8

Indirect speech: review

Optional tense changes

When a reporting verb is in the simple past tense, backshifting is optional whee

- the statement refers to something JUST said: Tom just called. He said that the director is leaving OR Tom just called. He said that the director was leaving.
- the direct space rates to something that's still true: Ann montioned that she needs to ranew her passport. OR Ada mentioned that she needed to ranew her passport.
- the direct speech refers to a scientific or general truth: He noted that the Earth is the fifth largest planet in the solar system. Off. He noted that the Earth was the fifth largest planet in the solar system.

Changes in pronouns and possessives

- - I told her, "You'll nave it on your dock by noon." ---
 - I told her (that) she would have it on her deck by noon.

Questions in indirect speech

Indirect questions are a kind of embedded question----a question that is included in another sentence. Indirect yes / no questions begin with (f, whether, or whether or not. Indirect information questions begin with a question word. All indirect questions follow statement (not inverted) word order and do not usually use do, does, or did.

Hill mixed, "Old you see the movie?" \rightarrow He asked If I had seen the movie. Of He asked

whether (or not) I had seen the movie.

She asked, "When are you planning to go?" -- She asked when I was planning to go.

Imperatives in indirect speech

When imperatives are used to report commands, requests, instructions, and invitations, the imperative form changes to the infinitive. The negative infinitive is used for negative commands, requests, and instructions.

Direct speech

"Could you please go to the state?"

The thief said, "Add two eggs and stir the mixture," "Presso have dimer with us," he said

She told the child, "Bon't cross the street "

REMEMBER

BE CAREFUL! Remember that when the

tense in indirect speech does not change.

reporting verb is in the present tense, the verb

They say an exceptionally cold winter is expected

this year. NOT They say an exceptionally cost

Indirect questions and with a period, not a question mark. The verbs in indirect questions follow the same changes as the verbs in indirect statements.

Indirect speech

Shit asked me to go to the store. The chef said to add two eggs and stor the misture. He invited me to bave dinger with them. She told the ched not to cross the street.

winter week ...

A	On a separate sheet of paper, write the sentences in indirect speech. If a sentence can be written both with and without backshifting, write it both ways.	ÿ
	 Zachary mentioned, "I need a new suit, but I really want a new jacket." Zachary mentioned (that) he needs / new a new mat, but (that) he maky wants / wanted a new jacket. Note: it students use that, they should delute the comma before but. Kate just called. She asked, "Did you enjoy your vacation?" Nate just called. She asked, "Did you enjoy your vacation?" In mix lecture, Dr. Taylor stated, "The Earth rotates around the sun." 	not
	 In his locture. Dr. Taylor stated (that) the Earth rotates / rotated around the sun. Georgia Bays, "Two never seen such exciting paintings before." Georgia says (that) she's never geen such exciting paintous before." The protessor explained. I want you to finish your essays for the next class." The protessor explained. I want you to finish our essays for the next class." 	1
в	On a separate sheet of paper, write these conversations in indirect speech, using correct pronouns and possessives.	
	1. MARIA: Your cartoon is really good. Your drawing of the penguin is a hoot.	3
	JACK: Yours is hillariours, toof it really cracked me up! Maria toid Jack (that) his cartoon was really good, and (that) his drawing of the penguin was a hoot. Jack and / answered (that) here was hillariours too, and (that) it really cracked him up. 2. RICHARD: My paper on the health benefits of humor has just been published in a medical journal. ME: I'm happy for you! I'd appreciate it if you could give me a copy. Richard told me (that) his paper on the health benefits of numor has just been published in a medical journal.	1
	 KIM: I bought a new MP3 player last week. BEN: I know. I saw it on your desk. It looks much better than your old one. Kim lold Ben (lhat) she had bought a new MP3 player last week / the week before. Ben said / antwered (lhat) he knew. He said (that) he had seen it on her deak and that it is boled much better than her old one.)
C	Note: If students use that in items 1-0, they should delete common before and. On a separate sheet of paper, rewrite each of the following in indirect speech.	3
	 The teacher asked his students, "Can you tell me what the joke is about?" The teacher asked his students if / whither / whether or not they coold his him what the joke was about. Don asked his write, "Have you funished reading the book on humor." On asked his wite, "May be not sha had finished reading the book on humor." Lisa asked her boytnend, "Why did you have to tell an ethnic joke at my father's birthday party. 	2
	 last night?" Liss asked her boyhlend why he had to tell an emple joke at her father's builday pany last pight / the night before. Barry sometimes worders. "How would react if someone made me the built of a pike?" Barry sometimes worders, how he would react if someone made him the built of a pike? Vivian wondered. "When is the best time to tell a joke?" 	3
D	On a separate sheet of paper, write the conversation in indirect speech. Begin like this: Harry asked me (See page TG12 for answers.)	1
	HARRY: Can I borrow your car on Saturday?	
	ME: Yes, you can. But you'll have to return it to me by 7:00 m. HARRY: Do you really need your car by 7:00? Could I bring it back by 9:00 m instead? ME: I'm sorry, but I promised to take my nephew to the movies.	Ĩ
	HARRY: Oh, I understand. TII return it to you by 7:00.	
E	On a separate sheet of paper, write each sentence in indirect speech. (See page TG12 for answers.)	
	1. The patient asked the nurse, "Could you please bring me a fanny movie?"	-);
	2. Dr. Baker advised, "Don't let emotional tension make you sick."	
	3. She told me, "Be a good sport and laugh about it."	-2
	4. "Don't laugh at that joke," Fred instructed his son. "D's disgusting," he said.	
	5. "Laugh first, cry later," an old saying advises us.	
	6. Lucas told us, "Never touch the green button on the printer."	
	7. "Take the penguin to the zoo tomorrow," Mr. Franklin's neighbor told him.	
	 Nick said, "Please don't ask how the meeting went." 	
		1

On a separate sheet of paper, ...

- After students do the exercise individually, have them compare answers with a partner.
- Then bring the class together and discuss which sentences can be written without backshifting, and why. (1. The direct speech refers to something that is still true. 2. The statement refers to something just said. 3. The direct speech refers to a scientific truth. The reporting verb is in the present tense.)
- · Point out that answers written without that generally use a comma before but and and: Zachary mentioned he needs a new suit, but he really wants a new jacket. Answers written with that should not have a commabefore but or and: Zachary mentioned that he needs a new suit but that he really wants a new jacket.

On a separate sheet of paper,...

- Have volunteers read the conversations. Ask What changes will you need to make when you write these conversations in indirect speech? (There will be changes in verb forms, pronouns, and possessives.)
- Have students rewrite the conversations individually. Then have students company answers with a pariner.
- · Bring the class together and go over any questions.

Challenge: Have pairs write their own short conversations. Then combine pairs into groups of four and have each pair read their conversation. Have the pair that is listening restate what the other pair said to each other.

Option: Have students write five questions in direct speech on a piece of paper. Then have students exchange papers with a partner and rewrite the questions in indirect speech. (Possible answer: Ingrid asked, "Where did you put the computer paper?" Ingrid asked where I had put the computer paper.)

On a separate sheet of paper, ...

- Have students scan the questions in quotes. Ask: Which questions are yes / no questions? (1 and 2) Which questions are information questions? (3, 4, and 5)
- · After students rewrite the questions in Indirect speech, bring the class together and go over the antiwers.

On a separate sheet of paper....

- · Ask two volunteers to read the conversation. Ask What changes will you need to make when you write this conversation in indirect speech? (There will be changes in verb forms, pronouns, and possessives.)
- · Working in pairs, have students rewrite every other line in the conversation. Then have them work with new partners and rewrite the remaining lines.
- Bring the class together and go over any questions.

Challenge: Have students change me in the conversation to Carol. In addition, tell students to play the role of Harry and to rewrite the conversation from his perspective. (I asked Carol if I could borrow her car on Saturday. She said that I could but that I would have to return it to her by 7:00 nm. I asked if she really needed her car by 7:00 and if I could bring it back by 9:00 PM. instead. She said that she was sorry but that she had promised to take her nephew to the movies. I said that I understood and would return it to her by 7:00.)

Answers for Exercise D

Harry atked me I/ / whether / whether or not be could borrow my car on Saturday.

I said / answored (that) he could, but (that) he'd have to

He asked me if / whether / whether or not I maily needed my car by 7:00 and if / whether / whether or not he could bring it back by 9:00 PM instead.

I said / enswered (that) I was sony, but (that) I had

promised to take my nephew to the movies. Harry said / answared that he understood, and (that) he would return it to me by 7:00.

Note: If students use that, they should delete the comma before but and and.

On a separate sheet of paper, ...

- Remind students to make any necessary changes in pronouns when they rewrite the sentences in indirect speech.
- After students complete the exercise individually. have them compare answers with a partner. Then bring the class together and go over any questions.

Answers for Exercise E

 The patient asked the nurse if / whether / whether or not he / she could bring him / her a funny movie.

2. Dr. Baker advised (mo) not to let emotional tension make me sick

3. She told me to be a good sport and (to) laugh about it. 4. Fred instructed his son not to laugh at that joke. He said (that) it was disgusting.

5. An old saying advises us to laugh first and to cry later. 6. Lucas told us never to touch the green button on the printer.

7. Mr. Franklin's neighbor told him to take the penouin to the zoo tomorrow / the next day.

Nick said not to ank how the meeting went 7 had gone.

Grammar for Writing: when to use ...

- Read the introduction in the Grammar box. Then divide the class into five groups. Assign each group one of the first five situations. Have groups read the situations in which the passive voice is preferred and the example(s).
- Invite groups to present thrir situation and the example(s) to the rest of the class.
- Finally, read the last situation and example to the class. Write two more example sentences on the board.
 - Harriet King, who has also published four books on nutrition wrote the article "Eating Less"
 - The dealership, which has been getting numerous complaints about faulty seatbelts, recalled the new SUV model.

Ask students to change the sentences to the passive voice to avoid clumsy sentence constructions. (1. The article "Eating Less" was written by Harriet King, who has also published four books on nutrition. 2. The new SUV model was recalled by the dealership, which has been getting numerous complaints about faulty seatbelts.)

Option: Have students look for examples of the passive voice in English-language magazines and newspapers or in Internet articles. Tell students to copy down or bring to class three examples and to note the situation in which the passive voice is used. (Possible answer: The museum tour has been canceled and rescheduled for next week. Situation 3)

On a separate sheet of paper, ...

- Have students underline the agent in each sentence.
 (1. Construction workers; 2. People; 3. The company, They; 4. engineers, workers, engineers, engineers, factory; 5. We: 6. The reporter) Remind students that the agent is often unknown or unimportant. In these cases, it is not necessary to include the agent in the sentence in the passive voice.
- After students complete the exercise, bring the class together and call on volunteers for answers. Ask in which sentence is an agent necessary? Why? (Sentence 6 is the only sentence in which the agent is necessary. It is necessary because the agent has a long modifier: whose investigation uncovered many slocking facts and a puttern of corrupt belamior.)
- Ask pairs to skim the situations again and match each sentence in the exercise to the appropriate situation. (sentence 1: situation 1; sentence 2: situation 5; sentence 3: situation 4; sentence 4: situation 2; sentence 5: situation 3; sentence 6: situation 6) Go over the answers as a class and review as necessary.

Grammar for Writing: when to use the passive voice

Sentences in the passive voice can have the same meaning as those in the active voice. However, the word order in passive sentences gives a different emphasis to the information. Passive sentences focus the reader's (or listemer's) attention on the result of the action rather than on the performer of the action (the agent). Writers prefer the passive voice in the following situations:

- To emphasize the result of an action, or if the agent is unimportant or unknown. This use is common in academic writing, scientific articles, and news reports.
 - A number of sophishcated treatments to livert disease have been developed in the list decade. (The writer emphasizes for treatments rather than the people who developed them.)
 - Hundreds of people were made homeless by yesterday's floods. (The writer emphasizes the result of the floods rather than the floods formatives to memorize the
- The Parthenon was built in the fifth century BC. (The builder is unknown or unimportant)
- 2. To describe a process. This use is found in technical and scientific writing.

There are four basic steps in the production of julce. First the manges are unloaded from this trucks and placed on a conveyer belt. Then they are washed and sorted. Next they are put into machines that remove the julce and put it into cartoos. Finally the julce is distributed all over the world.

- To use an impersonal or indirect tons, which suggests formality, impartiality, or objectivity. This use is favored in official documents, formal announcements, and signs, or to avoid placing blame.
 - Their wedding will be celebrated in June.
 - Waiking on the grass is prohibitad.

A mistake has been made in your account. It will be corrected on next month's statement. (The writer avoids mentioning who made the mistake and emphasizes the fact that it will be corrected, rather than who will do the correcting.)

 To keep the reader's attention focused on a previously mentioned nous, because it is the central topic of the paragraph.

They cought the third later that evening, his was placed in jail and was allowed to call a lawyer. (The topic of the paragraph is the third. By using the passive voice in the second sentence, the writer keeps the reader's attention focused on the third.)

5. To avoid using a general subject, which is considered weak. General subjects include the impersonal yes, we, and they; people; and; someone / somebody; anyone / anybody. This use is common in formal documents, in official signs, and in newspaper editorials and other texts that express an opinion. People must show their tos before boarding. PREFERRED: IDs must be shown before boarding.

We have cut prices on all merchandine. PREFERRED. Prices on all merchandise have been cut.

Someone should inform voters of their rights. PREFERRED Voters should be informed of their rights.

6. To avoid champy sentence constructions. This is a common solution when the egent isss a long or complex modifier. The Tigers, whose new stralegy of offerine and defense seemed to be working, defeated the Lions. PREFERRED: The Lions were defeated by the Tigers, whose new strategy of offerine and defense seemed to be working.

A On a separate sheet of paper, write each sentence in the passive voice.

- 1. Construction workers built the museum in less than six months.
- 2. People must present their passports at the border.
- 3. The company hired Ben Jones to replace the executive director. They gave Jones the corner office and offered him a very generous salary.
- First engineers perfect the design for the new product. Then workers build a prototype. Next
 engineers test the prototype. After engineers approve the design, the factory begins production.
- 5. We have credited the sum of eighty-five dollars to your VISTA account.
- The reporter, whose investigation uncovered many abocking facts and a pattern of corrupt behavior, exposed the official for taking bribes.

1. The moveum was built in less than six months. 2. Passports must be presented at the border. 3. Ben Jones was hired to replace the executive director. Jones was given the corner office and offered a very generous salary. 4. First the design for a new product is perfected. Then a prototype is built. Next the prototype is trated. After the design is approved, production is begun. 5. The sum of eighty-five dollars has been credited to your VISTA account: 6. The official was exposed for taking bribes by the reporter, whose investigation uncovered many shocking facts and a pattern of cerupt behavior.

			REMEMBER	
Phrasal verb	s: expr	nsion	Sofere elfine obranal verbs are always	
The passive form of phrasal vorbs Transitive phrasal verbs are always inseparable in the passive volce, even v they are separable or always separated in the active volce. The TV couldn't be turned on this monitoring. If couldn't turn the TV on this monitor The empty lot has been turned into a beautiful garden. (They turned the em			inceparable. They can't be used in the pusalve voice since they don't have	
			even when direct objects.	
Some phrasal He went to What time of Thieves bro	verbs ha bed witho loes your ke in uno	sitive meanings we both a transitive and an intransitive meaning of taking off for clothes. (transitive meaning, rem pane take off? (intransitive meaning; leave) stole her jeweiry. (transitive meaning, enter by for	ave)	
The second se	and the second second	employees by showing them the procedures, (intra- ansitive and intransitive phrasal verbs, see the	The second s	
Three-word y A three-word The verb and I As a result Does societ Temper tast	phrasal of phrasal v the partic of his con y have an brunn are	rerbs erb consists of a verb, a particle, and a preposi le in three-word phrasal verbs are inseparable.	ition that together have a specific meaning, mosts of his own party, who opedeed him vigorously, maged? they grow out of this behavior.	
	Conversion and the	tree-word phrasal verbs, see the Appendices, p	STATE SCOTTANT AND	
1. We	have to		as to be called off.	
 We I He I The She She One I pa Som The 	have to talked the preside of the a id the b speake Pamph	call the meeting off. The meeting has be client into a better deal. The clien int covered the mistake up. The mist d the children off in front of the school applicants filled the form out incorrectly alance off last month. The balance new the document away by mistake. I handed pamphlets out at the end of the also were handed out by the speaker at the end	as to be called off. In twes talked into a better deal. In twes talked into a better deal. In the children were dropped off in front of the school. The form was filled out incorrectly by one of the ap was paid off last month. The document was thrown away by mistake. In presentation. In the presentation.	plice
 We He i The The She She One I pa Som The 	have to talked the preside of the a id the b speake Pamphi the phra	call the meeting off. The meeting has be client into a better deal. The clien int covered the mistake up. The mist d the children off in front of the school applicants filled the form out incorrectly alance off last month. The balance new the document away by mistake. I handed pamphlets out at the end of the als were handed out by the speaker at the en- sal verb in each sentence. Then decide if it	as to be called off. Int was talked into a better deal. Interstate was covered up by the president. The children were dropped off in front of the school. The form was filled out incorrectly by one of the ap was paid off last month. The document was thrown away by mistake. The presentation.	plica
1. We 1 2. He 1 3. The 4. She 5. One 6. 1 pa 7. Som 8. The Underline	have to talked the preside of the a id the b secone the speaker Pamphi the phra- anomine	call the meeting off. The meeting has be client into a better deal. The client int covered the mistake up. The mit d the children off in front of the school applicants filled the form out incorrectly alance off last month. The balance new the document away by mistake. I handed pamphlets out at the end of the als were handed out by the speaker at the end sal verb in each sentence. Then decide if it	as to be called off. In twes talked into a better deal. In twes talked into a better deal. In the children were dropped off in front of the school. In the children were dropped off in front of the school. In the children was filled out incorrectly by one of the ap was paid off last month. The document was thrown away by mistake. In presentation. In the presentation. It has a transitive or an intransitive meaning.	plice
1. We 2. He 3. The 4. She 5. One 6. I pa 7. Som 8. The Underline 1. ≧	have to talked the preside of the a id the b speake Pamphi the phra anarona	call the meeting off. The meeting have client into a better deal. The client into a better deal. The client int covered the mistake up. The mist d the children off in front of the school opplicants filled the form out incorrectly alance off last month. The balance new the document away by mistake. The balance is were handed out by the speaker at the client were handed out by the speaker at the client were handed out by the speaker at the client in each sentence. Then decide if it the photographer blevy up the photo 2	as to be called off. In was talked into a better deal. In two covered up by the president. The children were dropped off in front of the school. The form was filled out incorrectly by one of the ap was paid off last month. The document was thrown away by mistake. In presentation. It has a transitive or an intransitive meaning. 20 percent so we could use it for the poster.	plica
1. We 2. He 3. The 4. She 5. One 6. I pa 7. Som 8. The 1. ≧ 2. □	have to talked it preside of the of the b speake Pampbl the phra anarotic fill	call the meeting off. The meeting have client into a better deal. The client into a better deal. The client int covered the mistake up. The mist d the children off in front of the school upplicants filled the form out incorrectly alance off last month. The balance new the document away by mistake. Then decide for the school out by the speaker at the d sal verb in each sentence. Then decide if it The plane blow up shortly before it was	as to be called off. In twee talked into a better deal. In twee talked into a better deal. In the children were dropped off in front of the school. If the form was filled out incorrectly by one of the ap was paid off last month. The document was thrown away by mistake. If the presentation. It has a transitive or an intransitive meaning. If the presentation. It has a transitive or an intransitive meaning. If the present so we could use it for the poster. Is supposed to land.	plice
1. We 2. He 3. The 4. She 5. One 6. I pa 7. Som 8. The Underline 1. ₹ 2. □ 3. □	have to talked the preside of the is of the is id the b speaker Pamphil the phra answering of of fill	call the meeting off. The meeting have client into a better deal. The client into a better deal. The client int covered the mistake up. The mit d the children off in front of the school opplicants filled the form out incorrectly alance off last month. The balance new the document away by mistake. Then decide at the end of the als were handed out by the speaker at the end of the sal verb in each sentence. Then decide if it The plane blog up shortly before it wa The workers won't give up until they'r	as to be called off. In was talked into a better deal. In twe talked into a better deal. In the children were dropped off in front of the school. The children were dropped off in front of the school. The lorm was filled out incorrectly by one of the ap was paid off last month. The document was thrown away by mistake. In presentation. It has a transitive or an intransitive meaning. S00 percent so we could use it for the poster. Is supposed to land. The paid fair wages.	plice
1. We 2. He 3. The 4. She 5. One 6. I pa 7. Som 8. The Underline 1. ₹ 2. □ 3. □ 4. Ø	have to talked it preside droppe of the i id the b speake Pampbl the phra anaentin fil if	call the meeting off. The meeting has be client into a better deal. The client int covered the mistake up. The mist of the children off in front of the school applicants filled the form out incorrectly alance off last month. The balance new the document away by mistake. I handed pamphlets out at the end of the ats were handed out by the speaker at the en- sal verb in each sentence. Then decide if it The photographer blew up the photo 2 The plane blew up shortly before it wa The workers won't give up until they'r She has tried to give up smoking sever	as to be called off. In twee talked into a better deal. In twee talked into a better deal. In the children were dropped off in front of the school. If the children were dropped off in front of the school. If the form was filled out incorrectly by one of the ap was paid off last month. The document was thrown away by mistake. If the presentation. If the presentation. If the a transitive or an intransitive meaning. If the school use it for the poster. Is supposed to land. The paid fair wages. The times, without success.	plice
1. We 2. He 3. The 4. She 5. One 6. I pa 7. Som 8. The Underline 1. ₹ 2. □ 3. □ 4. ₹ 5. □	have to talked t preside of the i of the i id the b speake Pamphi the phra anumum id id id id id id id id id id id id id	call the meeting off. The meeting have client into a better deal. The client into a better deal. The client int covered the mistake up. The mist d the children off in front of the school upplicants filled the form out incorrectly alance off last month. The balance new the document away by mistake. Then decide filled out by the speaker at the end of the also were handed out by the speaker at the end of the school of the photographer bleve up the photo 2. The plane bleve up shortly before it was The workers won't give up until they're She has tried to give up at 5:00 sw every mistake.	as to be called off. In was talked into a better deal. In twe talked into a better deal. In the children were dropped off in front of the school. The children was filled out incorrectly by one of the ap was paid off last month. The document was thrown away by mistake. In the document was thrown away by mistake. In presentation. In the presentation. I has a transitive or an intransitive meaning. S0 percent so we could use it for the poster. Is supposed to land. The paid fair wages. The times, without success orning to get to work on time.	plice
1. We 2. He 3. The 4. She 5. One 6. I pa 7. Som 8. The Underline 1. 2 2. □ 3. □ 4. 6 5. □ 6. 2 1. 2 1. 2 1. 2 1. 2 1. 3. 1 1. 2 1. 3. 1 1. 3 1. 5 1.	have to talked it preside droppe of the i id the b speake Pamphi the phra answerin of fill fill	call the meeting off. The meeting have client into a better deal. The client into a better deal. The client int covered the mistake up. The mist d the children off in front of the school upplicants filled the form out incorrectly alance off last month. The balance new the document away by mistake. The balance is were handed out by the speaker at the end of the state were handed out by the speaker at the end of the sal verb in each sentence. Then decide if it the plane blow up shortly before it was the workers won't give up until they're she has tried to give up smoking sever Phil has to wake up at 5:00 sw every mistake the children played quietly in order not the children played quietly in the children played quietly in the	as to be called off. In was talked into a better deal. In twe talked into a better deal. In the children were dropped off in front of the school. If the children were dropped off in front of the school. If the lorm was filled out incorrectly by one of the ap was paid off last month. The document was thrown away by mistake. If the presentation, and of the presentation. It has a transitive or art intransitive meaning. S00 percent so we could use it for the poster. Is supposed to land. The paid fair wages. The times, without success orning to get to work on time. of to <u>wake up</u> their parents.	plica
1. We 2. He 3. The 4. She 5. One 6. I pa 7. Som 8. The Underline 1. ₹ 2. □ 3. □ 4. ₹ 5. □	have to talked t preside of the i of the i id the b speake Pamphi the phra anumum id id id id id id id id id id id id id	call the meeting off. The meeting have client into a better deal. The client into a better deal. The client int covered the mistake up. The mist d the children off in front of the school opplicants filled the form out incorrectly alance off last month. The balance new the document away by mistake. Then decide filled out by the speaker at the end of the also were handed out by the speaker at the end of the school of the photographer bleve up the photo 2. The plane bleve up shortly before it was The workers won't give up until they're She has tried to give up at 5:00 sw every mistake.	as to be called off. In was talked into a better deal. In twe talked into a better deal. In the children were dropped off in front of the school. The children was filled out incorrectly by one of the ap was paid off last month. The document was thrown away by mistake. In the document was thrown away by mistake. In the presentation. In the presentation. It has a transitive or an intransitive meaning. 200 percent so we could use it for the poster. Is supposed to land. In paid fair wages. In times, without success oming to get to work on time. It to <u>wake up</u> their parents. It is order to keep in shape.	plica

Phrasal verbs: expansion

The passive form of phrasal verbs

- Review that a transitive verb is a verb that needs a direct object to complete its meaning. Ask a student to read the explanation in the Grammar box. Have students read the Remember note and study the pairs of example sentences.
- Write the following phrasal verbs on the board: rivew away, band out, talk into, do over, cuter to count on Ask Which phrasal verbs are separable? (throw away, hand out) Which phrasal verbs are always separated? (talk into, do over) Which phrasal verbs are inseparable? (caler to, count on) If necessary, refer students to the lists of transitive phrasal verbs on pages A4–A5 in the Appendices.
- Have pairs use the phrasal verbs on the board in sentences in the passive voice. (Possible answers: The leftovers had to be thrown away because we forgot to put them in the fridge. Samples were handed out at the beginning of the presentation. I was talked into buying the product even though I didn't want it. The report had to be done over because the client was unhappy with it. The guests were catered to with great speed and care. I promised my employer that I could be counted on to complete the project on time.)
- Bring the class together and have pairs share sentences.

Transitive and Intransitive meanings

- Review that while a transitive verb needs a direct object to complete its meaning, an intransitive verb does not need a direct object.
- Have students read the explanation and the pairs of example sentences independently.
- On the board, write the phrasal verb turns in, and elicit sentences that show its transitive and intransitive meaning. (Possible answer: I <u>turned in</u> the application yesterday. Transitive meaning: submit. We're really tired, so we're going to <u>turn in</u> early. Intransitive meaning: go to bed.) If necessary, refer students to the lists of transitive and intransitive phrasal verbs on pages A4–A5 in the Appendices.

Challenge: For more practice, write the following phrasal verbs on the board: 1. give up. 2. work out, 3. make up. Have partners write pairs of sentences to illustrate the transitive and intransitive meaning. (Possible answers: 1. Tanya gave up eating chocolate as part of her diet. Transitive meaning: quit doing something. I give up! Intransitive meaning: quit. 2. I can't work out this problem. Transitive meaning: resolve a problem. Peter works out every day. Transitive meaning: exercise. 3. Even though they fight a lot, they make up quickly. Intransitive meaning: end an argument and reestablish a friendly relationship. I made up an excuse about being stuck in traffic. Transitive meaning: create a fictional story.) Have students share their sentences with the class.

Three-word phrasal verbs

- Ask a volunteer to read the explanation and have
- students study the example sentences. Have students
- name the direct object in each example.
- (1. members, 2. people, 3. this behavior, 4. my work)

Option: Have pairs look at the list of three-word phrasal verbs on page A6 in the Appendices and write two example sentences. Then have them share the sentences with the class. (Possible answers: Every evening, I sit down with the newspaper and try to catch up on the news. E-mail has made it easier to keep up with friends.)

On a separate sheet of paper ...

- Have students underline the phrasal verb in each sentence. (1. call off; 2. talked into; 3. covered up; 4. dropped off; 5. filled out; 6. paid off; 7. threw away; 8. handed out)
- Before students complete the exercise, remind them that transitive phrasal verbs are always inseparable in the passive voice.
- Go over the answers as a class. Point out that only sentence 5 requires an agent. Toll students that sentences 3 and 8 are correct with or without an agent. In these two cases, the agent provides additional and more precise information.

Option: Have students look at the phrasal verbs they underlined in the exercise. Ask Which phrasal verb is always separable? (2. talk someone into) Call on volunteers to restate all the sentences except 2 with the phrasal verbs not separated. (1. We have to call off the meeting. 3. The president covered up the mistake. 4. She dropped off the children in front of the school. 5. One of the applicants filled out the form incorrectly. 6. I paid off the balance last month. 7. Someone threw away the document by mistake. 8. The speaker handed out pamphlets at the end of the presentation.)

Underline the phrasal verb

- After students do the exercise, bring the class together and elicit the direct object for each phrasal verb with a transitive meaning. (1. the photo, 4. smoking, 6. their parents, 8. a plan.)
- . Go over any questions.

Page 20. Exercise C.

[C = Claire Whitney, British English; V = Vivian Bridge; 1 = James Duncan]

- C: Good marning. Welcome to "A World of Difference." I'm
- Claire Whitney. Most of us never know about the good deeds done by ordinary people, but their quiet actions can make a world of difference to many. Today we're privileged to have as our guests Vivian Bridge and James Duncan—two ordinary people who have done some extraordinary thiogs to help out those in need. Vivian, let's start with you. I understand you're involved in a very interesting program.
- V: That's right. The program I'm involved in is called Reach Out, and it focures on helping elderly people who are confined to nursing homes.
- C: And what kind of work do you do with this program?
- V: Well, twice a week I visit a numing home where I spend time with the people who live there. We talk, play cards anything to help make them feel connected. Sometimes I run errands for them—even little things mean a lot to people who can't get out. I also helped create a small library in the comer of the cafeteria where people can sit and read together.
- Ct Hinns and could you tell us a little bit about how you decided to get involved in this program?
- V: Sure. Ub, actually, i just followed the example set by my mother. When I was a child, she used to visit a children's hospital to bring toys and play with the kids. Sometimes she took me along, I can still remember her saying how good it made her feel to be able to help, and I guess the feeling just rubbed off on me.
- C: What a great role model!
- V: The really proud of her. She felt really sorry for children who couldn't go out and play like I could. You know, Fil always be thankful to my mother for having taught me how to be generous without expecting anything in return. I look up to her a lot.
- C: Your mother sounds like a really special person. James. what about you? Tell us something about the program you're currently involved in.
- J: Certainly, I've founded a program called All Kids Count that tutors kids who are having trouble in school, especially in math. We have a drop-in center at the public library where students from the ages of about nine to eleven can come in once a week and get help with their math homework.
- C: For fine?
- J: Uh-huh. All Kids Count is completely free and run entirely by unpaid volunteers—most of them retired schoolteachers. We provide some healthy snacks crackers, fruit, and fruit juice—and a comfortable spot where students can work. For me, the always found it really touching to see how many people are willing to volunteer for this program.
- C: And what made you decide to start the program?
- I: Well, the truth is Lactually had trouble with math myself when I was in school. I was lucky enough to get help from a retired schoolteacher who lived on my street. So I have a lot of compassion for any kid having trouble in school, and I just thought RI like to do something about it myself.
- C: What a story!

- Jr: Well, maybe it's because of my own memories of struggling in school, or maybe it's because the program has been so successful, but All Kids Count has turned out to be tremandously rewarding for me. I even tutor the kids myself!
- C: Is there one particular success story you can tell us about?
- Jr. Hmm... Oh, I know one. About a year ago, one of the kids who had come in for tutoring years before showed up. She had just graduated from college and said she wanted to volunteer in the program. Well, I was floored. Talk about "One good turn deserves another".
- C: Oh, that must have made you feet really good.
- J: Oh, it did.
- C1 Well, fm afraid our time's up. Thank you, James Duncanand thank you, Vivian Bridge—for being with us today and sharing your inspiring stories. If our listeners would like more information about these programs or other programs they might want to get involved in visit our website at www.aworldofdifference.com.

Page 25. Exercise A.

Conversation 1 [M = Spanish]

- M: You know Allan, that new guy at the office I was telling you about?
- F: 1 think so. What about him?
- Mr Well, I hate to complain, but ... he's always borrowing money from me.
- F: You mean he doesn't pay you back?
- M: No ... no. He always pays me back. But the truth is, I really don't like being put in the position of lending people money. I don't even like borrowing money myself.
- P: Ch, I see
- M: I'm wondering if maybe I should just tell him the truth mext time he tries to borrow money from me.
- F: Himmon, Tough call. Why don't you just tell him you're short of cash?
- M: I don't know ..., I really hate to tell lies.
- F: Yeah, but you also don't want to offend him, right?
- M: I suppose. Maybe I'll try that next time he asks.

Conversation 2 [F - Chinese (Mandarin)]

- F: I'm in an embarrassing situation.
- M: What isappened?
- F: Well, last week I borrowed this beautiful silk jacket from Mary.
- M: 507
- P: Hostit
- Mi Uh-ols, Not good.
- P: I know, I feel just terrible, I think I left it on the train.
- Mi Old you check the lost-and-lound?
- F: Of course. Twice. But no one's returned it.
- M: Yikes. So what are you going to do now?
- F: Well, I can't shift the blame to anytine else. It was my fault.
- M: Why don't you just get her a new one?
- F: I would but the thing is she bought it in one of those outof-the-way places she always goes to on vacation.
- M: So much for buying a new one, I guess.
- Fr I'm just going to have to tell her what happened. Since I can't replace the jacket, I'll just ask her what she'd like me to buy her instead.

Conversation 3

- M: Did you happen to listen to "A World of Difference" last hight on the radio?
- F: No. (missed it. Was it good?
- Mr. Interesting. They were talking about how community programs aren't getting enough volunteers to help out with the work they need to do.
- F: Really? That's too had.
- M: Well most people really don't have the time to get involved, you know?
- F: J guess. But I Imagine most of those programs can't survive without volunteers.
- Mr. Probably not.
- F1: Hmmm. It makes you think, though, doesn't it? Maybe I'll get involved in some volunteer work.
- M: Well, uh, Fm sum it would be really rewarding.
- F: You know, thill was telling me about a local program that raises money for schools. And sometimes they actually roll up their sleeves and do some of the work.
- Dremselves—painting classrooms and things like that. M: Oh, yeah?
- F: I think I'll give Bill a call and find out more about it. What do you think? Want to give it a go?
- M: Sure, Why not? Might actually be fun.

UNIT 3

Page 31. Exercise E.

Conversation 1

- M: So, how are things?
- F: Not bad, But I'm a little worried about my twelve-year-old. He's causing problems at school.
- Mo Tom? But he's never given you any problems before.
- Fz 1 know, We're hoping he's just going through a stage.
- M: Well, I wouldn't worry too much about it. I'm sure when he's a little older, it'll work out fine.

Conversation 2 [M = Japanese]

- M: I don't know how I'm going to get all this work done with the monthly report due on Friday.
- F: But you've got two more days to finish it.
- M: I know if I didn't have all this other work, I'd be fine. But I don't think I can do it all alone.
- F: So I'll give you some help, OK?
- Mi: Are you sure?
- P: It's no problem.

Conversation 3

- M: My sister has really gone over the edge now. She says she wants to take up parachute jumping. Can you believe that?
- Fr What? You've got to be ludding.
- Mr. Fm not. She's dead serious.
- Well, you've got to talk her out of it. It's really a dangerous sport.

Conversation 4

- F1: I haven't seen either of your kids in ages. How are they doing?
- F2: Funny you should ask. The older one just announced he wants to be an actor.
- F1: Really That's great!

- F2: What's so great about it? We were hoping he'd go to medical school like his father.
- P1: I know you don't want my opinion, but if that's what he really wants, i'd suggest you encourage him, i wish my kids innew what they wanted to do.

Page 34. Exercise B.

F: You're watching "30 Minutes." And I'm Kabe Fleming. And do we have a story for you tonight---a temble tragedy and an amazing heroic act.

The desite to save one's own life is an extremely powerful instinct in all of us. It takes tremendous courage to be able to act against such a powerful instinct, to risk one's own life to save the life of another person.

Twenty-five-year-old tour guide Seol Ik Soo was returning home with a group of South Korean tourists from a trip to Beijing. China: As the plane prepared to land at Kimbae Airport in South Korea. Seol was thinking about his wile. They'd been married one month earlier, and it was their first time apart. Suddenly the airplane started shaking and he heard a crashing sound. The lights went out and a bell of fire ran up and down the cabin. The plane crashed into a mountaintop, killing more than a hundred twenty of the passengers on board.

Somehow Sooi managed to crawl through a hole in the side of the plane and escape.

Seol feared an explosion, so his first thought was to run to save his own life. But he could hear the other passengers inside the plane calling for help. He went back and lifted a survivor onto his back, carrying him away from the plane to safety. Seol remembers carrying at least three or four injuried people from the plane—but in fact there may have been as many as ten. When asked about it later, he said, "I don't know where the energy came from. It leit like I wasn't carrying anything at all."

Seel tone his shart into bandages for the wounded and used his belt to blind up a man's badly bleeding leg. It wean't until he stopped and sat down to smoke a cigarette that he realized his own face was covered in blood. When asked how he managed to perform to heroically, Seof ropfied, "I couldn't have done it in my right mind."

Everyone who knows Seol describes him as an ordinary guy. His boss describes him this way: "I know Seol as cheerful and hardworking, but just a normal young man. Now I have a new view of him. He's a remarkable person. We're all very proud."

Where does this kind of courage come from? How does a normal person manage to act so fearlessly? Seo! says, 'My parents always brought me up to believe people and life are vory precious." It was this belief that enabled Seol, an ordinary person, to do something truly estraordinary and heroic.

Page 37. Exercise A.

1.

F: Felix Tan is putting in very long hours on a big project he's been assigned at work. Felix has been working nights and weekends to finish the project on time, but it doesn't look like he'll make it. He has been telling his boss that he needs help in order to meet the project deadline, but his boss ignores his requests.

2.

F: Robert Reston has been struggling with high blood pressure since he was a child. His doctors have tried everything they can to help him lower it, from diet to exercise and now drugs, but his blood pressure just doesn't come down.

3.

M: Eva Garcla's husband is turning 30 next week, and Eva would like to get him something special to mark the occasion. She's spent a lot of time and energy going from store to store in her search for the "perfect" gift, but she just can't find the right thing.

UNIT 4

Page 40. Exercise C.

F: Good morning. I'm Rosanna MacKenzie from the Executive Training Center, and I'd like to tell you about some exciting morning workshops we offer that will begin next week. These professional-development workshops will help you be a more successful manager. And they will provide you with useful skills that will add value to your life outside of work. Each one-hour workshop begins at 7:00 a.m. And since we know how busy you are, a continental breakfast will always be available. Now to the workshops.

On Monday, Join motivational psychologist Dr. Margaret Smith to learn how to stop putting off until tomorrow what you can do today. Dr. Smith is a lively and entertaining presenter, and you can expect lots of audience participation.

Are you the kind of person who finds it impossible to live with imperfections of any kind? If even small mistakes drive you crazy, then Tuesday's workshop may be just what you need. CEO Steven Cobb shows you when and how to lower your standards and accept less than the best. You can learn to work and live happily in an imperfect world!

Wednesday's workshop is for those of you who always try to do too much. If you're constantly accepting assignments from other people and then finding you're overwhelmed and unable to meet your deadlines, then this is for you. With the help of Dr. John Hill, you'll learn to live with your own limitations and avoid taking on more than you can handle.

On Thursday, psychologist Dr. Anne Hammond shows you how to keep your cool under trying circumstances. Learn how get your emotions under control and face everyday problems calmly and confidently. You'll be better equipped to cope with anything and everything after Dr. Hammond's class. We promise!

And on Friday, a special workshop for negative people who just can't seem to see the sunny side of things. A simple, five step program will show you how to focus on the positive and enjoy success in your work and happiness in your relationships.

Page 44, Exercise C.

- [I = interviewer; MC = Michael Chen, Chinese (Mandarin)]
- In the with Michael Chen, who is from Talwan. And we're discussing cultured differences in the way people.

express anger. Michael, is there any way to generalize about people in Talwan? I mean, are there strong cultural traditions about expressing anger? Eve actually heard that it's unacceptable to show anger there. Is that true?

- MC: Well, generally, i think it's very unusual for someone to express anger toward an authority figure ... say a parent, or a superior at work. That's just not considered appropriate. Speaking for myself. if I got mad at my boss, I certainly wouldn't lose my temper. As a matter of fact, I probably wouldn't lose my temper. As a matter of fact, I probably wouldn't even raise my voice. I might let off a little steam by talking with a colleague about what happened, but fit try not to let anything show—to my boss, I mean. Fit definitely keep it in.
- I: What about with friends and colleagues? Are people in Taiwan always so controlled about their anger?
- MC: Of course not. I wouldn't want to suggest that everyone is the same, but I think we are a little slower to anger than people in many other places. We tend to let things go for a while. You really have to be provoked before you show it. Let's say you're meeting a friend for lunch and he's late. You probably wouldn't say anything. But if it happened all the time, well, eventually, you wouldn't be able to hold it back. You'd have to say what's on your mind.

ŀ

- So, in other words, you're less likely to make an issue out of something.
- MG: Right.
- I: Things have to be very bad before you'll have it out with someone, right?
- MC: Right, But even then, you wouldn't really explode. I think that kind of thing is very rare among people who know each other. People are more subdued in expressing their anger: You'd raise your voice, sure—but not as much. You'd say what's on your mind—but really tell someone off? No, I can't imagine someone doing that.
- E What about when people don't know each other, like with complete strangers? For example, when someone cuts you off while you're driving?
- MC: Ah, road rage—that's one situation where you might not hold back When it comes to nasty drivers, it's no different in Taiwan than anywhere else in the world: Some people become enraged, and they show it, no holds barred!
- I: But what about you?
- MC: Me71 might get mad, but I wouldn't do anything about it.

Page 49. Exercise A.

Speaker 1 [M = Partuguese]

Mr There are so many sources of stress in my work that I don't even know where to begin. Forget about avoiding it. That would be impossible. But there is one technique I learned—in a workshop the company gave—that actually has helped a bit. When the stress really starts getting to me, I take a five-or ten-minute walk at lunchtime. That really helps me loosen up and get away from things for a moment. It makes a big difference, believe me.

Speaker 2

P1 Sometimes I feel totally burned out. I mean, I know what's causing it. I'm always taking on more than I can hendle. But I still haven't been able to figure out a solution. Last month I decided to start asking other people to give me a hand. It worked pretty well for the first two or three days, but little by little I began teking on more and more work and before I knew It. I was overwhelmed again. I guess it's my nature. I don't think I have a cure for it.

Speaker 3 [F - U.S. regional]

F: It's a little embarrassing to admit, but I have a bit of a problem with my temper. I mean, at work, I never show my feelings. If someone makes me angry, I usually just bold it in. But when I get home, that's another story. My kids are great kids, but when they do something wrong. I tometimes completely lose my temper and start yelling at them. The thing is, I know it's really about what happened at work. I'm just taking it out on them. Answay, I wasn't happy about my behavior with my kids, so I went to a workshop on anger management-not that long ago. actually. I think it really helped. They suggested finding a way to let off a little steam when I'm angry. So I've taken up aerobics three times a week. It helps me think through what's been bugging me-and then I can just let it go. By the time I'm with my kids again, I have a whole new perspective on things.

Unit 5

Page 58. Exercises C and D.

- [A = famale announcer; M = Margo Edmonds;
- W = Dr. Max Walker; S = Simon Grant, Australian English]
- A: Good morning, and welcome to "Psychology and You," Today we're here with Dr. Max Walker of the Chapman Institute to talk about dreams. What do your dreams mean? What can they tell us? Call us if you've got a dream to share, at 555-6787. Thank you for being with us today, Dr. Walket.
- W: My pleasure.
- A: Our first caller is Margo Edmonds, Go ahead, Margo.
- Mr. Good morning, Dr. Walker,
- W: Hello, Margo, So you've got a dream to tell us about?
- M: Yes, I do Well, for about two weeks. I've been having this dream that I'm falling.
- W: Mm-hmm.
- M: Night after night, it's the same thing: I'm falling into a dark, endless tunnel.
- W2 I SEE
- Mr. There's absolutely nothing I can do to stop failing. I feel so hulpless—It's really setrifying.
- W: Of course,
- M: When I wake up, my heart is pounding. The dream always shakes me up. I mean, I have this nervous, worried feeling for the rest of the day—as if something terrible is about to happen.
- W: Is there something in particular, Margo, that you've been worried about in the last month or so?
- Mt Well, I'm not really sure ... Well ... come to think of it, yes. I have exams coming up, and I guess I'm really nervous that I won't pass them.

- Wr. Well, Margo, it's possible that your dream expresses your fear of failure and your invecurity about the examp-
- M: Are you sure? I think the dream is telling me that I'm going to fail the exams.
- Wr. No, not in all. Don't ever take a dream as a sign that something had or good is about to happen. It's just a dream. However, it could mean that you're afraid that something terrible will happen. Our dreams just reflect what is going on inside us.
- Mr. Weil, that's a relief. Thank you, Dr. Walker.
- At Good luck on your exams, Margol Our next caller is Simon Grant.
- 5: Hello, Dr. Walker.
- W: Hi, Simon. Now are you?
- St. Doing very well. Thanks.
- W: 50.5imon, you've got a dream you want to tell us about?
- St. I sure do. Last night I had this incredible dream, I was flying like a bird.
- W: Wow! That's great.
- 5: I have no idea where I was, but the view was absolutely fantastic.
- W: I'll bet:
- And the higher I flew, the more beautiful it was, it put me in a great mood.
- W1 Nicel
- S: When I woke up, I felt really optimistic! Anyway, I can't help thinking it's a sign that something good is going to happen.
- W: Whoal I don't want to disappoint you, Simon. That was a terrific dream, but just as I told Margo, dreams don't prodict the future.
- \$: Oh.
- W: However, they can reflect how we're feeling about things at the moment. Have you experienced something recently that you really feel good about?
- St. Well ... as a matter of fact, I got a big promotion at work last week.
- W: Ahal.
- St I can't welt to get started.
- W: Well, Simon, that might explain your dream.
- 5: How's that?
- W: You're happy about your success and excited about your new responsibilities. Your dream may just be an expression of how you feel about your life right now.
- Oh, Nut makes sense. Thanks, Dr. Walker, That's very interesting.
- A: Well, that's about all the time we have this week. Thanks. Dr. Walker.
- W: Thank you

Page 61, Exercise A.

Conversation 1

- Mr. Listen to this—a way to make big money in just two weeks.
- F: Uh That sounds too good to be true.
- M: No, really. They send you a list of names and addresses. You just send the last perion on the list ten dollars and then odd your name to the list.
- Ft And ...
- MI And then someone gets your list and the money starts rolling in.

- F: That's such an obvious get-tich-quick scam. You're not going to fall for that, are you?
- M: Well, I suppose you're right—it's just wishful thinking on my part.

Conversation 2 [F = Portuguese]

- F: Honestly, they must think people will believe anything!
- M: What are you talking about?
- F: This company has a method for learning a language while you sleep. That's impossible!
- Mt. I wouldn't be so sure. Actually, it's very possible. There was something on the news just the other day ... a group of students learned the basics of Russian in just one week in a sleep-learning lab.
- F) For real? Maybe we should get some more information. Might be a fun way to learn French!

Conversation 3 [M = Pan[abl]

- F: Here's something I'd really like to try!
- Mr What is that?
- Fi A speed-reading course. They can train you to read a 200page book in an hour.
- M: I don't know. I find that kind of hard to believe. I mean, I've heard of improving your reading speed, but 200 pages in one hour—It just doesn't seem likely that anyone could do that.
- Fi Yeah It does sound a bit much.

UNIT 6

Page 66. Exercise C.

Conversation 1 (M1 = Slovai)

- M1: I wonder if you could please do me a favor.
- M2: I'll try.
- M1: Well, i've been waiting in line here for a really long time now, and ..., well ... I'd like to use the bathmom. Do you mind?
- M2: No problem, no problem. Go ahead.
- MT: Thanks a lot. You won't forget me when 1 get back, will you?
- M2: Of course not, Don't worry about it.

Conversation 2 [F2 = Arabic]

- F1: Unnh. What was I thinking?
- P2: Do you need help?
- F1: That would be really nice. Do you mind?
- F2: Of course not ... On a count of three, OKF
- FT: OK.
- Both: One Two Three, Ultrun,
- F2: Oh! This is heavy. What's in this thing?
- F1: Sorry: I packed a lot of books in there. Lister, I really appreciate it.
- F2: My pleasure. Really,

Conversation 3 [F = Spanish]

M: Excuse me. Do you speak English?

- Pt: Ves.
- Ms. I'm afraid I'm e little lost. I'm trying to get to the Prada Museum.
- F: The Prado? You are fast. OK. Let me see ... Are you walking?
- Mr Yes-

- P: OK, then you need to take the biz. There's a stop about three blocks from here.
- Mt Oh, Which way is that?
- P: That way, Just walk straight up this strent for about three blocks till you see a small cafe. Sorry t can't remember the name. The stop is right in front of the cafe.
- M: Oh, OK,
- F: The bus will take you right to the Prado. CK?
- Mr. Thanks so much for your help.

Conversation 4

- P: Hank, I'm soury to bother you, but could you do me a favor?
- M: Of course. What's up?
- F: 1 just want to go grab a cup of coffee. Would you mind watching these?
- Ma These?
- F: Yeah. I'll only be a minute.
- Mr. Susan don't wony about it. Take your time.

Conversation 5

- Mr. Excuse me ... excuse me ... thanks ... excuse me ... Uh, excuse me. Do you mind?
- Fr Yes?
- M: Your suitcase?
- F: Oh, I'm sorry! Let me get that out of the aisle.
- M: Thanks so much! Excuse me ... excuse me ... excuse me ...

Conversation 6

- F: What did he say?
- M1: I don't know. I didn't hear.
- Pa Something about a storm.
- Mil: A storm? When?
- Pr Excute me.
- M2: Yes. What can I do for you?
- F: We can't hear the TV. It's too low. Can you reacts it?

Page 70. Exercises A and B.

- [F = Brillsh English]
- Mi: I saw this show last night about incredible stories of things that happen to people on vacation. It was called "When You Least Expect it." It was very interesting. It's amazing how you can be enjoying a vacation one minute, and the next thing you know--everything's changed.
- F: What do you mean?
- M: Well, you know how you are when you're on vacation. You're so carefree; you never expect anything serious to happen to you. I still keep thinking about all the stories of those tourists who were on vacation in Asia when that monster trunami hit. Well, actually, the first story on that show was about that. There was this gill from England. Urnm ... Tilly Smith
- F1 What happened to her?
- M: Well, here's this ten-year-old girl who, like, saved her parents and dozens of other people who were all on the beach in Phuket ... in Thalland, because she'd learned about tsunam's in school.
- Pr. What did she do?
- Mr. She was playing in the sand on the beach, and everyone saw the water acting strangely and they were fascinated. So they started walking roward the water to look at it, but Tilly was screaming to get off the beach. At first everybody ignored her, probably because she was just a kid, but she

- didn't give up. She just kept screaming "It's a tautom! Run!" So finally, they took notice and ran. Within seconds, the beach was deserted. Unim ... yeah, everybody had left for the safety of the hotel. And it was a good thing, it turns out that this was one of the only places along the beaches in Phuket where no one was killed or seriously injured.
- F: Goshi It's ..., it's kind of shocking that out of all the people on the beach only a ten-year-old knew anything about tsunamis.
- M: Yeah, SH't that surprising? But very encouraging that this imm-year-old kid was able to make such a difference.
- F: I'm sure all those people will be changed forever by that experience. What a close call ... You know ... I know some people who were there, too. Well, not in Thailand. but in India in the south, in same beach town, I don't know what it's called. These friends of mine--Shira and Dan--have a daughter. Llote, who was doing some community service in India, and they were spending their winter vacation with her.
- M: Umm, what happened to them?
- F: Well, they were all having breakfast at their hotel when they heard a hotel employee tailing everyone to run. They turned around and saw a wall of water coming straight at them. At first they were so shocked by the scene that it fascinated them and they didn't move. But then, all of a sudden, they realized they were in danger. They can to their van and drove away as fast as they could, up to the hills where the water didn't reach them.
- M: Whoa, that was a close call tool
- F: But that's not the end of the story.
- Mr. Really? What bappened then?
- F: They thought it was all over and they went back to the hotel. Unfortunately, they didn't really understand the seriousness of the situation.
- Mi Wasn't it all over by them?
- F: That's probably what most people would think. But when they got back to the hotel, the water was rushing rowards them again. Shira throught that they would all die. Her whole life passed in front of her rows. They were really desperate at this point.
- M: What a horror! How did they get out?
- Fi They ran for their lives back to the san. And they started driving again. On their way, they picked up old people who couldn't run. Finally, the van couldn't held any more people Somehow they managed to drive back up to the hills again.
- Mr Wowl.
- F: My friend says that those few hours changed her life forever. She says that never again will she take life for granted, She'll always think of how fast things can change. And she'll always remember how prodous every minute is.

Page 73. Exercise A.

- M: Wolcome to "Trip Advisor." It's like to read you two letters I received recently about travel nightmarks. Here's the first one, from Kevin Roat of Banbury, England.
 - Dear Trip Advisor,

I am writing to tell you about a travel nightmare that happened on our recent variation. On the flight home, my brand-new, black vimid sufficient was lost. A bag that looked similar to mine was unclaimed, so the alifice believes that another passenger may have taken my bag by mistake. The alifice has suggested that I wait to see if this other passenger will return the luggage. However, it has been several weeks and the bag has not turned up. You can bet that the next sultrate I buy isn't going to be plain black?

Now here's the second letter, from linese Karameros, from Ontario, Canada,

Dear Trip Advisor.

Here's a travel horror story for you. I recently took a flight for a business trip. When I arrived at the buggage claim area, my checked sufficase was completely smashed and torn open, and my clothing was lying all over the buggage carousell it looked like a wild animal had attacked my bag. I guess fm partly to blame, as I did pack the bag pretty full and had to sit on it to close the zippet. Still, don't you think that baggage bandlers should treat our property with more care?

Page 73. Exercise B.

Mt. Well, Kevin and Icone—thanks for sharing your stories. Your travel nightmares are unfortunately common ories. Statistics show that about 0.5 percent of all checked bags are lost or damaged. With roughly 1.5 billion alitine passengers each year, that translates into several million lost bags every year. The good news is that 98 percent of the time, lost luggage is located and returned in the first 34 to 48 hours.

Of course, there's nothing you can do to prevent your luggage from getting lost or damaged. However, there are some things you can do to reduce the likalihood of this happening and also to minimize the inconvenience when it does.

First off, most luggage looks alike. To world having another passenger grab your bag by mistake, try making your bag as distinctive as possible. For example, if you've got a block nylon bag like everybody else, tie a brightly colored ribbon to the handle or mark the exterior with colored tape. And, as Kevin recommended, the next time you hay a sufcase, consider a color other than black.

As you're packing, make a list of what goes into each bag. That way, if you have to file a lost luggage claim, you'll know what you tost. Be sure to pack anything especially valuable, such as prescriptions, electronics, or jewelry, in your carry-on bag. And pack enough clothing and essentials in your carry-on to last 24 hours. That way, if your bags do disappead, you aren't stock with just the clothing on your back.

And never check baggage that won't completely close. As time can tail you, if your lag is the full to close, it's better to remove some items than to have the bag pop open when it's being loaded into the airplane. Also, to avoid damage to checked luggage, remove any shoulder straps or other loose elements that could get caught on a luggage conveyor belt.

Be sure that your correct name, address, and telephone number appear on the luggage tag on the outside of your bag. You'd be surprised how muny bags have outsided or incorrect tags. As an added safeguard, pack this contact information and also your flight and botel itinerary inside your hag, too, in case the tabel on the outside of the bag gets tom off.

UNIT 7

Page 82. Exercise C.

Part 1

Mr. As you know, the theory of multiple intelligences provides one way of looking at human intelligence. Well, the concept of genius provides yet another way of approaching this topic. As you can probably imagine, this, too, is a controversial topic, and there are different theories supporting opposing views.

So, what is genlus? There's a lot of disagreement on this. To a lot of people, a genius is simply a person with a high IO. Average people have an IQ that can range from 85 to 115. But a genius is a person with a score over 145. For example, Albert Einstein-who I'm sure you're all famillar with---is estimated to have had an IQ of 160. But many people disagree with this definition of genius. For them, genius is not related to IQ. At the beginning of the twentieth century, American psychologist Lewis Terman selected 1,500 gifted children-children with IQ scores of 140 or more-who were then followed through middle age by a group of psychologists. None of these people actually stood out; none went on to become great. inventors or brilliant thinkers. To the psychologists who studied them, this is proof that a person may have a high IQ and still not be a genius.

Page 82. Exercise D.

Port 2

Now let's mow on to another area of controversy concerning this topic. Is genius determined by the anvironment? Or is it passed to us by our parents through genes? To some scientists, intelligence is determined by the environment—that is, the education we get, the books we mad, or the food we eat. Identical twins have the same genes, but do they also have the same abilities? Well, they often don't. And why is this? Well, some scientists believe that twins have different talents because they are exposed to different environments. What supports this view even further is the fact that if genius were inherited, every genius in history should have had gifted ancestors—this or her parents, grandparents, greatgrandparents—they would all have been geniuses too. And this—we all know—is far from true.

Now, what do supporters of the opposite theory say? Of course, that genius is not determined by the environment but inherited from our parents. There are families of geniuses—for example, the flacks, who were all excellent musicians. Supporters of this theory would argue that such families exist precisely because talent is passed through genes. Another example in support of this theory is the mathematical genius, Srinivasa Ramanojan. He was raised in a pour hut and had almost no mathematical education. Scientists who support this view claim that if genius were determined by the environment, this man's genius would be impossible to explain,

Now scientists have proposed other explanations of genius, but these are the two main theories—greatly simplified, of course.

Page 85. Exercise A.

1: Lize

P: Well, unfortunately, Liza is really struggling in French and Italian. She clearly does not have a knack for languages. But she is wonderfully imaginative! And she shows a real flair for creating stories and writing portry.

2: Ban

P: Ben needs to pay more attention to his academic subjects, especially math and science. He's not doing well in those areas. I'm sorry to say. However, he does show real artistic talent, especially with crafts and design. He's been making beautiful sculptures and Jewnity, and his woodwork is very skilled.

3: Stella

F: Im happy to tell you Stella is a very strong student, and she's doing well in all her subjects, especially German. After only two years of German, she speaks it quite fluently! Her only weakness is in music. Her lack of interest in this area really surprises me, because she has such a good ear for languages.

4: Steven

F: Steven is really smart in math. He understands the concepts immediately, and he's comfortable with numbers in a very practical sense: His ability to solve problems in his head is extraordinary. He's a bit shy, though, and is having trouble making friends and working with his classmates.

5: Sophie

F1 Sophie really shines in her music and art classes. She shows a natural ability in both these areas. As I'm sure you've noticed, even though she just started plano classes, she's able to play places easily and with great skill. It's amazing how sometimes she can play a place after hearing it only once or twice.

6: Dan

F: Well, no surprise here. What Dan seems to enjoy most is working with cars and engines ... figuring out how they work. The only problem I see is that he often works too quickly and doesn't pay enough attention to the little things. That can really create problems when you're trying to repair a machine!

7: Koren

F: Karen's power of observation is really well developed for a child of her age. She notices every single dotal. Karen really stands out in that area. Where she has difficulty is in communicating her ideas. Her written work could be a bit stronger.

8: 5am

F: I find it fascinating how Sam seems to be able to know what other students are thinking before they even speak. But I'd like to see him develop bis social skills more. Sometimes he gets a little impatient when one of his classmates needs him to explain something. He's great when he's on his own, but he's having trouble working well with the other students.

UNIT 8

Page 90, Exercise C.

Joke 1

- Mr. Listen to this. A guy asks a woman, "Do you know where Fifth Avenue Is?" So she says, "Yes" and walks away.
- ₽: (laughs) Cute.
- Mr. (laughs) I don't know why, but that just tickles me.
- F: I can see why. That's really a hoot!

Joke 2

- F: Here's a good joke. Knock knock.
- M: Who's there?
- F: Bériana.
- Mr. Benana who?
- Fr Knock knock
- Mr. Who's there?
- F: Banana.
- Mt Banana who?
- Fi Knockknuck.
- M: Who's there?
- F: Orange.
- M: Orange who?
- F: Orange you glad I didn't say banana?
- M: You've got to be kidding me. That is so lame.

Joke 3

- F: Wanna hear a great joke?
- Mr Sure, Shoot,
- F: A guy drives up to the curb and asks the policeman, "Can I park here?" The policeman says, "No." So the guy asks, "Well, what about all these other cars?" The cop says, "They didn't ask!"
- M: They didn't ask? That just cracks me up.

Joke 4

- Mt Did you hear the one about the couple with the perfect marriage?
- F: Np.
- M: Well, he's deaf and she's blind.
- F: What's that supposed to mean?
- M: Get it? He's deaf and she's blind.
- Fz Uh, that's really offensive.
- M: Oh. Sorry.

Joke 5 [F2 = U.S. regional]

- F1: Know any good jokes?
- F2: Umm ... Yeah. Here's a good one. An old man goes into a restaurant and orders some soup, and the waiter brings it to him.
- F1: And?
- F2: Well, after a minute the old man calls the waiter over and says, "I want you to taste my soup." The waiter says, "Is it cold?" The old man says, "I just want you to taste my soup."
- F1: How weird,
- F2: So the waiter says, "Oh, I can't do that, sir. But 10 be happy to get you another bowl of there's something wrong." So again the old man says, "I want you to taste my soup."
- F1: So?
- F2: So finally the waiter says, "OK, OK, I'll taste your soup. Where's the spoon?"The old man says, "Ahat"
- F1: That's it?

- F2: Yeah.
- F1: I don't get it.
- F2: What do you mean you don't get it? "What"... He didn't have a spoon!
- F1: Oh ... That's pretty silly, if you ask me. Sorry)

Joke 6 [M1 - Australian English]

- M11 You know the one about the woman who calls her lawyer?
- M2: No. How does it go?
- M1: She calls her lawyer and the man who answers says, "Smith, Smith, Smith, and Smith." The woman says, "Let me talk to Mr. Smith." He says, "I'm sorry, he's on vacation." "Then let me talk to Mr. Smith." He says, "He's on a big case, not available for a week." "Then let me talk to Mr. Smith." He says, "He's away. He's playing goil today." "OK, then, let me talk to Mr. Smith." Speaking."
- M2: Now that's funny!

Page 94. Exercise B.

- F: Twe got a good one. My dad was famous for playing jokes on people. Usually they were in pretty good taste, but this one may have crossed the line.
- M: Really? What did he do?
- F: Well, I'll tell you the whole story. My dad was the chief of staff at Claremont Hospital—you know, they have a huge psychiatric ward with patients who have to be kept under lock and key. Well, one day, this young doctor, Dr. Adama the butt of the joke—asks my dad to arrange for him to visit the ward.
- M: Uh-huh.
- F: Well, my dad invites him to come to the ward at three, But before Adams gets there, my dad goes to the guard at the ward and tells him that he's going to admit a patient who thinks he's a doctor. My dad says to just go ahead and let this guy examine the other patients.
- M: Oh, no. I can see what's coming!
- P: Yeah. So, at three, my dad brings Dr. Adams to the ward and then leaves. Adams starts examining the patients, and at four o'clock he asks the guard to let him out.
- M: Uh-oh!
- F1 Uh-oh is right. Adams tells the guard, "OK. I'm ready to go now," And the guard says, "Sit down. You're not going anywhere." So Adams says, "But I'm Dr. Adams." And the guard says, "Yeah, right. And I'm Napoleon."
- Mr. That's terrible!
- F1 Well, maybe so. Anyway, eventually my diad came back to the ward and straightened everything out, it's a good thing Adams could take a joke.
- Mi: I would have killed him! Adams was a really good sport.

Page 94. Exercise D.

Speaker 1 [F = Spanish]

Fi You won't believe what my friends did to me last night. You know, I just got a new car, and I was so excited. I Invited a couple of friends out to dinner to calebrate. So when we get to the restaurant, they tell me to park in the lot instead of on the street. The car will be safer there, they said. Well, you know how it is with a new car. You really don't want anything to happen to it. So we finish dinner and when we get to the car, there's this note from some woman apologizing for scratching my car. I couldn't

- believe it. So I start walking around the car looking for the damage, but I can't see anything wrong. Then my friends
- all start cracking up. It turns out they had left the note on
- the car as a joke. It was all made up. Boy, did I feel dumb.
- But no harm done. Once I got over the shock, I was fine,
- Those guys! Don't worry. I'll get even with them same day.

Speaker 2 [F = U.S. regional]

F: A couple of years ago, my friend Alex helped me pet a job as a salesperson where she worked-over at Lakeside Department Store. Well, on my first day on the job, Alex was showing me the ropes, and she asked me if Id been told yet about the "first year reward" program, I said no. And she seemed kind of surprised. So she tells me that on your first day, new employees get to pick out something from the store worth up to \$500, and at the end of the year, if you make your sales quota, you get to keep it--- for free-as a sort of reward. So Alex tells me I'm supposed to walk around and choose something and then let the manager know what it is, it was still early and the store was pretty empty, so I figured it'd be a good time to browse. All of a sudden, the manager shows up and asks me what I'm doing walking around looking at everything. Why aren't I at my counter waiting for customers? I wasn't sure what to say, I mean, it dawned on me that this was some big loke—on me—so I figured I'd better say something, I just told him I wanted to get familiar with what the store was selling so I could do a good job. But inside, I was pretty ticked off at Alex. I could have gotten fired! Oh ... did I mention that Alex is my ex-friend?

Speaker 3

Mr. Someone actually played a practical Joke on me at the office about a month ago. I got in early because Id gotten some e-mail attachments I needed to download and wanted to print out the files for the general manager. She was gonna make some big PowerPoint presentation that alternoon. So I turn on the computer and I can't get any of the files to open. I'm about to panic when all of a sudden this message comes on the screen saying. Tim taking a break, Be back in a half an hour." I thought, "What?" And then I totally freaked. How am I going to get this done in time? So I get up to ask this ouy who sits right across from me if he could give me a hand when all of a sudden he starts laughing his head off. it seems the Jerk had unplugged my mouse and keyboard and plugged his mouse and keyboard into my computer as some kind of practical joke. I should have known-he's always doing this sort of thing. I have to admit, it was pretty clever. And in retrospect, it was pretty funny. But what a jerk!

Page 97. Exercise A.

Example 1

M: One day these two guys wanted to play a joke, so they went out and bought one of those benches—you know, the kind they have in the park, where people sit and have their funch, read the paper, whatever, So the two guys carry the bench to the park and put it down, just as if it were a regular park bench. And they sit down and have funch. After a while, they see a policeman walking toward them. So they pick up the bench and start running away with it, one guy at each end of the bench. The cop sees them and yells, "Heyl Where do you guys think you're going with that bench?" One guy says, "It's our bench." The cop says."You guys are under arrest." At that point, the second guy takes the sales receipt for the bench out of his pocket. And of course, what could the cop do? Pretty funny, right?

Example 2

- M: Did you hear the one about the intelligence text?
- Pt. No. How does it go?
- N: One day this guy comes home and his wife says. "Watn't today the day everyone at the company was supposed to take an intelligence test?" He says, "Yes, that's right. "Well," she says, "did you take the test, too?" "Absolutely, "he says. So she asks him, "How'd you do?" So he says, "Well, let me put it to you this way. It's a good thing I own the company!"

Example 3 [F = Frunch]

- Fr. How many letters are in "the alphaber"?
- M: Twenty-six.
- F: Wrong) There are eleven letters in "the alphabet."
- M: I don't get it.
- F: Eleven letters! T-H-E-A+L-P-H-A-B-E-T.

UNIT 9

Page 102. Exercise C.

Conversation 1

- M: If they can make a copy of a sheep and a cow, why can't they do the same thing with a human?
- F: Good question. But it's still pretty controversial.
- M: I actually don't see what's so wrong about it. People would be able to live twice. Sounds pretty good to mel
- F: Don't you think that's playing with fire?
- M: Not really, I think it's a personal choice.

Conversation 2 [F = Arabic]

- F: Can you believe all these stories in the news about people's personal information getting stolen?
- Mi Tknow, it's kind of scary. I've heard once someone's got your personal information, they can spend all your money and pretty much ruin your life. Too bad they can't prevent It from happening in the first place.
- F: Actually, they say they can. But you have to put this little tracking device under your skin. That way, no one can get away with trying to be you.
- M: What? Would you have one of those things implanted?
- F: Me? Over my dead body! That's going too far. I can't even believe it's legal.

Conversation 3 [F - Italian]

- Mr. I think it's morally unacceptable to combine plant and animal genes.
- F: Why's that?
- M: Well, putting the genes of a fish into a tomato can lead to nothing but trouble. The Creator made fish and tomatoes —not fishamatoes.
- F: That's true, but that kind of technology can do a lot of good, too.
- M: Like what?
- F: Well, they've used it to create bacteria that can clean up oil spills by consuming the oil. And apparently it's economically feasible.
- M: Hmm,

Conversation 4 [F - U.S. regional]

- Mr. 7 read that a French doctor working in a New York haspital operated on a patient in a hospital in France.
- F: How did he do that?
- M: With some newfarigled technology and videoconferencing. The surgeon in New York guided the surgical instruments—electronically—in France.
- F: That's pretty word. Sort of like an e-mail operation! I wouldn't want that done to me!
- Ms And pretty impractical unless you're in outer space, i suppose!

Conversation 5 [F - Koreon]

- M: I want to get one of those chess games that you play without a partner.
- Fr How does that work?
- M: It makes chess moves based on your moves. They say it's great—better than most humans.
- Fr. And does this thing actually think?
- Ms. No. But it instantaneously computes the best move based on hundreds of thousands of potential moves.
- F: That's awesome.

Page 104, Exercise 8,

Conversation 1 [M - Indian]

- M: You know, in this country, there is a falling fertility rate.
- F: What exactly is a fertility rate?
- Mt It's the number of children per family. Fifty years ago, the average family had 1.2 children. Today, the rate is only 1.9.
- P: What do they think is the reason for that change?
- M: Apparently there are a number of factors. But the most important is that the country has changed from a mostly runal farm economy to a mostly urban technological one. Farm families need a lot of kids to help out. But children are just an added expense for urban families.

Conversation 2

- P: Can you believe that Rongovia has only a 20 percent literacy rate?
- Mr. That's homendous. No wonder they've got so many problems. Thore's no way to improve the situation if so many people can't wad or write.
- F: True. But this article says the rate's been increasing. Five years ago it was just 10 percent. And it's going up at a rate of 2 percent a year.
- Mr. At least the trend's in the right direction.

Conversation 3 [M = Brilish English]

- Mr. Just look at this statistic! There were over a thousand assaults in the city this year. That's an increase of 50 percent over last year.
- P: That is pretty steep. Does the article say why they think the crime rate is rising?
- M: They think it has something to do with the changing demographics in the area.
- F1 What's that supposed to mean?
- M1 Well, lots and lots of young men have moved here to work at the chemical factory that opened this year. The percentage of young men in the population has risen over 100 percent in just one year. And since the crime rate is generally higher among young men, that seems to account for it.

Conversation 4

- Fz. This country's going to the dogs!
- Mr. Why? I don't think it's so bad.
- F: Well, have you read this morning's paper?
- M: What are you talking about?
- F: They say the divorce rate's rising and the birthrate's declining. If this keeps up, there won't be enough people around to keep things going.
- Mr Oh, lose the gloom and doom, would you? Tomorrow there'll be another study that says we're overpopulated.

Page 104. Exercise C.

F: Population Trends Through 2015

The world in 2015 will be populated by some 7.2 billion people, up from 6.1 billion in the year 2000. The rate of world population growth, however, will have decreased from 1.7 percent annually in 1985, to 1.3 percent today, to approximately 1 percent in 2015.

increased life expectancy and falling birthrates will contribute to a shift toward an aging population in highincome developed countries. Beyond that, demographic trends will sharply diverge. More than 95 percent of the increase in world population will be found in developing countries, nearly all in rapidly expanding urban areas.

India's population will grow from 900 million to more than 1.2 billion by 2015; Pakistan's probably will increase from 140 million now to about 195 million.

Some countries in Africa with high rates of AIDS mortality will experience reduced population growth or even declining populations despite relatively high birthrates. Regarding mortality rates in South Africa, for example, the population is projected to fall from 43.4 million in 2000 to 38.7 million in 2015.

Russia and many post-communist countries of Eastern Europe will have declining populations. As a result of high mortality and low birthrates, Russia's population may drop from its current 146 million to as low as 130 to 135 million in 2015, while the neighboring states of Central Asla will experience continued population growth. Populations in Japan and West European countries such as italy and Spain will also decline because of falling birthrates and low immigration.

North America, Australia, and New Zealand---the traditional destinations for immigrants---will continue to have the highest rates of population growth among the developed countries, with annual population growth rates between 0.7 and 1.0 percent.

Page 109. Exercises A and B.

Conversation 1

- Mo What's incredible to me is that computers can be programmed to recognize your voice. It's amazing how smart they're getting. They say the technology is as accurate as a fingerprint.
- F: When would they use something like that?
- M: On the phone. Like if you call the bank, you don't even have to tell them who you are The machine can identify you from your voice.

- Fr 1 find that a little sketchy. I mean, couldn't someone imitate your voice?
- Mr Oh, come on! It doesn't scare me at all. Stop being such a worrywart!

Conversation 2

- F: It's hate to live out in the boonles. I mean, I like wide open spaces, no crowds and all that, but what happens if you get sick and need surgery? I just feel more secure living in town.
- M: Weil, one day shey'll be able to operate on you from anywhere.
- F: I've read about that, but I think it's just pie in the sky. It's too impractical. It'll never happen.

Conversation 3 [F = Spanish]

- F: Did you hear they found that little boy who'd been lost?
- M: That's great. How did they find him?
- F: Through a signal from one of those implants. They received it at the police department, and they were able to locate him in the mall.
- Mr is he OK?
- F: Yes. He'd just wandered off.
- Mt. You know, I have mixed feelings about those things. They say it's the wave of the future, but i'm still on the fence about it. It sounds great, but i just can't make up my mind whether it's OK.
- F: Really? This has totally convinced me it's a great thing.

Conversation 4 [F = Australian English]

- F: No way am I gonna drink this milk. Look at what it says: "This milk produced under modern dairy technology including the administration of bovine growth hormone."
- M: What's wrong with that? That's progress. It's great that they can improve animals so they produce better.
- F: You know-you buy everything hook, line, and sinker!
- M: That's not fair. I'm actually very skeptical about a lot of things, but not about this.

UNIT 10

Page 117. Exercise F.

Conversation 1

- M: Did you hear that my brother got laid off last week?
- F: Are you serious? That's terrible!
- Mt 1 know. They're closing his factory and moving all the jobs overseas. So now practically the whole town is out of work.

Conversation 2 [M = Portuguese]

- F: How was your trip?
- M: Frankly, it was a little shocking. I wasn't expecting the people there to be so poor.
- F: Things were pretty bad, huh7
- M: Well, I mean, many of the people we met didn't have the most basic necessities like clean water, food, medicine, shalter.

Conversation 3 [M, F = British English]

- M: How come you're buying that beef? This one is so much cheaper.
- F1 I never buy foreign beet.
- Mr Why not? It's almost half the price.
- F: I don't care about the cost. In other countries, they treat beef with growth hormones, which can cause cancer. I just don't feel it's safe. I'll stick with the local stuff, even if it's more expensive.

Conversation 4 [M2 - Mandarin Chinese]

- M1: Do you think it would be worth putting money into a horse farm in Ireland?
- M2: Definitely, I know someone who did that a few years ago, and he made a huge profit.
- M1: How would you like to go in on an investment with me?
- M2: Maybe. Do you happen to have a copy of the annual report?

Page 118. Exercises A and B.

Speaker 1 [M - Arobic]

M: Treally love watching Hollywood movies. American and British TV shows, the news on BBC and CNN—It really maximizes the amount of time I get to hear spoken English. Sure, there's always something I don't understand, Look I don't think I could ever know every word or expression there is to know in English, but it seally feels good to be able to understand as much as I do. As a matter of fact, when I watch TV shows in English, I try to learn all the latest expressions so I can use them and sound up-to-date, and I try to improve my pronunciation as well. To me, being able to speak English makes me feel really good.

Speaker 2 [F = Russian]

F: I use English as a tool. I have to communicate with people from all over the world, so it's just a necessity in my life. But I really couldn't care less about U.S. or British culture. I mean, it's interesting, but I don't really have time to spend learning about it. What good does knowing about U.S. culture do me if I'm using English to communicate with someone from China, right? And I certainly don't need to sound like a native speaker. Just give me the vocabulary and grammar I need. Like I said, it's a tool for me to utilize as I see fit.

Speaker 3 [M = Korean]

Mt 1 know a lot of people think English has kind of taken over the world—that it's basically an extension of the dominance of the United States economically and culturally. I mean, after all, you see evidence of this dominance everywhere—In movies, clothing, fast foods you name it. But actually I don't see English that way. It seems to me that using English is a way of neutralizing communication. I mean, it makes people more equal. For example, I'm Korean. And If you're, say, from the United Arab Emirates, we don't have to negotiate which language we're going to use—whose language is going to be the "important" one. If we use English, neither of us is on top, so to speak, it really is the language of international business, not U.S. business—in the best sense.

Speaker 4 [F = Itolian]

Fi Tim glad I learned English because it's really helped me a lot. The able to keep up with international journals and attend international conferences in my field. But from what I heat English may not always be the number one international language. You know, a century ago, everyone needed to speak French to get along in the world. So who's to say English will always be the language to learn? For instance, they say Chinese may one day surpass English as the primary language of the Internet. And with China becoming the dominant Asian economy, who knows? Maybe we'll all be speaking and reading Chinese someday.

Page 121. Exercise A.

Report 1

F: According to an annual report prepared by the Worldwatch Institute, we need to pay attention to the impact of increased consumption on the environment. Worldwide, nonessential goods are still purchased primarily by the United States and Western Europe, but developing countries such as China and India are guickly catching up. Globalization is making goods and services. previously out of reach in developing countries much more available, items that were once considered luxuries in these countries, such as televisions, cell phones, and computers are now viewed at necessities, and the increased production of these goods is putting more pressure on the Earth's supplies of water and natural resources. Gary Gardiner, director of research for Worldwatch, believes we need to figure out how we can provide all people with an adequate standard of living. using the lowest amount of resources. If we fail to do this, supplies of natural resources may be threatened.

Report 2

Mt. Given the fact that globalization has been such a controversial topic over the last decade, it's somewhat surprising to find out that, generally speaking, people around the world seem to be welcoming it. This is according to the Pew Global Attitudies Project, which conducted its research in over 44 countries around the world. However, research also showed that people continue to be concerned about worsening problems in their lives—lower incomes, deteriorating working conditions, higher health-care costs, and the growing gap between the rich and the poor. Yet, despite that, people are not inclined to blame such troubles on globalization.

Report 3 [F = British English]

F: Starbucks Coffee Company, the U.S.-based company that has opened its highly recognized coffee shops worldwide. is celebrating its thirtleth birthday today. The first Starbucks opened in the city of Seattle, and since then, the company has grown to over 4,600 stores in 21 countries on four continents. From Switzerland to Saudi Arabia to Korea. Starbucks has changed the way the world sees coffee. Starbucks Chairman Howard Schultz describes their success this way:"Starbucks has a universal language because of the quality of the coffee, the social atmosphere, the romance-all of these things are as relevant in Singapore and China as they are in Zurich or Seattle." Starbucks also presents itself as a socially conscious company, giving to local charities and working to preserve the environment. The company is hopeful that its image will also catch on in Latin America, where coffee is already a way of life.

0		
0		
7		
7		
3		
ý.		
9		
)		

Summit TV Teaching Notes

For some general guidelines on using the Samult TV interviews and documentaries, see the Teaching Ideas document in the Sumult TV Activity Worksheets folder on ActiveTeach. Note: The Answer Keys provide answers to the Activity Worksheets exercises from ActiveTeach. Printable unit video scripts are also available on ActiveTeach.

UNIT 1 Dreams and Goals

On-the-Street Interviews: I have a couple of dreams ...

PREVIEW

 Ask students the following questions: What are some of your short-term goals? What are some of your long-term goals? What life goals have you already achieved?

Write students' answers on the board.

VIEW

Ask students to focus on a different topic each time they view. Some ideas:

- Write on the board, in three columns: Career, Feedy, Other. Ask students to listen for the types of goals each interviewee talks about.
- Ask students to listen for specific details about career goals.
- Ask students to listen for specific details about family or other goals.

If you decide to use the optional Activity Worksheet, ask students to read each activity before viewing.

REVIEW

- Ask comprehension questions. Play the video segment again if necessary. (Answers may vary some possible answers are included here.)
 - Why does Vanessa want to run the New York City marathon? (to be able to say she completed it) is running the marathon a shart-term or lang-term
 - goul? (a short-term goal) Whet is Vinners's long term will (to summ an
 - What is Vanessa's long-term gat! (to open an agoncy for special-education children) What kind of a career is Rob considering changing
 - to? (landscape architecture)
 - What is he doing to make that dream happen? (taking a class)
 - What other draim does lot later? (to be an opera singer)
 - How does he plan to follow that drawn? (He plans to take a voice lesson.)
 - In for satisfied with the geals he has achieved in his life? (Yes. He has moved to the city, has a good job, and he's comfortable with his life.)

- What other goal does he hime? (to find someone to share his life with him)
- What is Jessica's career goal? (to open her own rostausant)
- What are her personal goals? (to be happy and have a family, to be tolerant and honest, to listen to people, and to be someone people can rely on)
- What does Lorayn say about having a family and parentheod? (that she would like to have a family and that she hopes to be as good a parent as her parents were)
- What is Albino's long-term goal? (to own his own clothing line)
- How does Alvino plan to aitain this goal? (by developing marketing skills, doing research, and saving money)
- Daes Altino think he will be successful? (Yes. In ten years he plans to be opening his fifteenth shop in the New York area.)

EXTENSION

Oral work

- Discussion. On the board, write: Farara Gook Then have students recall the goals mentioned in the interviews. Write them on the board. Have students compare their own goals with those in the interviews.
- Pair work: role play. Have pairs of students choose one of the following interviewees from the video segment: Rob, Alvino, Jessica, or Vanessa, Tell them to role-play the short conversation between the interviewer and the interviewee and to extend the conversation with more detailed questions about career goals. For example, What type of restaurant would you like to own, Jessica? or How did you become interested in landscape architecture, Roh?

Written work

- As a class, summarize Lorayn's comments regarding children and parenthood. Then tell students to write a paragraph describing the influence their own parents had on their lives. Invite volunteers to read their paragraphs to the class.
- Pair work. Replay Alvino's comments. Then ask Do you think it's likely that Alvino will be opening his fifteenth store in Icu years? Why? Have students work with a partner to write up a detailed plan for Alvino's long-term goal. Write the following questions on the board to help them:
 - What can Alvino do to develop his skills? What kind of research does he have to do?
 - Hein much money does he need to save? How can he do this?

invite students to share their plans for Alvino with the class.

 Have students write a paragraph describing their own short- and long-term goals. They should include what they can do ar intend to do to achieve those goals and, if applicable, the time frame in which they hope to do so.

LANGUAGE NOTE: When Rob says I don't know how far I can take that when talking about his dream of becoming an opera singer, he means that he isn't sure how successful he'll be in achieving this goal.

VIDEO SCRIPT

- Interviewer: Could you tell me something, a dream or a future goal that you have for yourself?
- Vanessa: I want to run the New York City marathon. I want to be able to, maybe not come in first, but at least be able to say that I completed twenty-six point one miles in a certain time, so that's my goal for the future. That's my, I would say, my short-term goal. My future goal would be to open up an agency of my own, for children, special-education children. That's my long-term goal.
- Rob: I have a couple of dreams that I'm pursuing. One of them is to look into a different career, possibly landscape architecture. So I'm taking a class at the New School to explore that. Another dream of mine is to be an opera singer. I don't know how far I can take that, but I plan to take a voice lesson very soon.
- Jue: I have to say that I think I have succeeded in a lot of goals that I've set for myself to this point in my life. I . . . since I was very young, I always wanted to move closer and closer to a city. And now I've done that and I live in a city. I have a great job and I'm very comfortable in my life. As for goals, I'd like to continue with that. I wouldn't mind finding someone to share that life with me. But as for attaining any goal, I think that's possible as long as you set your mind to it and that's what you really want.
- Jessica: My goal in life is to be happy and to have a family, to have two kids. And my other goal, like career-wise, is to have my own restaurant. That might be a little difficult to combine, but I think I can make it, and it's ... yeah, that's ... these are my, like my first-priority goals. And also one of my first-priority goals is to make like, to try to make everybody else happy, like to be tolerant, to listen to people, to be honest and, yeah, to be somebody who people can rely on. So I think that's the most important thing.

- Interviewer: How about family or other goals besides work?
- Lorayn: Family, like I said, I would love to have a family one day. When that's going to happen, I don't know. I don't think a person is ever fully ready to commit to having a baby. I think it's something that you have to work through as you go through it. But I would love to have a family one day. And I would I hope that I could be a parent as good as my parents have been to me. If I'm half as good, I think I succeeded.
- Alvino: I would like to own my own clothing line and to attain it I think I would develop my marketing skills and research . . . and save money
- Interviewer: So what do you think you'll be doing in ten years?
- Alvino: Ten years? Opening my fifteenth shop in the New York area.

ANSWER KEY

- A. 1. c 2 a 3. b 4 d
- B. I. False 2, False 3, True 4, False 5, False 6, True 7, True 8, False
- C. Individual responses should include variations on the following: Jessica: Jessica wants to have a family and two kids. She thinks this might be difficult to balance with her other long-term goal of having her own restaurant, but she thinks she could make it work. Longon: Longon wants to have a family one day.
 - though she doesn't know when. She's not yet ready to commit to having a baby. She hopes to be as good a parent as her parents were to her.
- D. Answers will vary

UNIT 2 Helping Others

TV Documentary: Dr. Torstveit's Vacation

PART 1

PREVIEW

 Ask students Would you ever consider using your vacation time for volunteer work? What would you think of a person who did just that for the last ten years?

VIEW

Ask students to focus on a different topic each time they view. Some ideas:

- Write on the board: the problem. Ask students to listen for the problem Dr. Torstveit is trying to address by spending his vacation time in Srl Lanka.
- Write on the board: the solution. Ask students to listen for what Dr. Torstveit would like to achieve by using his vacations to work there.
- Ask students to listen for what influenced Dr. Torstveit in his life to want to help people.

If you decide to use the optional Activity. Worksheet, ask students to read each activity before viewing.

REVIEW

- Ask the following comprehension questions. Play Part 1, or segments of Part 1, again if necessary. (Answers may vary—some possible answers are included here.)
 - What is the problem Dr. Toratoeit is trying to address by laking his vacations in Sri Lanka? (Thousands of children who could be helped with heart surgery are dying from heart defects each year.)
 - What would Dr. Torstoelt like to achieve by using his vacations to work there? (He hopes to save the lives of children who need hoart surgery, but more importantly he wants to train other doctors to be able to perform the surgery when he isn't there.)
 - What first convinced Dr. Torstocit to go to Sri Lauka to learn about the situation there? (He was persuaded by a colleague who came from Sri Lanka and who encouraged him to visit and see if heart surgeries, which are routine in the United States, were possible there.)
 - What made him decide to return to perform heart surgeries? (He couldn't accept seeing thousands of children dying from heart defects that could easily be corrected through surgery.)
 - How many children are waiting to have heart surgery in Sri Lanka? (over 2,500)
 - How many trips does Dr. Torstoelt make to Sri Lanka each year? (usually two)
 - How many Sri Lankan surgeons has Dr. Torstveit trained in this technique so fur? (three)
 - How many heart surgery operations are performed on Sri Lankan children each year? (400)
 - How much do the children's families have to pay for each surgery? (Nothing: the surgeries are free of charge.)

- On this trip, how much time does Dr. Torstoeit have for traveling to and working in Sri Lanka? (a week)
- What's the first thing he does when he arrives at the hospital in Sri Lanka? (He meets with the staff to give them a morale boost.)
- How did Dr. Torstveit's family influence his thinking about giving? (His family thought helping others was extremely important.)

LANGUAGE NOTES: The expression Neter mind that ... is used in the report to emphasize Dr. Torstveii's willingness to do his work despite the difficulties.

When Dr. Torstveit says We normally gape until it hurt, he means they donated time and money until it truly became a sacrifice to do so.

CULTURE NOTE: When Dr. Torstveil says We norm't people that gave on Sunday, he is referring to the Christian tradition of giving money for the poor every Sunday at church. He is saying that his family didn't limit themselves only to Sundays, but believed in giving every day.

VIDEO SCRIPT

- Chris Bury: For the last ten years, Dr. Jeremy Torstveit has spent his vacations in Sri Lanka, the island nation near India once known as Ceylon. Like many surgeons, he has a reputation for being a cool, difficult, and talented perfectionist. He is obsessive about his life's work: repairing heart defects in children. In this country, such operations have become almost routine. But ten years ago, on his first vacation to Sri Lanka, Dr. Torstveit discovered that his specialty was virtually unknown there. Children born with heart defects simply died-thousands of them every year. For this driven doctor, that was just unacceptable. Since then, he developed a new obsession: performing heart operations on children who have no chance to live without them.
- Stephenie Hollyman: Torstveit is a cardiac surgeon who gives children born with severe heart defects every reason to expect a normal life.
- Jeremy Torstveit: Everything's in place in the United States for heart surgery. So what else can I do, you know? I don't build roads. I don't teach school. This was a natural thing for me to do.
- Stephenie Hollyman: At the National Hospital, the waiting list for children with heart defects

numbers over 2,500. Torstveit learned about all of this from Dr. Dudley Halpe, a colleague in Phoenix, who is a native of Sri Lanka.

- Jeremy Torstveit: He encouraged me to come and see if ... if it was possible to operate on the literally thousands of children that were dying of heart disease untreated in this country.
- Stephenie Hollyman: Torstveit usually comes twice a year at his own expense, participating in twenty to thirty operations a week as surgeon or instructor. Most of his time is now devoted to training Sri Lankan doctors in the lifesaving procedures. Three surgeons perform 400 operations a year, free of charge.

Tuesday, 6:00 A.M. This time, one week is all Dr. Torstveit can spare from his busy Arizona practice. A week to travel there, work, and fly back, halfway around the world.

The sun is rising over the Indian Ocean. Never mind that Torstveit has been flying for twentyseven hours now.

- Jeremy Torstvelt: Time to get going. Don't have a lot of time to waste. And I feel fine, so I'm ready to go.
- Stephenie Hollyman: Never mind that for Toratvelt, it's 3:00 A.M., body time. The beleaguered staff wants a few minutes with him, always a morale boest.
- Jeremy Torstveil: Everybody you meet here is ... that I've run into, that I've worked with ... everyone is so genuine that you really miss them when you don't see them. And they are your family, and you want to get back and see them. I came from a family that believed in giving and really giving a lot. We weren't people that gave on Sunday. We normally gave until it hurt. We believed in ... in helping people out. And there's always a way. There's always a way to find a way to help people out. And I think I grew up with that tradition, and I think that I felt that I should do this.

ANSWER KEY

A.b

B. 1. Dr. Torstveit usually makes two trips a year to Sri Lanka. 2. There are now three Sri Lankan doctors who are qualified to perform the surgeries. 3. Doctors in Sri Lanka perform over 400 heart surgeries a year. 4. The surgeries are free of charge. 5. Dr. Torstveit's body feels like it's 3 A.M. because that's the time it is in the U.S.

- C. Individual responses should include curiations on the following:
- 1. In the United States, the surgeries are routine. In Sri Lanka, thousands of children die from heart disease every year. These deaths could be avoided with surgery 2. A colleague from Sri Lanka told him about the problem and encouraged him to go and see what he could do to help. 3. His family had a atrong tradition of giving, even when it wasn't easy to do.

PART 2

PREVIEW

 Ask students How much of an impact do you think Dr. Torstveit's work has on the lives of people who live in Sri Lanka? Do you think his work is worth the effort?

VIEW

Ask students to focus on a different topic each time they view. Some ideas:

- Ask atudents to listen for what Dr. Torstveit considers an ideal patient for the first heart surgery on this trip to Sri Lanka.
- Ask students to listen for how Dr. Torstveit describes how he feels about helping others.
- Write on the board: ripple effect. Ask students to listen for information that will help them define this term.

If you decide to use the optional Activity Worksheet, ask students to read each activity before viewing.

REVIEW

- Ask the following comprehension questions. Play Part 2, or segments of Part 2, again if necessary. (Answers may vary—some possible answers are included here.)
 - What type of patient does Dr. Torstueit consider to be the ideal condidate for the first heart surgery on this trip to Sri Lanka? (a child whose surgery will not be complicated and who can recover quickly)
 - Which do you think Dr. Torstveit considers more important: finding a child who needs the most help or finding a child he can help the most? (a child he can help the most)
 - How long has Nadisha been muiting for heart surgery? (two years)

- How will Nullidus henefit from the surgery? (She will grow up, be able to have children, and have a normal life.)
- Why does Dr. Torstorit consider heart surgery so economical? (Because the child can recover in three or four days—a very short time—yet be fixed (orever.)
- How does Dr. Torstorit describe how he feels about helping others? (He finds it very rewarding that the rewards far outweigh the sacrifice. He thinks you just have to get to work, no matter how overwhelming it might seem.)

EXTENSION

Oral work

- Have students tell the class about a person who volunteers his or her time to help others. They should use personal experience, or do research on the Internet or at the library.
- Pair work. Write Dr. Torstveit's quote on the board: So what else can 1 do, you know? I don't build roads. I don't touck school. This was a natural thing for me to do. Have students discuss with a partner what the natural thing would be for themselves to do if they were going to donate their time to help people.
- Discussion. Ask Do you believe Dr. Torstveit's criteria for choosing a child for heart surgery is appropriate? Why or why not?

Written work

- Have students write a report describing Dr. Torstveit's work and why he has chosen to do it.
- Have students write a conversation between Dr. Torstveit and Dr. Halpe, his colleague from Sri Lanka, at the U.S. hospital where they both work. Dr. Halpe describes the situation in Sri Lanka to Dr. Torstveit.
- Ask students to write a paragraph or two describing either how their family influenced the choices they have made in their lives or what have been the greatest influences on their lives.
- Write on the board: Give a man a fak: you have fad him for roday. Teach a man to fak: and you have fad him for a lifetime. Ask How does this suying apply to Dr. Torstveit's work in Sri Lanka? Have students write a paragraph answering the question.

LANGUAGE NOTE: To dig in can be used to mean to begin working hard.

VIDEO SCRIPT

- Stephonie Hollyman: For the last three days, Torstveit has been trying to find the best candidate for the first surgery on Monday.
- Jeremy Torstvelt: Put her name down there and what you're going to do next to that.
- Stephenis Hollyman: Heart defects often pass detection in Sri Lanka until too late. He looks for a child whose correction won't be complicated, a case that, after surgery, will enjoy a quick transition through intensive care. Torstveit finally finds his candidate, the one child he can help the most. He selects a farmer's daughter who has a hole in her heart. She's called Nadisha.
- Chandama Aramasena: She's a straightforward case. That's why we selected that girl. And she has waited ... waited on the waiting list for two years.
- Stephenie Hollyman: Monday, 8:00 A.M. Dr. Aramasena will perform the operation with Dr. Torstveit assisting. This senior surgeon for the National Hospital trained three years at Oxford University. Nadisha's father carries his precious cargo to the operating theater from ward twenty-five.
- Dr. Perrerat ... now we have the intravenous line in ...
- Jerenty Torstveit: This very simple operation will allow this child to have children, grow up, have a normal life, statistically. And without that, this child would be having significant problems fairly soon. This is a very large defect. This is why heart surgery is so economical in the long run. This little girl spends three or four days recovering, and that's ... and she's fixed forever.
- Chandama Aramasena: If it is all right, go on one. Go to thirty-two, please. Drop the offflow, please, Clamp it off.
- Jeremy Torstveit: We're just making sure there's no air inside the heart. OK, we're going to come off the heart-lung machine now. OK, go ahead.
- Stephenie Hollyman: The hole in Nadisha's heart is fixed. It's almost time to head home.

Jeremy Torstveil: Everything went fine.

- Everything went fine. I truly believe that you can get a ripple effect in reality, a really, truly, tangible ripple effect. And I think you can show other people that this can be done. You know, what I've found here is that this has been rewarding to me beyond measure. This the rewards have been far greater than the sacrifices. Rabbit. Can ... can she smile? The attitude of "Well, you know, it's too much. There's too much to do" never will work. You
- have to just dig in and go. Chris Bury: Since those vacations to Sri Lanka
- began ten years ago, his priority has changed from performing surgery himself to training the doctors and nurses there in his specialty. In so doing, the ripple effect of his gift, his obsession, is that much greater.

ANSWER KEY

A. #

- B. 1. She's been waiting for two years. 2. It will take three or four days. 3. She will be able to grow up, have children, and lead a normal life.
- C. Individual responses should include turiations on the following: A ripple effect is when one person's actions cause others to act, and those peoplest actions cause even more people to act.
- D. Individual responses should include variations on the following: The rewards are greater than the sacrifice. He says that one's actions can have an effect on other people, causing them to help others too. That way more and more people are affected by one person's actions.

UNIT 3 Frightening Experiences

On-the-Street Interviews: I could have died ...

PREVIEW

 Ask students to brainstorm dangerous things people do—for example, rock climbing or racing cars. Write student responses on the board. Then ask Has anyone done any of these things? Why did you do it? Would you do it again?

VIEW

Ask students to focus on a different topic each time they view. Some ideas:

- Ask students to listen for what activity the interviewee was doing in each story.
- Ask students to listen for what made each experience dangerous.
- Ask students to listen for specific details that describe each story.

If you decide to use the optional Activity Worksheet, ask students to read each activity before viewing.

REVIEW

- Ask comprehension questions. Play the video segment again if necessary.
 - What dangerous thing did Catherine and her husband do? (They explored an area in Hawaii where a volcano had just erupted.)
 - What happened to Catherine and her husband? (They watched the volcano while standing on a cliff made of lava. Nothing hit them, but they were very nervous.)
 - How does Catherine describe the experience? (as dangerous but incredible)
 - What dangerous thing did Christine do? (She went skydiving.)
 - What did she think the experience would be like? (She thought it would be fun and exciting; she did not think it was dangerous.)
 - What does go tandem mean when referring to skydiving? (to strap yourself to your instructor and jump out of the plane together)
 - What happened to Christine and her instructor? (They started to spin uncontrollably; they needed to use the reserve parachute; they crashed; the instructor disappeared.)
 - How did Christine feel? (She was in shock.)
 - What dangerous thing did Angelique do? (She jumped onto train tracks to pick up money that had fallen out of her bag.)
 - What happened next? (Two men pulled her up from the tracks before the train came.)
 - What did Angelique learn from this experience? (to shuff her money deep in her bag)

EXTENSION

Oral work

 Pair work: role play. Have students take turns roleplaying the conversation between the interviewer and one of the interviewees. Tell students to include as many details of the story as they can remember.

- · Discussion. Ask:
 - Which of the three experiences do you think was the most dangerous? Why?
 - Who has had a similar experience?
 - Were these dangerous experiences avoidable?
 - Why do you think some people put liamseloes in dangerous situations?
 - Do you ever put yourself in dangerous situations? Why?

Written work

- On the board, write: Which of the people do you think might repeat the dangerous activity? Explain. Have students write a paragraph responding to the question. Then call on students to share their paragraphs with the class.
- Tell students to write about a dangerous experience that they or someone they know has had. Ask them to include as many details as possible.

OOP51 Angelique says that the wind threw her envelope into the train tracks. She means to say that the wind her her envelope onto the train tracks.

VIDEO SCRIPT

Interviewer: Have you ever done anything that was genuinely dangerous? What happened? What were the consequences?

Catherine: OK.

- Interviewen: And how did you feel about it? Was it a positive or a negative experience?
- Catherine: 1.... I did do something that was genuinely dangerous once. I look back at it and I think, yeah I could have died, but the experience was incredible. My husband and I, just before we got married, went to Hawaii and we rented a car and we went out into this area where the volcano had taken out a whole. neighborhood. So we hiked out there at night. There's no lights. It's just black. To the edge of this cliff and watched ... It was incredible. watched the lava just coming out. But we're standing on a cliff that's made of lava, and lava's very unstable and there's no warning. It breaks off. It falls into the ocean. We were, it felt like we were close. You could see the smoke. The sulfur was coming towards us but the ocean kind of, the waves kind of pushed everything up. So it didn't really hit us. I heard, I kept hearing popping noises. I was getting nervous. My husband was definitely

nervous. That's probably the most dangerous thing I've ever done. But it was incredible. Incredible experience.

- Christine: Well, I went ..., I went skydiving a few years ago. I actually did not think it was insane. I did not think that it was dangerous or anything. I went because I thought that it would be fun and exciting and I almost died. I went tandem, so that means that you have to actually strap yourself into your instructor and you jump out of the plane and dive with them. And we were supposed to have a thirty-five second free fall, and which basically means that you, you know, kind of enjoy the fail for thirty-five seconds before you have to release the chute. So when we jumped out of the plane, we started spinning uncontrollably for twenty-eight seconds. After twenty-eight seconds, he released the parachute and we jerked up into the air, and we thought everything was fine, and all of a sudden we started crashing to the ground again at a rapid speed. So he had to use his reserve parachute. So he opened up the reserve parachute just in time for us to go crashing into a comfield, miles from where we were supposed to be. When I finally came to-I didn't pass out or anything, but I think I was just over-stricken with shock-I realized that my instructor was gone, and he was nowhere to be found. So I had to find my way out of the comfield. It felt like it took hours. I don't actually know how long I was in there for, but when I finally found my way out, a Jeep came and found me, and it ended up being people from the sky-diving school.
- Angelique: I was on the subway I was in the subway, and I had picked up my money from work. And so I had my money in a little envelope, and I was walking down on the tracks, and da, da, da, da, da, and a gush of wind came, and it threw my envelope into the train tracks. So against my complete better judgment, and it was a horrible idea, but I jumped down on the tracks, got the envelope, and then had two men pull me up before the train got here. It's a bad mistake. Never, never do it again but I got my sixty dollars so, I don't know. And what I learned was to stuff my money deep in my bag, as opposed to right outside of my bag so it could fall out. But I'm safe 'cause it worked out.

ANSWER KEY

- A. 1. Hawaii 2. died 3. volcano 4. lava 5. nervous 6. incredible
- B. 5, 2, 7, 9, 3, 4, 1, 8, 6
- C. Individual responses should include partitions on the following. Angelique was in the subway, and the wind blow an envelope with money out of her bag and onto the train tracks Against her better nidgment, she jumped on the tracks to get the envelope. Two men pulled her up before the train arrived. She said she would never do such a thing again. The experience taught hor to stuff her money deep in her bag so it doesn't fall out. D: Answer will corry.

UNIT 4 Handling Anger

TV Documentary: Soothing the Savage Beast

PART 1

PREVIEW

 Ask students Do you think that freely expressing your anger is healthy or unhealthy? What do you think is the best way to handle anger—to let it out, or to hold it back?

VIEW

Ask students to focus on a different topic each time they view. Some ideas:

- Write on the board: Jim Girgenti. Ask students to listen for the ways he "lots off steam."
- Write on the board: David Morgan. Ask students to listen for what his business offers its customers and why.
- Write on the board: Brail Bisliman. Ask students to listen for his point of view on the benefits of helping people vent their anger.

If you decide to use the optional Activity Workshoet, ask students to read each activity before viewing.

REVIEW

 Ask the following comprehension questions. Play Part 1, or segments of Part 1, again if necessary.

How does Jim Girgenti let off steam when he's angry? (He yells at other drivers when he's driving and he yells at his family when they make him mad.)

Does he think it's a good way to deal with his unger? (Yes. He doesn't think there's anything wrong with it and that it works for him.)

Where did David Morgan open his una husiness? (In Los Angeles)

What does David Morgan's business offer its customers? (For US\$8.00, they can beat a dummy to vent their anger.) Why? (to reduce their anger and make them feel better)

What does John Stossel think about when he's hitting the dummy? (his boss and his older brother)

What makes Carolyn Amas angry? (driving in traffic, people cutting her off, delays)

- What other methods has Carolyn Amos tried to deal with her anger? (She's tried walking and meditation.) Have they helped? (Yes, but not as much as hitting the dummy.)
- What is Brad Bushman's point of view on the benefits of ladping people vent their anger? (Fie says there's no scientific evidence to support it. He thinks it's bad advice and it's bad for society.)
- Why does he think venting might be bad for society? (Because it makes the person behave more aggressively.)

LANGUAGE NOTES: To hold one's temper, not blow a fuse, and knep one's anger bottled up inside mean to keep oneself from expressing anger.

To vent or let off steam is to express one's anger.

To lose one's temper means to become so angry that one cannot control oneself.

A pressure cooler is a cooking pot with a very tight hid that is designed to use high pressured steam to cook food.

To make believe is to pretend.

To fume at or about something is to be very angry, but to say nothing about it.

When something cuts you up, it means that it causes you a lot of distress.

VIDEO SCRIPT

Charles Gibson: We	have all been told to hold
our temper when	we get angry. Don't blow a
fuse. Of course, w	e're also told we shouldn't
keep our anger bo	ttled up inside. So which is
it? John Stossel for	und some people actually
taking lessons on	how to lose their temper
ar not. We'll let hi	m explain.

John Stossel: Many people believe humans are a lot like pressure cookers, that we need to let off steam sometimes.

- Woman at table: You didn't even say one nice word to them.
- John Stossel: Jim Girgenti believes that:
- Jim Girgenti: Make believe you have someplace to go. Come an!
- John Stossel: Jim and his family live in Philodelphia, where Jim works for an Internet company. A lot of the time, Jim's a good husband and father.

Jim Girgenti: Get up, wise guy.

- John Stossel: But he also spends a lot of time snapping at his wife, Jan, and their two kids.
- Jim Girgenti: Whatever possessed you to do that? Sienna, I think you need to spend some time in your room.
- John Stossel: Jim doesn't think there's anything wrong with his anger. He feels it works for hun.
- Jim Girgenti: And how come you're not out of your uniform yet?
- John Stossel: And many people believe that this
- Jim Girgenti: Hello! You want to stay in your lane?
- John Stusselt ... is healthy. Ex-Marine David Morgan recently opened a new business in Los Angeles dedicated to helping people vent, though not at people. For just eight dollars, customers get to spend a few minutes beating on this dummy.
- David Morgan: This is what this is for, the Intuke, This can be a situation, an incident, a person

John Stossel: I gave it a try. I thought about my boss and my older brother. (I like this.) It was a good workout, but would this reduce anger? Catolyn Amos says it does. She's tried all kinds of other techniques.

Carolyn Amos: I walk and I meditate, and they help. They help get the stress out. But it's nothing like ..., like bitting the dummy. I mean, you just really have to whack something. John Stossel: She says she's always gotten angry

- in traffic, fuming at the delays, screaming at
- people who cut her off, until she did this.
- Carolyn Amos: The anger just wasn't there.
- Brad Bushman: It's a seductive theory. It does make sense. But it's a myth. There's virtually no scientific evidence to support it.
- John Stossel: Brad Bushman's a professor of psychology at Iowa State. He's among a number of social scientists who now believe venting's a bad idea. Any kind of venting is bad, they say—venting at people or even inanimate objects. Sure, they say, it'll make you feel better. But the feeling won't last. It'll just make you more angry the next time. All the advice I hear is that if you're angry, you've got to vent it, or it cats you up.
- Brad Bushman: It's bad advice. It produces harmful effects, It's bad for society.
- John Stossel: Most researchers we talked to agreed with Bushman. And other studies have gotten similar results. But how does that explain the benefits people say they get from venting? I showed our tapes to Dr. Bushman.
- John Lee: Hmm. How's that feel now?

Florence Brown: A lot better.

John Stossel: She feels a lot better.

Brad Bushman: She might feel a lot better, but what's happening here is she's learning how to behave aggressively.

ANSWER KEY

- A 1. Good idea 2. Good idea 3. Good idea 4. Bad idea
- B. 1 c. 2 d 3, a 4 b
- C. Individual responses should include curiations on the following: 1. It offers them a chance to let their anger out by hitting an object while thinking of the poople or situation that makes them angry. 2. He thinks about his bors and his older brother. 3. She has always gotten angry in traffic—for example, when people cut her off. 4. It only helps people for a short time. It teaches people to behave more aggressively, and it doesn't make the anger go away over time.

D. Answers will mary.

PART 2

PREVIEW

 Ask students What effect do you think anger has on family relationships? What do you think would be an effective way to handle too much anger?

VIEW

Ask students to focus on a different topic each time they view. Some ideas:

- Write on the board: operanties and underpenters. Ask students what they think these words might mean (An operanties always lets out his or her anger; an underpenter rarely lets out his or her anger.) Ask students to listen for how experts think each type of person should be treated.
- Write on the board: Ray DiGiuseppe. Ask students to listen for what he thinks the negative effects of overventing anger are.
- Ask students to listen for the advice Ray DiGiuseppe gives Jim Girgenti in anger therapy.

If you decide to use the optional Activity Worksheet, ask students to read each activity before viewing.

REVIEW

- Ask the following comprehension questions. Play Part 2, or segments of Part 2, again if necessary.
 - How do experts think overventers and underventers should be treated differently? (They suggest that overventers need to learn to control their anger, while underventers need to learn to express it more easily.)
 - How does Jim Girgenti feel when he autohes a video of himself with his family? (He feels bad, He wouldn't want someone to talk to him the way he talks to his son.)
 - What's the first thing Ray DiGuseppe tries to show overventers when they begin anger therapy? (He tries to show them the negative effect their anger has on their interpersonal relationships.)
 - According to DiGiuseppe, what are the negative effects on a person's children from overvienting anger? (Overventing doesn't help to get them to behave better.)
 - What advice does DiGiureppe give Jim Girgenti for dealing with his anger when he's driving? (He should change the way he thinks by thinking first about what people might do that would make him angry. That way he can think about how he will respond without anger.)
 - What advice does DiGluseppe give Jim Girgenti for dealing with his anger when he's arguing with his daughter? (When Girgenti's daughter refuses to do something he wants her to do.

DiGluseppe suggests giving her a choice that shows what will happen if she doesn't cooperate.)

- How many anger therapy sessions did Jim Girgenti attend? (four sessions over four weeks)
- What does Girgenti think he learned from attending the anger thempy sessions? (that he should think first before venting his anger)
- At the end of the report, how do the three news reporters say they deal with anger: as overcenters or undercenters? (All three say they hold it in, so they are underventers.)

EXTENSION

Oral work

- Discussion. Ask Do you think venting anger can be useful, or is it better to hold it in? Do you agree or disagree with Brad Bushman's point of view? Ask students to give specific examples to support their point.
- Pair work: role play. Have students role-play that they are customers at David Morgan's business in Los Angeles. They should tell Morgan why they are there and how they feel after hitting the dummy.
- Group work: role play. Have students work in groups to role-play an anger therapy session. One person is the therapist. Students should discuss how they handle anger. The "therapist" should give advice to the overventers and underventers in the group.

Written work

- Ask students to create an advertisement for David Morgan's business. They should tell potential customers what they can do and how it will benefit them.
- Have students write a letter to Jim Girgenti. They should tell him what they think of how he handles his anger and give him advice for controlling it better.
- Have students write two paragraphs describing how they handle their own anger in different social situations: at home, while driving, at work or school, while shopping, etc. Ask them to explain if there is anything they would like to change about how they handle their anger.

LANGUAGE NOTES: To lack of means to choose not to be confrontational.

Connie Chung makes a joke by playing on words at the end of the segment when she says, "I could bash Charlie, but he's no dummy." A dummy is a model of a person, but it also means a stupid person. A stiff can be a person who doesn't pay back money he or she has borrowed or someone who has no personality. It isn't clear which meaning was intended in the video segment.

VIDEO SCRIPT

John Stossel: Well, now some experts on anger say there are different kinds of anger disorders, that there are people who overvent and others who undervent, that these are different problems and therefore they should be treated differently. An underventer like Florence, who's mostly repressed her anger, may benefit from being encouraged to get it out in a safe way. On the other hand, an overventer like Jim, who already vents at the slightest annoyance ...

Jim Girgentic It's green!

John Stossel: . . . needs to learn techniques to control his arger. All the experts say venting at people, especially your family, is a had idea.

Jim Girgenti: Son, I think you need to

- John Stosseh After awhile, as Jim watched himself on our tapes, he started to think that maybe he did have a problem.
- Jim Girgenti: (And how come you're not out of your uniform yet?) I wouldn't want somebody talking to me that way. I've got to learn to back off.

John Stossel: Jim agreed to attend this anger management workshop at the Albert Ellis Institute in New York City. It's run by Ray DiGluseppe, who tries to get people to exchange their angry reactions for something more useful.

Ray DiGiuseppe: So have you done much problem solving?

Jim Girgenti: Not to this point.

John Stossel: Comparative studies have shown that this kind of anger treatment clearly does work for overventers. First, Ray tries to show them how their anger affects their relationships.

Ray DiGiuseppe: The most negative consequence of anger is that it impairs interpersonal relationships, in the long run. In the short run, you get people to do what you want.

John Stossel: Jim, for example, uses his anger to keep his kids under control.

Ray DIGiuseppe: Yelling and screaming at them and embarrassing them isn't really going to solidify the relationship or get them to behave better.

John Stossel: In fact, Ray tells Jim, "Your anger actually keeps you from solving your problems." He asks Jim to try a different approach. "Next time," says Ray, "when driving home, change the way you think about things."

Ray DiGluseppe: Let me expect that they're not going to do what I want, and let me figure out how I'm going to handle the situation.

John Stossel: In the next session he tells Jim, give your daughter a choice.

Jim Girgenti: Either clean it up, or you don't watch TV for a night, two nights. No computer . . . or something along . . .

Ray DiGluseppe: Give her a real consequence. Jim Girgenti: Right.

Ray DiGluseppe: OK, now is there any way that she talks that I could do to be more like her?

Jim Girgenti: You can call me an idiot a couple of times as you're going up the stairs.

Ray DiGiusepper OK, ready? Oh, dad, you're such an idiot. Why don't you let me watch the TV? I'll do it when I'm done. I'll do it later. You know, don't bother me with that, Dad. I'll do it later.

Jim Girgenti: All right. That's it. No TV. Go to your room.

Ray DiGiuseppe: Oh, Dad, you're such an idiot.

Jim Girgenti: That's OK. You still have no TV.

Ray DiGluseppe: How angry did you feel then?

Jim Girgenti: I felt no anger.

Ray DiGiuseppe: Why?

Jim Girgenti: Because I came to the realization that I was not going to accomplish anything by having a verbal battle. I know how to handle the situation.

John Stossel: Jim attended four of these sessions in four weeks. Have they helped?

Jim Girgenti: Absolutely.

John Stossel: What have you learned?

Jim Girgenti: That I should stop and think prior to acting.

John Stossel: You had to go to a workshop to tell you to stop and think?

Jim Girgenti: Well, sometimes you need the outside influence to make you see the light, as it were.

Connie Chung: John Stossel is with us now. Now, if you don't have a dummy to bash ... 1 mean, 1 could bash Charlie, but he's no dununy. What do you do? How do you vent your anger?

John Stossel: Me?

Connie Chung: Yeah.

John Stossel: Like when you called me a stiff this morning on live TV?

Connie Chung: I was teasing, I didn't mean it.

- John Stossel: I just . . . actually I hold it in. I give myself back pain, I think.
- Connie Chung: I hold it in.
- Charles Gibson: As do I. We're three for three on that score.

ANSWER KEY

- A. Individual responses should include variations on the following: Some experts believe that overventers need to learn how to hold their anger in, and that underventors may need to learn to express their anget.
- B. Individual responses should include constitions on the following: He thinks it gets in the way of developing healthy relationships with children.
- C. Individual responses should include curvitions on the following: L expect people to do things that make you angry, but be prepared about how you will respond. Change the way you do things. 2, give her a choice. Don't get angry. Show her that there are consequences for her behavior.

D:.6

E. Ansteins will very.

UNIT 5 Phobias and Superstitions

On-the-Street Interviews: I'm afraid of falling ...

PREVIEW

 Write on the board: Phobias and Superstitions. Have students brainstorm examples and write them on the board. Then invite students to share phobias and superstitions they have. (See Language Notes for definitions of phobia and superstition.)

VIEW

Ask students to focus on a different topic each time they view. Some ideas:

- Ask students to listen for the kind of fear or phobla each interviewee describes.
- Ask students to listen for the interviewees who describe how the fears or phobias affect their actions.
- Ask students to listen for the interviewees who describe how they deal with their foars or phobias.

If you decide to use the optional Activity Worksheet, ask students to read each activity before viewing.

REVIEW

- Ask comprehension questions. Play the video segment again if necessary.
 - What is Drepti's superstition? (She has to wear her socks on the correct feet. If she doesn't, she believes something had will happen.)
 - What does she realize about her belief? (that it is irrational, but she still can't help it)
 - What is Dan afraid of? (closed spaces)
 - What is the scientific term for this phobia? (claustrophobia)
 - What does in avoid? (tight spaces; even going so far as to keep from covering his face and mouth when in bed)
 - What does he lave? (open spaces).
 - What is San's phobia? (She is alraid of water and of drowning.)
 - Why does she get nervous when she is flying? (Because if a plane were to crash when flying over water, she could drown.)
 - What is Christiane afmid of7 (heights, failing from high places)
 - What does she do to deal with her fear? (She makes sure to have things to hold onto and tries not to go to high places.)
 - Why does lan avoid touching doorknobs? (for health reasons)
 - Why does he avoid wolking under ladders? (Because he is superstitious.)

EXTENSION

Oral work

- Discussion. On the board, write the interview question: Do you have any unreasonable fears, phoblas, or superstitions? (See Language Notes.) Have students discuss the interviewees' answers. Then ask:
 - Which people talk about fears and phobias? (Dan, San, and Christiane)

- Which people talk about superstitions? (Deepti and Ian)
- Who has similar fears, phobias, or superstitions to those mentioned in the interviews? How do you deal with them?
- Replay Dan's comments on his claustrophobia. Ask What does Dan do to avoid feeling claustrophobic? (He tries to be in large open spaces.) Have students brainstorm different phobias and discuss what people with these phobias might do to avoid them. For example, a person who has a fear of water prefers to be on land and might prefer to travel by car rather than by boat. Or a person who is afraid of the dark might avoid the dark and sleep with the lights on. Write student ideas on the board. Then invite students to respond to the following question: Do you think it is OK to simply avoid one's fear, or should a person face a fear and try to overcome it?

Written work

- Have students choose one of the following interviewees: Dan, San, or Christiane. Tell them to pretend they are that person and write a letter to a friend asking for advice on how to deal with their phobia. Encourage students to use the information from the interview as well as their own details in the letter. Then have students swap letters and write letters in response.
- Have students write a paragraph describing a fear, phobia, or superstition that they have. They should include its origins, if possible, and what they do to deal with it.

LANGUAGE NOTES: A phobia is a strong, usually unreasonable, fear of something.

A superstition is a belief that some objects or actions are lucky and some are unlucky.

When Dan says not being able to move really freaks him out, he means that it makes him very uncomfortable.

It's not my thing means It's not something I like to do or that I do well.

OOPS! Deepti says I don't know to call it phobia or superstition . . . She means to say I don't know whather to call it a phobia or a superstition.

VIDEO SCRIPT

Interviewen Do you have any unreasonable fears, phobias, or superstitions?

Deepti: Yes, I do have this, I don't know to call it phobia or superstition, but it's with socks. My left sock has to go on my left foot and my right sock has to go on my right foot. I fear that if it gets switched, that my day would go wrong and I would step into a huge mess or something horrible will happen. I learned these things when I was a kid, and there is no reason ... I mean, really rationally, there is no reason to believe in this, but I do because ... I don't know why.

Dan: I have a fear of closed spaces,

claustrophobia. I can't, I don't really know how to surpass it. I have ... I can't even have the blanket or the sheet covering my mouth or nose when I'm in bed. The idea, the sheer idea of being in a very, very tight space and not being able to move, really freaks me out, even when I'm not in that kind of situation. And conversely, I really have a love of large open spaces. I like to be in very large open spaces to sort of counteract all of that.

Sam: I can't think of any off...oh, I do have a fear. I have a fear of water. Even though I can swim, my biggest fear is drowning. I don't know why, I just, you know, I'm always... that's why 1 think why I kind of get nervous when I fly, 'cause we're goring go into the water if we crash, so my biggest fear is drowning. I don't go too far into the ocean, basically.

- Christiane: I am afraid of falling—falling from higher places, from windows, or even from diving boards in the swimming pool. I am not very good with heights. Jumping off or falling down somewhere is a big fear of mine. So I try to always have something to hold onto or places where I don't have to go very much downhill, things like that. I don't like that, going down. It's not my thing.
- Ian: I really don't have... you know, I'm not really too superstitious. I may be conscious not really to touch a lot of doorknobs, but that's, that's more of a health thing than anything else. I'm not really superstitious. I don't walk under ladders. That's something I'm conscious of. I don't walk under a ladder.

Interviewer: So is that for safety or just 'cause it's . . .

Iare No. I'd say that's a superstition. I don't want to walk under a ladder. They always say don't walk under a ladder; it's bad luck. So I don't want bad luck.

ANSWER KEY.

- A 1 b 2 a 3 c 4 e 5 d
- BIblaBbdc5abc
- C. Individual responses should include variations on the following:
 - To deal with her fear of heights, Christiane tries to always have something to hold onto.
 She avoids high places. 2. To deal with her fear of drowning, San doesn't go too far into the ocean. 3. To deal with his claustrophobia, Dan doesn't have a blanket or a sheet covering his mouth or nose when he's in bed; he also avoids tight spaces whenever he can and tries to be in large, open spaces.
- D. Answers will vary.

UNIT 6 Air Travel

TV Documentary: Travelers Beware

PART 1

PREVIEW

 Ask students Why do you think criminals would find it fairly easy to steal people's valuables at airports? In which parts of an airport terminal do you think travelers are most likely to have their things stolen?

VIEW

Ask students to focus on a different topic each time they view. Some ideas:

- Ask students to listen for specific situations the report warns travelers to be careful about.
- Ask students to listen for precautions the report recommends or implies for each situation.
- Ask students to listen for what criminals look for when choosing someone to rob at the airport.

If you decide to use the optional Activity Workshoet, ask students to read each activity before viewing.

REVIEW

 Ask the following comprehension questions. Play Part 1, or segments of Part 1, again if necessary. According to the report, why are airport travelers such easy victims of airport crime? (Airports are noisy and crowded. Passengers are in unfamiliar surroundings and often carrying lots of valuables.)

- Who is Kevin Coffey? (He's a police officer who lectures to corporations on travel security.)
- What specific situations does the report warn travelers to be careful about? (getting out of taxis, standing in line, sitting in airport restaurants, standing at the ticket counter)
- What is a mark? (It's a person whom a criminal has chosen to steal from.)
- Which people in the report are marks? (the woman getting out of the taxi; the reporter, Arnold Diaz; the mary walting in line; the woman in the restaurant)
- What does the woman who is getting out of the taxi do that makes her a mark? (She is dressed nicely, she shows the money in her wallet, and she shows where she puts her wallet.)
- What is Arnold Diaz carrying with him? (a laptop, a wallet, a phone, and airline tickets)
- How much are they all worth to a criminal? (about \$U\$2,000 to \$U\$5,000)
- How does the man waiting in line get distracted? (Sergeant Coffey pretends to be a foreign tourist and asks the man in line for directions.)
- And why does his bag get "stolen"? (Because he's distracted, another man takes the bag.)
- How dats the woman in the restaurant have her bag "stales"? (One man distracts her by pretending to have an accident; the other takes the bag.)
- What did Arnold Diaz do unong at the ticket counter, according to Sergeant Coffey? (He put his bags down and didn't pay attention to them.)
- What precautions does the report suggest for each situation? (Don't show your money or valuables, keep an eye on your bags at all times, be careful about unusual distractions, and keep your bags in front of you and close to you.)

LANGUAGE NOTES: The pick of the litter means having the first choice of a new set of kittens or puppies. In this context, it means there are lots of good opportunities for criminals at the airport.

To rip someone off means to steal from someone.

When Arnold Diaz says that the woman getting out of the taxi would be easy pickings for a pickpocket, he means that it would be very easy for a pickpocket to steal from her.

When the police officer says You've just committed what we call a luggage felony, he doem't mean Diaz committed a crime. He is teasing Diaz by calling it a crime, but he means a big mistake.

The interjection Binge is used to mean Exactly!

CULTURE NOTE: Bingo is a game played in the United States and Canada in which players call out Bingol to Indicate that they have won.

VIDEO SCRIPT

- Arnold Diaz: In a survey, one in ten frequent travelers said they'd been the victim of airport crime. Airports are ideal places for criminals to operate. It's noisy and crowded. Passengens are in unfamiliar surroundings and often carrying lots of valuables. You're not thinking that perhaps you're being watched by professionals waiting for you to let your guard down.
- Kevin Coffey: When the criminal element's out here, they basically have the pick of the litter.
- Arnold Dian Los Angeles police sergeant Kevin Coffey lectures to major corporations on travel security. He showed us how passengers can become marks for the criminals from the moment they arrive at the airport. Let's look right behind us. This woman . . . is she a mark?

Kevin Coffey: Yes.

Arnold Diaz: Why?

Kevin Coffey: You take a look, she's she's coming out of a tool cab.

Arnold Diaz: Right.

- Kevin Coffey: She's smartly dressed. She has her wallet out there. She's going to tip the guy. You can tell now how much money she might have inside her wallet. You know where she puts her wallet. Watch. Her wallet is going to go right into that bag right there. So now if I wanted to rip her off, I know exactly which bag has her wallet.
- Arnold Diaz: Right. She'd be easy pickings for the skilled pickpockets working the airport.

Kevin Coffey: What are you carrying with you?

Arnold Diaz: I've got a laptop.

Kevin Coffey: Inside your attaché?

Arnold Diaz: I've got a . . . my wallet, my phone, my . . .

Kevin Coffey: Airline tickets

Arnold Diaz: Airline tickets.

Kevin Coffey: You're probably carrying on you right now anywhere between \$2,000 and \$5,000, and you don't even realize it.

Arnold Diaz: So I'm a mark?

Kevin Coffey: Of course you are.

Arnold Diaz: But I feel secure because I'm carrying this, so I think there's no way they're going to make off with any of this stuff.

Kevin Coffey: Well, you're secure for the time being. Wait till we get inside, and I'll show you sometimes how you can become victimized right in front of your eyes.

Arnold Diaz: Inside, Coffey changes into street clothes and with his partner, Sergeant Andrew Smith, demonstrates what are known as distraction theffs. First, they choose a mark in this case, a man with an expensive-looking briefcase. Smith moves into position directly behind the unsuspecting victim. Sergeant Coffey, posing as a foreign tourist in need of help, distracts the mark.

Kevin Coffey: Do..., do you know ..., where this

1st passengen No.

Kevin Coffey: Sorry.

- Arnold Diaz: The passenger panics as he turns to find his bag is gone. Look at It again. As Sergeant Coffey diverts the mark's attention, his partner reaches down, grabs the bag, and begins to move away. Coffey continues the distraction until the thief is out of sight. We step in to tell the victim what's happened. He never suspected that lost tourist was setting him up.
- Ist passenger: I was trying to be helpful. I didn't understand what he was asking.
- Arnold Diaz: The criminals are counting on your good nature. Here, a woman is passing time in the airport restaurant waiting for her flight. Sergeant Smith takes a seat at the next table, his eye on the briefcase at her side. Now Coffey moves in to provide the distraction.

Kevin Coffey: Ow! Ah!

Arnold Diaz: His partner steals her bag right from under her—her attention diverted to this poor guy who tripped.

Kevin Coffey: I'm sorry.

2nd passengen Are you OK?

- Kevin Coffey: I'm sorry. I'm fine. Thank you, ma'am. I'm sorry.
- Arnold Diaz: It was some time before she even realized the bag was gone, and we told her what happened.
- 2nd passenger: It worked very well. Very well. Thank you.
- Andrew Smith: Yes. And I'm sorry. No hard feelings.

- Arnold Diaz: On to the ticket counter, where many passengers are too preoccupied to worry about their bags. I have my ticket here. Going to New York.
- Kevin Coffey: OK. You've just committed what we call a luggage felony, and you didn't even realize it. Think about it. You walked up to the ticket counter, and as you reached here, what was the first thing you did?
- Arnold Diaz: I grabbed my ticket, put my bags down.
- Kevin Coffey: Bingo. And as you're conducting this conversation here, somebody picks up this bag and walks away.
- Arnold Diaz: A savvy traveler, he says, will put their laptop or briefcase on the counter and stack their bags where they can keep an eye on them. Everything in front of me where I can see it.

Kevin Coffey: Right.

ANSWER KEY

- A. The following choices should be crossed out: b, d, f
- B. 1. b 2. b 3. b. 4. c
- C. a. Explanations will vary.
- D. Answers will vary

PART 2

PREVIEW

 Ask students What other places at the airport do you think the report might talk about?

VIEW

Ask students to focus on a different topic each time they view. Some ideas:

- Write on the board: the metal detector, the phone banks, and the bathroom. Ask students to listen for the crimes the report warns about in each location.
- Ask students to listen for the advice for travelers that is stated—or implied—by the report for each situation.

If you decide to use the optional Activity Worksheet, ask students to read each activity before viewing.

REVIEW

- * Ask the following comprehension questions. Play
- Part 2, or segments of Part 2, again if necessary. According to the report, how can criminals steal your bags at the metal detector? (Two people walk ahead of you. One creates a distraction and keeps you from going through the metal detector; the other steals your bag on the other side and exits security.)

- What advice does the report give to travelers in this situation? (Make sure no one is in front of you; keep your eye on your bags the whole time they are on the conveyor belt; and if someone gets in front of you, make sure you can see your bags.)
- According to the report, why uright security personnel not notice if someone is stealing your bags? (Because their job is to watch for bombs or weapons, not thirves.)
- What was the bait the police used at the phone banks? (They put two cameras inside a bag. They put a name tag and phone number on it so an honest person could report finding it.)
- What did they do with the bait? (They put it by a phone and left it there unattended.)
- What did the uoman who took the bag do with it? (She put it in a shopping bag and tried to take it on a flight to Los Angeles.)
- What does the report warn travelers about in airport hathrooms? (When a person is sitting on the toilet, a criminal might try to steal his or her bag or purse.)
- What does Sergeant Coffey say many people think when they see people trying to chase criminals who have stolen bags from the hathroom? (that they're crazy, because they're usually not completely dressed)
- What are some airports doing to try and protect travelers in the bathroom? (They have installed a special place for putting a purse or bag that would be difficult for a criminal to reach.)
- What advice does Sergeant Coffey have for tratulers when they are using the airport bathroom? (keep purses and luggage beside you)
- At the end, what general advice does the report have for travelers? (Don't put cameras or jewelry in your luggage, pick up your luggage quickly when you arrive at your destination, and consider wrapping tape around your bags.)

EXTENSION

Oral work

- Group work. Have students work in small groups to prepare and present "news reports" warning travelers about how they may be vulnerable to crime at the airport.
- Pair work: role play. Have students role-play a conversation between an airport traveler and a police officer in which the traveler has just had a bag stolen.
- Discussion. Ask students to think of other travel situations in which they think travelers may be vulnerable to crime (at the bus or train station, at hotels, at tourist attractions, etc.).

Written work

- Ask students to write a report warning travelers about how they may be vulnerable to crime at the airport. They should give advice for how to avoid being a victim.
- Have students write an imaginary letter to a local newspaper, describing a bad travel experience in which they lost their bags. They should warn other travelers how to avoid the experience they had.

LANGUAGE NOTES: A bunch of is a colloquial way to say a lot of.

To stick something on is a colloquial way to say to put something on.

The report uses the words half and nibble to describe the trap set by the police at the phone banks. These words are normally used to talk about fishing, but here they are used to enhance the description of the trap.

A rash of thefts means a series of thefts that occurred within a short time.

To case an areat is to check it carefully for a certain purpose. In this case, the thief is checking the phone bank to see if it is OK to steal the bag.

CULTURE NOTES: Miami, Florida, is in Dade County. The Metro Dade police are the Dade County police.

20/20 is a popular ABC news program in the United States.

VIDEO SCRIPT

- Arnold Diaz: The latest caper of these organized airport thieves is their most brazen distraction theft yet. It's happening right here at the screening stations, where they're stealing laptop computers and other valuable carry-on items right in front of the airport security guards. Here's how it's done. After you've put your bag onto the conveyor belt but before you go through the metal detector, two guys cut in front of you.
- Kevin Coffey: Suspect one, he walks through with no problem. Suspect two, he gets delayed. He has a bunch of change, keys.

Man: Sorry about that.

- Kevin Coffey: Now he delays you from going through. They're very apologetic. Sometimes it's a very attractive woman.
- Arnold Diaz: And now I'm waiting, I'm watching him.

- Kevin Coffey: You've got it. And now, the first suspect—he's gone through, and he's picked up your briefcase, laptop, carry-on bag and turned right around and exited the airport.
- Arnold Diazi By the time a passenger makes it through the screening station to retrieve his bags, it's too late. The luggage is long gone. Well, so what do you do? I mean, everybody's sticking their luggage on. I'm going to stick mine on. What can I do? First of all, the police say, make sure no one's in front of you. Then put your bag on the conveyor belt and don't take your eyes off it.
- Kevin Coffey: As you walked through here, you didn't bother to look back. And as you can see, he was right behind you, and he pulled your machine right out. Or your purse
- Arnold Diaz: And if you're delayed trying to get through the metal detector, stay focused on your bag as it exits the machine. You may be surrounded by security guards, but you're still vulnerable to theft.
- Kevin Coffey: The security station personnel here—they're here to make sure bombs and weapons don't get into the airport.

Arnold Diaz: Not to watch my luggage.

Kevin Coffey: Correct.

- Arnold Diaz: At Miami International Airport, baggage thieves have been working the phone banks.
- Vince Garcia: All right. Basically what we want to do is to duplicate the same scenario that occurs at every airport.
- Arnold Diaz: Undercover detectives from the Metro Dade police have decided to set a trap. They prepare the bait—a bag with two cameras inside, valuable enough to make stealing it a felony. They attach to it a clearly marked name tag with a phone number that rings at the police station in case an honest citizen wants to return it. Today's location, Concourse D. A female officer moves into position.
- Vince Garcia: She's going to make believe she's making a phone call. She's going to hang up the phone, and is going to leave the bag.
- Arnold Dlaz: The bait now in place, the police watch and wait. It takes about forty-five minutes before they get their first nibble. The woman standing to the left on the phone begins eyeing the bag. Lieutenant Pete Casanova believes she's casing the area.

Pete Casanova: And it's common for the distraction thieves and these type of people to go to these phone booths and pretend they're making a phone call and look around. And what they're doing is they're scouting the area also.

- Arnold Diaz: What she doesn't realize is she's looking right at five undercover detectives and 20/20's hidden cameras. She moves her bags a little closer to the bait bag, then signals her partner. They talk briefly, A few seconds later, she makes her move, snatching the balt and walking away with the police bag on her arm. The two suspects waste no time getting on line for a flight to Los Angeles, the stolen bait now hidden inside a shopping bag. As they attempt to board the plane, they're arrested. Police believe the team may also have been responsible for a recent rash of thefts in the men's and women's bathrooms. Yes, the bathrooms are another place where airport criminals could be lurking.
- Kevin Coffey: You're sitting on the stool, and you've got your pants around your ankles, and all of a sudden somebody comes in the stall in front of you.
- Arnold Diaz: Hey, now what do I do? Do you jump up and run after them?
- Kevin Coffey: We've had a few incidents like that, and someone's kind of thought they were crazy people chasing out the hallway, and their underwear is up and their pants are around their ankles. Because it's basically their whole lives are going out this door.
- Arnold Diaz: In women's bathrooms, it's easy for thieves to reach over the door and pull a purse off the hook, which is why some airports are now installing devices like these to keep valuables secure. In general, Coffey says, purses and luggage should be kept beside you in the bathroom and everywhere else at the airport.
- Hugh Downs: There are a few other things you can do to protect yourself. First, don't put cameras or jewelry or other irreplaceable valuables in your luggage. When you arrive at your destination, go directly to the carousel to pick up your luggage. It's not a bad idea to have wrapped some tape around the whole bag to defer unscrupulous baggage handlers.

ANSWER REY

A. Inditidual responses should include curiations on the following: 1. One person goes through the metal detector, and another drops something so you can't go through. The first person takes your bag and exits from airport security.
2. Someone acts like he or she is talking on the phone in order to watch what is happening and to decide when it is safe to steal a bag. 3. When you're sitting on the tollet, someone comes and takes your bag from under the door. You're not able to chase the person.

- B. Individual responses should include variations on the following: 1. Always keep an eye on your bags. Make sure no one is in front of you. Don't go through the metal detector unless your bags are already going through.
 2. Always keep an eye on your bags while you're talking on the phone. 3. Put your bag beside you where it can't be grabbed from under the door. 4. Don't put cameras or jewelry in your luggage. When you arrive at your destination, go immediately to pick up your luggage. Think about wrapping some tape around the whole bag to keep anyone from taking things from inside.
- C. Individual responses should include variations on the following: 1. Because their job is to keep the planes safe, not to keep people from stealing luggage. 2 a bag with two cameras inside 3. They have a special place for purses where a criminal can't grab them. 4. They think that the person is crazy because he or she is shouring and often isn't completely dressed.

D. Anstours will vary.

Strengths and Weaknesses

On-the-Street Interviews: I'm really good at multi-tasking ...

PREVIEW

Call on individual students to name strengths that they have. Write these on the board. Note if any students have similar strengths. Then ask individual students to name their weaknesses and write these on the board. Ask What our you do to overcome your weaknes?

VIEW

Ask students to focus on a different topic each time they view. Some ideas:

- Write on the board: Strengths: Ask students to listen for the strengths the interviewees mention.
- Write on the board: Weaknesses. Ask students to listen for the weaknesses the interviewees minition.

If you decide to use the optional Activity Worksheet, ask students to read each activity before viewing.

REVIEW.

- Ask comprehension questions. Play the video segment again if necessary.
 - What are some of Emma's strengths? (She is very belpful; she works well under pressure; she's good at multi-tasking and getting things done; she deals well with people; she doesn't let her emotions get in the way of her work; and she is good with children.)
 - What is Emma's weakness? (She is sometimes bad at listening.)
 - What are James's strengths and weaknesses? (His strengths include patience and attention to detail; his weaknesses are that he is
 - sometimes a bit too slow and painstaking.) What skills and abilities does Martin have? (He is an amateur photographer.)
 - Does he consider hunself a good photographer? (He says he is working on it.)
 - What does it take to be an excellent photographer? (You have to really work at it; in addition to developing technique, you have to have a vision.)
 - How can a person learn to be a good photographer? (by taking a lot of pictures, going to a lot of exhibits, looking at other photographers' work to get inspired)
 - What are Angelique's strengths? (singing, dancing, and acting)
 - How did she become interested in the arts? (She grew up singing in a church, at school, and in competition, she grew up with art around ber.)
 - What weaknesses does Angelique have? (She's bad at math, cleaning, taking care of her roommate's dog, and keeping in contact with people.)

EXTENSION

Oral work

- Discussion. Replay Emma's description of her strengths and weakness. Ask students:
 - Do you think that Emma has a way with people? Do you think her difficulty listening to others could negatively affect her relationships with people? Hou?
 - Based on Emma's response, what type of job do you think she has?
 - What other kinds of jobs do you think she would be good at? Explain your answer.
- Pair work: role play. Have pairs role-play the conversation between the interviewer and Martin. Tell students to try to include all the information

they discussed. Then have students take turns interviewing each other about a strength or ability they have. Tell them they can use the interviewer's questions below and/or make up their own.

So, how do you learn to ____?

Written work

- Have students write a paragraph describing the strengths and weaknesses of themselves or someone they know. They should provide examples.
- Have students imagine they are Emma's supervisor at work. The supervisor is concerned that Emma has difficulty listening to other people during meetings. Tell students to write an e-mail to Emma pointing out this weakness and offering her suggestions on how to overcome it. Tell students to use information from the interview to help them. Encourage them to keep the tone of the e-mail friendly and helpful.

LANGUAGE NOTES: Multi-tasking means doing many different things at one time.

To get find up means to get passionate about something.

Painstaking means very careful and meticulous.

OOP5! Angelique says ... so I'm a singer and dance and theater ... She means to say that she is a singer, a dancer, and an actress.

James says Wooknesses might be sometimes a little bit too slow and painstaking. He means to say My weaknesses might be <u>that Lam</u> sometimes a little bit too slow mid painstaking.

Martin says ... if you want to be very good and excellent photographer ... He means to say ... if you want to be a very good and excellent photographer ...

VIDEO SCRIPT

- Interviewer: Tell us a little bit about some of your strengths, your talents, your abilities.
- Emma: I'm very helpful. I believe I work really well under pressure. Sometimes when I'm working, the phones are ringing and somebody wants a copy of this, so I'm really good at multi-tasking and getting things done, and just handling people and the way they speak to me. And sometimes it's not nice, but you know, you take it, and I think I'm good at holding back how I feel so that I can get the

job done. What else am I good at? I'm good at taking care of people's kids. Like children, I love being around children and they love being around me. And I enjoy doing that.

- Emma: What am I bad at? I'm bad at listening sometimes. That's not really good, but I tend to go on and the person that's talking with me sometimes, and I'm just not paying attention. And it's because sometimes I get so fired up, and I have a point, and I just, I just look right past what they're saying, and that's not a good thing. I like to ... like, let's say, we're having a conversation, sometimes I'll just cut them off. That's not good.
- James: Probably patience and attention to detail are my strengths. Weaknesses might be sometimes a little bit too slow and painstaking.
- Interviewer: You know, I want to ask you about some skills or abilities you might have. I hear you're a photographer. Is that true?
- Martin: Yes, I'm an amateur photographer.
- Interviewer: And are you good at it?
- Martin: I'm working on it.
- Interviewer: Is it hard?
- Martin: Depends. You can get to a cortain level, but if you want to be very good and excellent photographer, then you really need to work on it. It's not just, you know, techniques. You also need to have a vision, also.
- Interviewen: So how do you learn to be a good photographer?
- Martin: I think you have to take a lot of pictures, and you have to go to a lot of exhibits, look at other photographers' work. That might inspire you, and I think that's actually very important.
- Angelique: Well, I grew up singing in the church and at school and in competition so I'm a singer and dance and theater and all those things and art as well. But . . . yeah, probably just those. Probably just the whole artistic thing. I mean, my mother's an artist so it's kind of always been around me.

I am bad at math. I'm bad at cleaning, I'm bad at tons of things. I'm bad at taking care of my roommate's dog, very bad at that. I'm bad at keeping in contact with people I should keep in contact with, but it's just. I mean, just silly things like that.

ANSWER KEY

- A. I. Angelique 2. Emma 3. James 4. Emma 5. Martin 6. Angelique 7. James 8. Angelique
- B. Individual responses should include variations on the following:

Strengths: Emma is very helpful. She works well under pressure and is good at multitasking and getting things done. She deals well with people and doesn't let her emotions get in the way of her work. She is very good with children.

Weaknesses: Emma is sometimes bad at listening. She often doesn't pay attention to what another person is saying to her, and she cuts people off in conversation.

C. Individual responses should include variations on the following:

Martin explains that to be a good photographer you have to really work at it. Not only do you have to learn techniques, but you also have to have a vision. He says that you learn to be a good photographer by taking a lot of pictures, attending exhibits, and looking at other photographers' work for inspiration.

D. Answers will pary.

UNIT 8 Humor

TV Documentary: Clowns

PART 1

PREVIEW

 Ask students Who are some people you think are very funny? Why do they make you laugh? Do you think clowns are funny? Why ar why not?

VIEW

Ask students to focus on a different topic each time they view. Some ideas:

- Ask students to pay attention to the clown mheanal. What are the clowns trying to accomplish? What's working and what's not working?
- Ask students to listen for how the audience plays an important role for clowns.

If you decide to use the optional Activity Worksheet, ask students to read each activity before viewing.

REVIEW

- Ask the following comprehension questions. Play Part 1, or segments of Part 1, again if necessary.
 - What helps Glen Herey develop his clown character? (He bases his character on his real personality in order to connect with his audience.)
 - How does an audience help a clown in his performance? (The audience lets the clown know whether or not the act is funny. The communication between the clown and the audience helps the clown to be funny.)
 - How much time do these clowns put in to develop and rehearse their act? (They rehearse for a month before the show.)
 - What do they think the audience will find formy about the act they are rehearsing? (They are whistling a tune, but it is very difficult to whistle and eat a cracker at the same time.)
 - What does the clown coach suggest to make the act work better? (He suggests not chewing the cracker right away and using his teeth instead of his tongue. Later he also suggests using a larger cracker.)
 - What are some of the difficulties in developing the act? (The cracker is small and will be difficult for the audience to see clearly. The clowns don't know if the audience will think it's funny. During the rehearsal, none of the other people are laughing.)
 - How many times will the clowns possibly perform this act in front of an audience? (Perhaps more than four hundred times.)

LANGUAGE NOTES: A newbir is an informal word that describes someone who is new at doing something.

To go after something is to try to achieve something.

Petrifiel means extremely frightened.

To get in touch with something is to try and experience and understand something.

Brutal is sometimes used to mean very difficult.

To fly by the seat of one's pants means to try doing something without a clear idea of how to do it.

A gig is an informal expression for a paid performance.

The expression that something in't going to read means that it won't be understood.

CULTURE NOTE: A circus is a traveling group of entertainers that usually includes acrobats, animal acts, and clowns. Traditionally a circus has one or more circular "rings," or performance spaces, in which the entertainers perform their acts. In North America, the "three-ring" circus was common, in which three different acts were performed at once.

VIDEO 5CRIPT

Glen Heroy: My name is Glen Heroy, and Lam from New York City, New York. Lam a newbie to the circuis. I've been performing my whole life since I was four. But this is something I secretly have always wanted, but never went after. And I'm scared to death. I'm petrified. I try to find my clown from the inside out. It's just totally getting in touch with the inner core of who you are and speeding it up to a huge degree. Hopefully it'll ring true to the audience if it's coming from a place of honesty.Where's my audience?

Young Clown: Let's do it.

- Coach: The process of putting material together can be really fun, without a doubt, but uh there's nothing more pathetic than uh clowns rehearsing without uh costume, makeup, and an audience.
- Young Clown: You don't know if you're funny or not unless the audience tells you. As a clown, as . . . as a writer, you don't know if anything's working until you put it in front of people.
- Clown Coach: Urn let's just work that moment ... And you're overplaying a little bit. Just put it ... put it in his mouth and leave it there, because as soon as you put it in your mouth, the saliva starts working on it. So you want it as dry as possible, if you know what I mean.
- Glen Heroy: Clowns spend a lot of time in secrecy. We like to plot and plan. We like to create and then show.
- Clown Coach: OK. Uh um it's getting there. I think you can chew way later. You could

Young Clown: Really?

Clown Coach: Youh! Absolutely, and when you chew, just use . . . try to use your teeth and not your tongue . . . I'm no longer surprised when things that I think are unbelievably funny get no response.

Director: This is amplified?

- Clown Coach: We'll rehearse this show for one month with no audience, and it's it becomes brutal for a clown because you you cannot entertain the table of those people who know you extremely well, and they're not smiling or laughing. Their job is, "OK, we're timing you now ...,"
- Young Clown: Clowning acts are very carefully structured but because you have this relationship with the audience, this communication with the audience, anything can happen, and anything will happen.

Clown Coach: So we're good.

Woman: Again.

Clown Coach: The clowns, we're out there flying by the seat of our pants essentially, making best guesses for an entire month.

Director: Thank you for getting this stuff here.

- Clown Coach: Sometimes it gels very quickly, and we're right. And we put it out in front of the first audience and the four hundreslih audience because you have to be successful for
- all of those audiences. And uh my job is to use the pressure that comes with that, um, to get better and to ... and to work fast because it's embarrassing to go out there and it not work, but it's part of the gig.... So I think the cracker's too small. That's my feeling. It's really cute, but it's like ... something this big.
- Director: Unless we're gonna . . . Do I want to have a cracker? It's not going to read. I just don't think it's gonna read.

Clown Coach: OK. Let's move on.

ANSWER KEY.

- A. The following should be crossed out: a, c, e,
- 8. 1. if you're funny or not unless the audience tells you. 2. As a clown. 3. you don't know if anything's working until you put it in front of people. 4. surprised when things that I think are unbelievably furny get no response. 5. because you have this relationship with the 6. communication with the audience, anything can happen. 7. anything will happen.
- C. 2. The audience won't be able to see the cracker and understand what's happening.

PART 2

PREVIEW

 Ask students, What kind of person do you think chooses to become a closon? Do you think closurs are generally happy or unhappy people? Explain your answer.

VIEW

Ask students to focus on a different topic each time they view. Some ideas:

- Ask students to listen for how the speakers describe what most people think about clowns.
- Ask students to listen for what the speakers say about the emotions and personalities of clowns.

If you decide to use the optional Activity Worksheet, ask students to read each activity before viewing.

REVIEW

 Ask the following comprehension questions. Play Part 2, or segments of Part 2, again if necessary.

- Why does the woman give the example about bankers in order to comment on cloums? (She is trying to say that clowns are just like anyone else from any other profession.)
- According to one of the speakers, how are closes different from actors and comedians? (He says that actors and comedians play other people, while clowns play themselves.)
- When one speaker says that clowns work against the rules of culture, what do you think he means? (He probably means that clowrs do unexpected things that we normally would not do or be allowed to do. That's why we find them furny.)
- When one speaker describes his clown act as "If's me times ten," what do you think he means? (He means that he uses his own personality and emotion in his clown character, but in very exaggerated form.)
- Why might a clown want to leave the "negative parts" of who he or she is at home? (A clown might not want to include parts of his or her personality that are not so nice or not so furny.)
- When one speaker describes a clown going "waka waka waka," what do you think he means? (He probably means that some clowns just focus on being silly and don't have developed personalities.)
- When one speaker says that clowns are "not supposed to be regular people," what do you think he mems? (He probably means that most people expect clowns to just be silly and make people laugh. If a clown has a fully developed personality, it surprises most people.)
- What's the difference between being a clown from the inside out and being one from the outside in? (From the inside out means using one's personality and real nature to develop the clown's personality and humor. From the outside in means only using costumes and makeup to make a clown furmy.)

EXTENSION

Oral Work

- Discussion. Ask students if the video segments changed their views about clowns in any way. Have them say which clown they found the most interesting or funny and why.
- Group work. Have small groups of students create a clown act. Then they can describe it or act it out for the class.
- Pair work. Have pairs of students make a list of funny actors and comedians they are familiar with. They should analyze why each is funny.

Written work

- Have students write a letter to Glen Heroy about the act with the cracker from Part 1. They should make suggestions for how to improve the act.
- Ask students to develop a clown character based on their own personalities and describe it in writing.
- Have students identify a funny character from TV or the movies and describe what makes that character funny.

LANGUAGE NOTES: Saying you don't buy an idea means you don't agree with it or believe it.

Sometimes people use thing to mean an idea, as in the sad clown thing.

The expression writ large means bigger than normal.

To be just oneself means to act naturally.

Neurotic means anxious or fearful.

A nerd is someone who doesn't fit in with most people socially.

To touch someone can mean to connect emotionally with that person.

To identify with someone means to share or understand that person's feelings.

To be bitter means to have resentments or angry feelings about the past.

To be mean means to be cruel or not kind to others.

To have an outlet for something means to have a way or place to express certain feelings.

Suspenders are a type of clothing accessory, worn over the shoulders, that hold up pants (worn instead of a belt).

CULTURE NOTES: The character of the sad clown was most famously portrayed in the Italian opera Il Pagliacci, in which a clown discovers that his wife is seeing another man.

In North America, parents often hire clowns to blow up and twist balloons into animal shapes at their children's parties.

VIDEO SCRIPT

- Female Clown: The notion that clowns are happy on the outside and sad on the inside is kind of silly because that's like saying all bankers are happy on the outside and sad on the inside. It really varies from person to person.
- Male Clown 1: I can see you have never dealt with clowns.

- Male Clown 2: 1 don't buy the "sad clown" thing. Clowns are complete human beings. They have all the emotions of the human being, but they're writ large. They work against the rules of the culture. They are people that we laugh at and they are people that are necessary for our survival because the rules don't always work.
- Male Clown 3: The difference between a clown and an actor: an actor plays a character or even a comedian can play a character, but a clown is just himself.
- Male Clown & My clown, when you see me in the ring, it's me times ten, do you know? So I'm this neurotic little nerd who's shy around women. That's my clown because that's who I am.
- Male Clown 5: It's taking some of the aspects that are me and leaving some of the more negative parts of who I am at home, because they're not so entertaining.
- Male Clown 2: Clowns have to have all the human emotions in order to be effective, in order to touch us, in order that we identify with them. They're human beings.
- Director: Do I want the guy in front of me going "waka waka waka!" or do I want the guy in front of nue to be real?
- Male Clown 6: Clowns are not supposed to be regular people . . . Clowns are not supposed to be angry. Clowns are not to be bitter. And everybody is bitter sometimes.
- Glen Heroy: I have a really mean clown character who I didn't pack for this event (laughs), but he's really mean . . . and scary. It's nice to have an outlet for him, you know? ... Often clowning gets perceived as becoming a clown from the outside in. You can put on a big ridiculous wig and, "Oh my God-look at these suspenders!" and "Hey, these pants are really baggy! Hey, I'm a clown! Let me twist some balloons?" And I try to find my clown from the inside out, where the truer and more vulnerable and more honest I can be, to experience something as a total innocent, where if I'm angry, I'm really angry, and if I'm hurt, I'm really hurt. It's just totally getting in touch with the inner core of who you really are and speeding it up to a huge degree.

ANSWER KEY

A. b.

B. 1. clowns are happy on the outside 2 sail on the inside is kind of silly 3 that's like saying all bankers are happy on the outside and sail on the inside 4, from person to person 5. The difference between 6, an actor plays a character 7, can play a character 8, a clown is just himself 9, that are me 10, leaving some of the more negative parts of who I am 11, they're not so entertaining 12, are not supposed to be regular people 13, are not supposed to be angry 14, are not to be 15, everybody is bitter sometimes

- C Individual responses should include a pariation on the following. Developing a clown character from the inside out is about taking one's own personality and emotions and bringing that out in the clown character. Developing a clown character from the outside in is focusing on how the clown looks, such as wearing furmy clothes and make-up.
- D. Answeri will vary.

New Technologies

On-the-Street Interviews: The problem's not technology

PREVIEW

* Ask students What are some examples of popular everyday technologies? (for example, the Internet, cell phones) What are some ways in which these technologies have had a negative impact on modern life?

VIEW

Ask students to focus on a different topic each time they view. Some ideas:

- Ask students to listen for which interviewees have a positive view about technology and which ones have a negative view.
- Write on the board: Advantages. Ask students to listen for the specific advantages of technology that interviewees mention.
- Write on the board: Disadvantages. Ask students to listen for the specific disadvantages of technology that interviewees mention.

If you decide to use the optional Activity Worksheet, ask students to read each activity before viewing.

REVIEW

- Ask comprehension questions. Play the video segment again if necessary.
 - What annoys Rita about cell phones? (that there are people who are constantly talking on cell

phones; that they allow cell phones to interrupt whatever they're doing)

- Does she think cell phones have any advantages? (Yes. She says that they're good for some professions and are handy.)
- What does Mauro say about the impact technology has had an modern life? (He thinks the problem is not with the technology, but with the people who use it.)
- What does Stephan think are advantages to the Internet? (It's a great source for gathering, news and information: It's a way to communicate with other people.)
- What does Stephan think is the disadvantage? (The Internet can start to replace human contact.)
- According to Lisa, what is the advantage of the Internet? (easy access to things)
- What does Liss say about children using the Internet? (that they still should learn how to find information the traditional way, in encyclopedias and in dictionaries)
- How has the Internet helped Matt the most? (with directions)
- Does he find the directions provided online vehicite? (primarily, yes)

EXTENSION

Oral work

- Discussion. Replay Rita's complaint about cell phones. Ask:
 - What do you think Rita uses a cell phone for? Do you agree that a cell phone should not interrupt life as much as it does?
 - Which professions do you think Rita is referring to when she says cell phones are good for people in some professions?
- Discussion. Have students respond to Stephan's comments about the loss of human contact that happens because of the Internet. Invite them to give examples from their own lives or those of people they know to comment on Stephan's point of view. Then ask Does anyone think that there are situations when less human contact is a good thing? Explain your answers.

Written work

• Focus on Mauro's answer to the question In what nows have everyday technologies had a negative impact on modern life? Replay his answer or write it on the board: The problem's net technology. The problem is the paragraph interpreting Mauro's statement. Tell them to give examples of problematic ways in which people use technologies, referring to the other interviewees' comments (e.g., Rita's and Stephan's) and /or their own ideas.

- Have students write two paragraphs giving their own opinions of new technology. The first paragraph should describe what they think are advantages. The second paragraph should describe disadvantages. Students should provide examples from their own experience or that of others.
- Write the interview question on the board: Everyone agrees that newer everyday technologies, such as cell phone and computers and others, have had great impact on modern life. In what mays have they had a negative impact on modern life? Have students work in pairs to write a paragraph summarizing all five interviewees' views on this topic. Tell students to focus only on the negative impact technology has had.

LANGUAGE NOTES: When Rita says The one thing that really gets me going she means the one thing that really annoys be:

To get back to someone is to call them back later.

To go ourrhoard with something is to do it too much or more than is acceptable

A landline is a line of communication on land, for example—a telephone plugged into the wall, as opposed to a cell phone.

To suck you in means to make you so interested or entranced that it is difficult to get away.

OOPSI Lisa says So I think there's advantages and disadvantages. She means to say So I think there are advantages and disadvantages.

VIDEO SCRIPT

- Interviewer: Everyone agrees that newer everyday technologies, such as cell phone and computers and others, have had great impact on modern life. In what ways have they had a negative impact on modern life?
- Rita: The one thing that really gets me going, and I have a cell phone, are the people who walk with cell phones attached to their ears. People who will interrupt a conversation to talk on their cell phone. I can't think of anything so, so important that you need to interrupt a conversation with a friend, that you need to interrupt a walk through a beautiful park, that you need to interrupt any part of life at all, with a cell phone. I mean there's always a time when you can get back to someone, when they don't need to talk to you right then and there. We survived for many years with just landlines, and I think a cell phone is an

advantage, of course, for people in some professions, and they're handy things to use, but I really feel that people have gone overboard with the whole technology thing.

- Mauro: The problem's not technology. The problem is the people that use technology.
- Stephan: I have quite a few friends who spend a lot of time on the internet, and I've done that myself and I still do. I find it to be a great source of news gathering and information and a way to communicate with others. But I think If you're not careful, it can really suck you in. You can spend a lot of time just chatting with people you know or people you don't know, you'd like to meet. But then this sort of meeting takes place on the Internet. And this is sort of a loss of human contact that happens. You meet a lot of new people, but it's not in sort of a real-life situation. And a lot of people stop going out as much, stop enjoying a nice day, stop enjoying a nice dinner with friends. just because it's easier to sit on your couch and not have to shower and not have to wear nice. clothes and interact with people in life. So I feel that it has taken away, the Internet has taken away from human interactions.
- Lisa: Pretty much I think that new technology is a good thing. I think that it's up to the individual as to how they deal with it. For instance, like the Internet is great because you have easy access to things, but I also think that kids should still find information in encyclopedias and look things up in dictionaries and things like that. So I think there's advantages and disadvantages, but you just need to know how to kind of use a little bit of both.
- Matt: Technology has definitely been beneficial for at least my generation. It's at least helped me not get lost as much. If you are able to surf the web and get information, you can find directions on how to get almost anywhere. And primarily it's reliable, however sometimes they will mention a street that no longer exists, but it's been a great tool to help make your time easier and not get lost.

ANSWER KEY

- A1c2a3d4b
- B. 1. Faise 2. Faise 3. True 4. Faise 5. Faise 6. True 7. Faise
- C. Individual responses should include variations on the following:

Rita complains about people who constantly talk on cell phones. It annoys her when people interrupt something to talk on the cell phone. She feels you can always call someone back.

D. Individual responses should include variations on the following:

Adminiages: The Internet is a great source for gathering news and information. It's a way to communicate with other people.

Disadvantages: The Internet can start to replace human contact. People stop going out as much, choosing instead to chat with people online: People meet people online more than in real-life situations.

E. Answers will vary.

Global Issues

TV Documentary: The Ndoki Rain Forest

PART 1

PREVIEW

 Ask students Who known what a "rain forest" is? What do you know about rain forests? What countries do you know of that have rain forests? Do you know of any problems that rain forests face? Do you think rain forests are worth protecting?

VIEW

Ask students to focus on a different topic each time they view. Some ideas:

- Ask students to listen for the ways the Ndoki Rain Forest is unique compared to other places.
- Ask students to listen for what Michael Fay is doing in the Ndoki Rain Forest.
- Ask students to listen for why poachers hunt wildlife in the Ndoki Rain Forest and what conservationists want to do about it.

If you decide to use the optional Activity Worksheet, ask students to read each activity before viewing.

REVIEW

- Ask the following comprehension questions. Play Part 1, or segments of Part 1, again if necessary.
 - What is unique about the Ndoki Rain Forest? (It's been untouched by human hands, there are animals and plants that have disappeared

from the rest of the planet, the trees grow very tall, and the butterflies are as big as birds.)

- How long has Michael Fay been exploring the Ndeki Rain Forest? (eleven years)
- Where is he from? (He's from the United States, New Jersey.)
- What is Michael Fay doing in the Ndoki Rain Forest? (He's trying to protect it and the animals that live in it. He's helping to turn it into a national preserve.)
- Who is he working with to protect the forms? (He's working with Congo's government and the Wildlife Conservation Society.)
- Why do poachers hunt wildlife there? (It provides income and food.)

What do conservationists hope to do about poaching there? (They want to cut it back, but they don't think it can be completely stopped.)

- What percentage of Congo's wildlife in being killed each year by hunters? (about ten percent)
- What other danger is there to Congo's wildlife? (Loss of their environment. The rain forests are disappearing.)

I LANGUAGE NOTE: Posching is illegal hunting.

VIDEO SCRIPT

- Sam Donaldson: Now, we here at PrimeTime have watched John Quinones go to many exotic locations over the years. But we, and you, have never seen anything quite like this. It's the story of one man devoting his life to preserving the way his fragile fellow creatures live theirs in a land half a world away—a unique and beautiful place on the African continent which humans have yet to plunder.
- John Quinones: It is a jungle so remote that parts of it have never been seen by human eyes. Deep in the northern Congo, an enchanted world where butterflies grow as large as birds and trees rise as tall as buildings—a land where time has stood still. It's called Ndoki the world's last virgin rain forest, a million acres untouched by humanity. A Noah's ark, where animals and plants that have disappeared from the rest of the planet remain undisturbed.

No one knows this hidden world better than Michael Fay, a forty-year-old American from New Jersey. He's been exploring this malariainfested jungle step-by-stop for eleven years, often wearing nothing more than a pair of shorts and sandals. So what's a nice guy from New Jersey doing here? Michael Fay: Hiding ... Four leopard skins

- John Quinones: Perhaps, but he's also trying to stop the widespread slaughter of endangered species, defending the jungle against wellarmed poachers.
- Michael Fay: This elephant gun has probably killed hundreds of elephants over the years.
- John Quinones: It's all part of his mission for the New York-based Wildlife Conservation Society. Working with Congo's government, Fay and a team of his colleagues are turning Ndoki into a national preserve.
- Sam Donaldson: In a remote jungle deep in the northern Congo, correspondent John Quinones already has been given a personal guide to its breathtaking beauty. But he's about to encounter the dark side of a peaceable kingdom.
- John Quinones: You're on a deadly safari in the heart of Africa. These hunters are tracking chimpanzoe just outside the limits of the Ndoki forest. Be warned that the following scenes are very graphic. The target is hit, It's an adult male. The body parts are taken to market and sold to local butchers as wild game or bushmeat. It provides income to hunters and the families who depend on them. This demand for bushmeat is strong, and though it's illegal, conservationists know that the trade can't be shut down completely. By some estimates, up to 10 percent of Congo's wildlife is being slaughtered every year, including some of Africa's most endangered. species, like this baby lowland gorilla found dead in a suitcase. This one is still alive. rescued while on its way to the bushmeat market. But even if the fight to cut back on the hushmeat trade is won, conservationists know that the animals cannot survive without the rain forest. And every day, there is less and less of it. For Michael Fay, saving this forest is not just a battle, it's a war.

ANSWER KEY

- A. Individual responses may include nariations on the following: It has been left undisturbed by humans. Some parts have never oven been seen by humans. It contains animals and plants not seen in other places.
- B. I. True. 2. False. He's been exploring it for eleven years. 3. False. Poaching or hunting has been killing them. 4. False. He's been working with Congo's government and the Wildlife Conservation Society. 5. False. They

don't think it's possible. 5. Ealse. Up to 10 percent is being killed.

- C. Individual responses may include variations on the following: 1. They are hunting them for food and to make a living. 2. Ndoki's wildlife need the rain forest to survive, and the rain forest is disappearing.
- D. 1. have never been seen by human eyes 2. grow as large as birds and trees rise as tall as buildings 3, time has stood still 4. untouched by humanity 5, animals and plants that have disappeared from the rest of the planet remain undisturbed
- E. Answers will oury.

PART 2

PREVIEW

* Ask students Do you think the work Michael Fay is doing is important? Do you think it's more important for the Ndoki Rain Forest to be sayed as a preserve or to be used as a source of income and food for people?

VIEW

Ask students to focus on a different topic each time they view. Some ideas:

- Ask students to listen for what dangers to wildlife the report mentions.
- Ask students to listen for what argument Michael Fay makes for why logging should not be allowed in the Ndoki Rain Forest.
- Ask students to listen for why elephants are being hunted in the Ndoki Rain Forest and why it is illegal to do so.

If you decide to use the optional Activity Worksheet, ask students to read each activity before viewing.

REVIEW

- Ask the following comprehension questions. Play Part 2, or segments of Part 2, again if necessary.
 - What specific dangers to wildlife does this part of the report talk about? (logging and poaching)
 - Who is cutting down huge numbers of trees in Congo's forests? (logging companies) What for? (to export wood to other countries)
 - How much money does Michael Fay think the tree is worth? (about US\$10,000)
 - How old does Michael Fay think many trees in the forest an? (over a thousand years old)
 - How much time would it take to cut this tree down? (about twenty minutes)
 - What do they see from the airplane? (elephanis that have been killed by poachers)

languagedownload.ir

- How many dead elephants do they count in all? (about 500)
- Where are the biggest markets for ivory from these elephants? (Europe and Japan)
- Why is hunting elephants considered illegal in Cango? (Because Congo signed an agreement in 1989 with ninety-nine other countries banning the ivory trade.)
- Who is buying the ivory sold in markets in Brazzaville, the capital of Congo? (mainly European tourists)
- How much money does Michael Fay say it would cost to protect the Ndoki Rain Forest? (six hundred thousand dollars a year)
- What percentage of the world's rain forests have already disappeared? (about 85 percent)

EXTENSION

Oral work

- Group work. Divide the class into two groups. Assign one group to argue for conserving the Ndoki Rain Forest: assign the other to argue for further development. Then have the class debate the issue.
- Discussion. Discuss how local economic needs might be balanced with the need to conserve natural resources. Ask students to consider, for example, what Congo might do to reduce poaching in the Ndoki Rain Forest while still meeting the needs of the local people for food and income.

Written work

- Have students choose a natural place in your country that some people want to develop and others want to conserve. Ask them to write a couple of paragraphs developing arguments for one of those positions.
- Have students write a letter to Michael Fay praising or criticizing his work in the Ndoki Rain Forest.
- Ask students to write a paragraph or two on their own ideas for what can or should be done (or not done) about posching or logging in the Ndoki Rain Forest.

LANGUAGE NOTES: Dismini up is a colloquial way to say divided between two or more people or organizations.

The expression You're talking ... is used colloquially to mean I'm going to estimate

Whitching is a colloquial way to say killing or cutting down.

VIDEO SCRIPT

John Quinones: For Michael Fay, saving this forest is not just a battle, it's a war.

- Michael Fay: Most of the large blocks of forest in Africa have been divvied up in the last twenty years to logging companies. They have just been invading the forest at an unbelievable rate.
- John Quinones: Last year, French logging comparies cut down 200,000 trees in this part of Congo. The product—mahogany and plywood, most of it for export.
- Michael Fay: Let's just have one place on earth where, you know, we're not thinking about how much money we're going to make off of it. Let's just say, you know, this is an amazing place, and it's the last one left, so let's save it at any cost.
- John Quinones: This is what ... a couple of hundred feet tall?
- Michael Fay: Yeah. It's probably ..., yeah about 200 feet.
- John Quinones: How much money is there in this?
- Michael Fay: You're talking about \$10,000 on the open market for this tree. Not bad.

John Quinones: How old is this tree, do you think?

- Michael Fay: Well, nobody really knows the ages of these trees. And we've had some dates that have been over 1,000 years old. So, you know, a tree that takes 1,000 years to grow takes twenty minutes to cut down.
- John Quinones: With the vigilance of a hawk, he watches over hundreds of miles of forest and its wildlife.
- Michael Fay: I can see some buffalo down in the river there. And I don't see any elephants.
- John Quinones: We pass over a clearing where elephants normally gather, but today, there is something terribly wrong here.
- Michael Fay: There's two of them here.
- John Quinones: There's an elephant every ten feet.
- Michael Fay: The farther you walk, the more you see. They're everywhere. This place is just littered with carcasses.
- John Quinones: The killers are a local network of ivory poachers who ambush the elephants with powerful anumunition, remove their tusks, and then sell the ivory in bulk to Europe and Japan. This was a small elephant.

- Michael Fay: Yeah, very small. Which means that they're not being selective out here. It means they're just whacking any clephant they see.
- John Quinones: This random slaughter of elephants, Africa's largest endangered mammal, was supposed to have ended in 1989. That was the year Congo joined ninetynine other countries in banning the ivory trade. Within minutes, we count nearly 300 sets of remains—the biggest elephant killing field ever found. In the capital, Brazzaville, a few days later, we find markets teeming with tvory sold right out in the open. It's real ivory?

Merchant: Yeah.

John Quinones: Real? Not plastic?

Merchant: No.

- John Quinones: Most of the customers here, we are told, are foreign tourists, mainly from Europe. Without the protection of conservationists, Ndoki would surely die. But the work of Fay and his team depends on funding, which is always uncertain.
- Michael Fay: Six hundred thousand dollars a year to save, in my opinion, the last great wilderness in tropical Africa. And you know, we can't come up with the money? And that's ... that's crazy. It's insane. It's just ... it's unbelievable.
- John Quinones: Eighty-five percent of the rain foreats that once covered the planet have now disappeared. The world cannot afford to lose the treasures of Ndcki, says Michael Fay. For once lost, they can never be regained. It's hard work—one man trying to save the rain forest. How long will you keep going?

Michael Fay: Well, as ... as long as it takes. If we lost this place, if all of those animals get poached out and logging occurs, no one will ever have seen it. No one will know what it was.

ANSWER KEY

- A. The following should be crossed out: a, b, e, i, g
- B. 1. about 200 feet 2. about \$10,000 3. no one knows for sure, could be 1,000 years 4. about twenty minutes.
- C 1 mainly logging companies. They do it to export wood overseas. 2. about 300-3. about 85 percent 4. Answers should include variations on the following: In 1989, Congo joined ninetynine other countries to ban the ivory trade. 5. It's being bought by foreign tourists, mainly from Europe.
- D. 1. one place on earth 2. how much money we're going to make 3. an amazing place 4. save it at any cost 5. Six hundred thousand dollars a year 6. crazy 7. insane 8. unbelievable
- E. Individual responses should include a variation on the following: Most of the customers in the ivory markets in Brazzaville are foreign tourists. By purchasing ivory, they are supporting the poaching of Ndoki's elephants.

Summit ActiveTeach DVD-ROM

For Windows:

 Insert the Summit ActiveTeach disc into the DVD-ROM drive of your computer. On most computers, the ActiveTeach menu will open automatically. On most computers, the DVD video program will also open automatically (using your default DVD software player). Close the application you do not want to use.

If ActiveTeach does not begin automatically:

- Open "My Computer."
- Right-click on the Summit 2 ActiveTeach icon. Click on Open.
- Double-click on the Summit_2_ActiveTeach exe file to start the application. Do not remove the DVD-ROM from the DVD-ROM drive while using ActiveTeach.
- . On the opening screen, click on the book image to start ActiveTeach.
- To watch the DVD video program, open the default DVD Player software installed on your computer.

For MAC:

- Insert the Summit ActiveTeach disc into the DVD-ROM drive of your computer.
- Double-click on the Summit_2_ActiveTeach icon on your desktop.
- Double click on the Summit_2_ActiveTeach launch file. Do not remove the DVD-ROM from the DVD-ROM drive while using ActiveTeach.
- · On the opening screen, click on the book image to start ActiveTeach.
- To watch the DVD video program, open the default DVD Player software installed on your computer.

Note: The original Summit ActiveTeach disc must be in the DVD-ROM drive when you use this application. This application cannot be copied or used without the original DVD-ROM.

ON A DVD PLAYER

You can also watch the video program using a DVD player connected to a TV.

ActiveTeach System Requirements				
	For PC-Competible Computers	For MacIntosh Computers		
Operating System	Microsoft Windows® XP, Vista, Windows 7	Mac OSX v. 10.4.x		
Processor	Intel Pentium® IV 1000MHz or faster processor (or equivalent)	PowerPC & Intel processor 500MHz or faster processor (or equivalent)		
RAM	512 MB RAM minimum or higher	512 MB RAM minimum or higher		
Internet Browser	Microsoft Internet Explorer® 7.x or Mazilla Firefox ^{7#} 4.x, or higher	Safari® 3.x, Mozilla Firefox™ 4.x, or higher		
Plug-ins	Adobe PDF 8	Adobe PDF 8		
Hardware	Computer DVD-BDM drive, Sound card and speakers or headphones. External DVD Player can also be used to watch available video.	Computer DVD-ROM drive, Sound card and speakers or headphones. External DVD Player can also be used to watch available video.		
Monitor Resolution	1024x768	1024x768		

Disgle Dire Liness Agreement

C. SAAT OF (COMPLEXE) Let COMPLETE THE EXCLUSE CONTRACT PROPERTY ("Linkings") and instantial and both for the Phone II Example, An ("Net" in the "Linkings") are in transmitted provided by the change has define a part of the Complete Phone Phon

Legislance of the second se

2. Tables all pp. The second is off-size providence of The Second of Second statement of the Second

Control of the control of the control of the provided of the provided of the control of the c

TECHNICAL SUPPORT

For Technical Product Support, please visit our support website at www.PearsonELTSupport.nom. You can search our Knowledgebase for troquently asked quastions, instantly Chat with an available support representative, or Submit a Ticket/Request for assistance.

In a contrast specific to make them. These area were and the Derivative is any protocolor owner theory which a second provide a second specific to the provide the second specific to the second specific t

A participation of Additional and participation and Avery Target, The Target Additional Target Addition, edited a conversion of the participation of the additional additiona

E. Secondari, Tella agreement with the extension of its suprements with the same of the stated Tables of Asserts and the New of the Person of the Second Tables and Tables an

languagedownload.ir

à

	y,
ç	6
	y.
	9
	ł,
ł	

SUMMIT 2

Summit is a two-level high-intermediate/advanced course that provides the post-intermediate learner with an integrated set of skills for global communication.

Essential model conversations and extensive opportunities for role play discussion, debate, class presentations, and collaborative projects build learners. *fluency*

Intensive coverage of grammar pronunciation: word skills: and writing conventions build learners' *accuracy*

Development of critical thinking skills and reading and listening strategies prepares learners for successful **comprehension** of authentic materials

Goals and achievement-based lessons confirm progress and ensure learners motivation.

Teacher's Edition and Lesson Planner

- > Detailed timed lessoniplans
- Methods Handbook of communicative language tracking

ActiveTeach

- A digital Students Book with built-in interactive whiteboard tools for dynamic classicom presentations
- Summit TV video program.
- Extra practice multickills;
- A complete menu di prettable resultati

Also available

MyEnglishEab for Summit

an online learning tool for personalized practice indiagsessment, with automatic gradelicity and formula TV



	(GERS	R
* *		3
λa		
M 1	inherry	Ŕ
112		
-	Summe2	

Be a part of it: Join the Summit Teacher Community, www.pearsonELT.com/summit2e

